

NAAC ACCREDITED
Approved by AICTE &
Affiliated to MAKAUT &
WBSCTE

College Code: 241

a 033-2437-9913 **b** Fax: 033-2437-9913

info@svist.org

www.svist.org

SUPPORTING DOCUMENTS

Criterion 1 – Curricular Aspects

Key Indicator – 1.4 Feedback System

Metric No. 1.4.1: Institution obtains feedback on the academic performance and ambience of the institution from various stakeholders, such as Students, Teachers, Employers, Alumni etc. and action taken report on the feedback is made available on the institutional website



NAAC ACCREDITED Approved by AICTE & Affiliated to MAKAUT & WBSCTE College Code: 241

2 033-2437-9913 ₱ Fax: 033-2437-9913

info@svist.org www.svist.org

FEEDBACK ANALYSIS AND ACTION TAKEN REPORT FOR THE ACADEMIC **YEAR 2022 – 23**

Alumni feedback analysis: 2022-2023

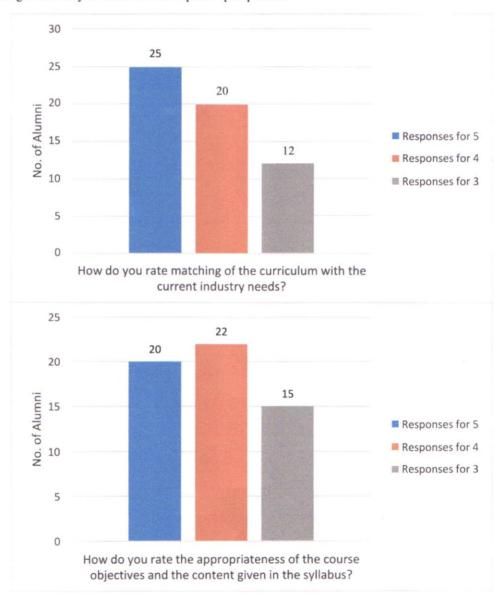
Academic Performance Feedback

Introduction

The IQAC team of the institution has collected feedback from the alumni as part of quality monitoring and quality assurance practices implemented in the institution. Feedback is usually collected during the Alumni meet held every year. The feedback link is also available in the website and alumni are encouraged to fill in the feedback form.

The data so collected by using an online software is also analyzed by the software and the result is reviewed by the IQAC team. Recommendations are prepared and forwarded to the management. Actiontaken report is also prepared for follow up actions.

The following is the analysis of number of responses per question.



Average score

The IQAC team has also analyzed the overall responses and the average score per question. In order to achieve this, responses for each question were collected in a scale of 1-5, with 5 being the most favourable and 1 being least favourable. The average score was calculated over total responses collected over time forall the programs and it was analyzed by using the software.

Recommendations are prepared and forwarded to the management. Action taken report is also prepareddepartment wise for follow up actions.

The following is the analysis of average score per question.

How do you rate matching of the curriculum with the current industry needs? Average Score 4.228 How do you rate the appropriateness of the course objectives and the content given in the syllabus? *Average Score* 4.088

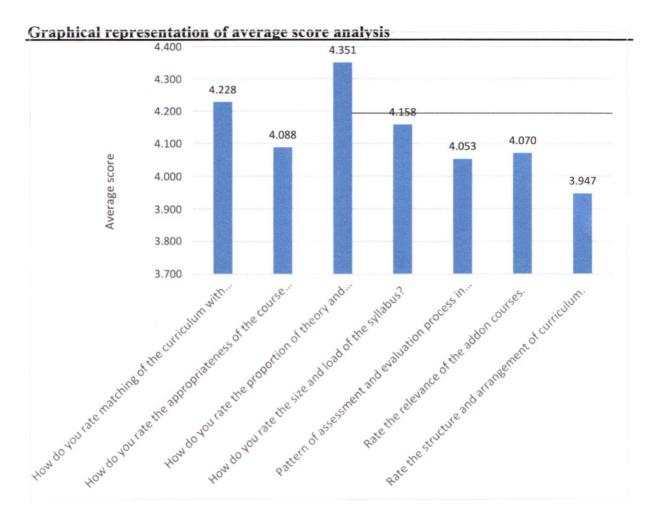
How do you rate the proportion of theory and laboratory courses in the syllabus? Average Score 4.351

How do you rate the size and load of the syllabus? *Average Score 4.158*

Pattern of assessment and evaluation process in transparent. Average Score 4.053

Rate the relevance of the addon courses. *Average Score* 4.070

Rate the structure and arrangement of curriculum. Average Score 3.947



Conclusion

Feedback analysis and action taken report is a regular quality monitoring and quality assurance activity of the IQAC team of the institution. Feedback is collected during alumni meet and reports are analyzed. Therecommendations are also reviewed and appropriate actions are taken. The actions taken are noted in the IQAC Annual Quality Assurance Report and submitted in the yearly reports.

In case there is any recommendation that requires detailed planning and effort to implement, the same is noted in the Plan of Action of IQAC for the subsequent year in the AQAR. The activities are monitored and outcome is mentioned in the Actions Taken in the next year AQAR.

Alumni feedback analysis: 2022-2023

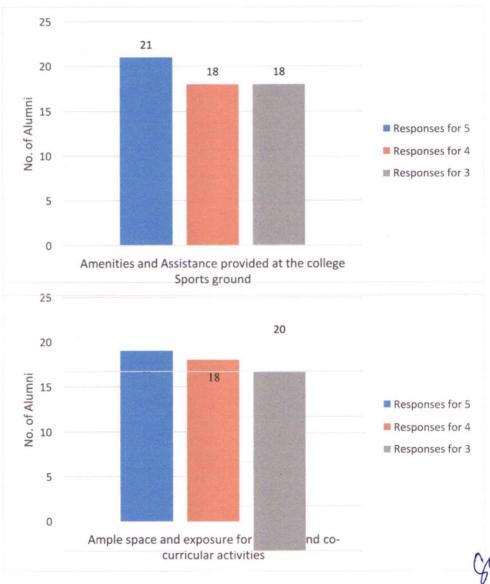
Institution Ambience Feedback

Introduction

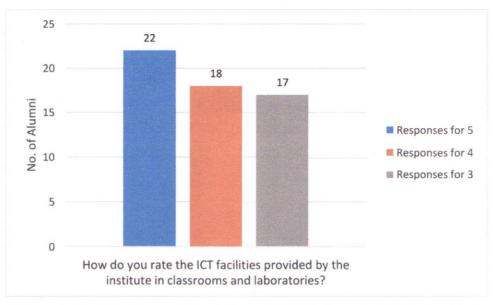
The IQAC team of the institution has collected feedback from the alumni as part of quality monitoring and quality assurance practices implemented in the institution. Feedback is usually collected during the Alumni meet held every year. The feedback link is also available in the website and alumni are encouraged to fill in the feedback form.

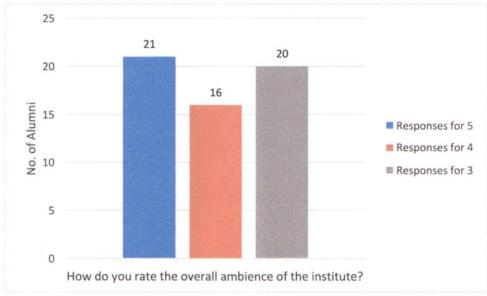
The data so collected by using an online software is also analyzed by the software and the result is reviewed by the IQAC team. Recommendations are prepared and forwarded to the management. Actiontaken report is also prepared for follow up actions.

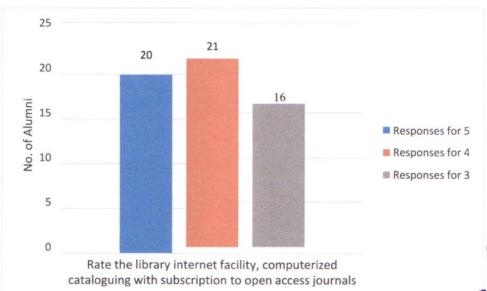
The following is the analysis of number of responses per question.



Principal Institute of Principal Institute of

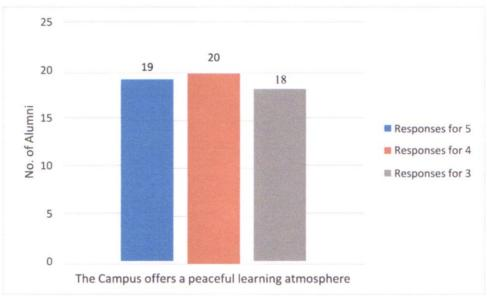






STATE OF ENDER HANDING ON A TAIL OF END ON THE PROPERTY OF THE





Swami Science on Gobindapur Kolkata 145

P.S.: Sonarpur, Kolkata 145

P.S.: Sonarpur, Kolkata 145

Average score

The IQAC team has also analyzed the overall responses and the average score per question. In order to achieve this, responses for each question were collected in a scale of 1-5, with 5 being the most favourable and 1 being least favourable. The average score was calculated over total responses collected over time forall the programs and it was analyzed by using the software.

Recommendations are prepared and forwarded to the management. Action taken report is also prepareddepartment wise for follow up actions.

The following is the analysis of average score per question.

Amenities and Assistance provided at the college Sports ground *Average Score 4.053*

Ample space and exposure for cultural and co-curricular activities *Average Score 3.982* How do you rate the ICT facilities provided by the institute in classrooms and laboratories? Average Score 4.088

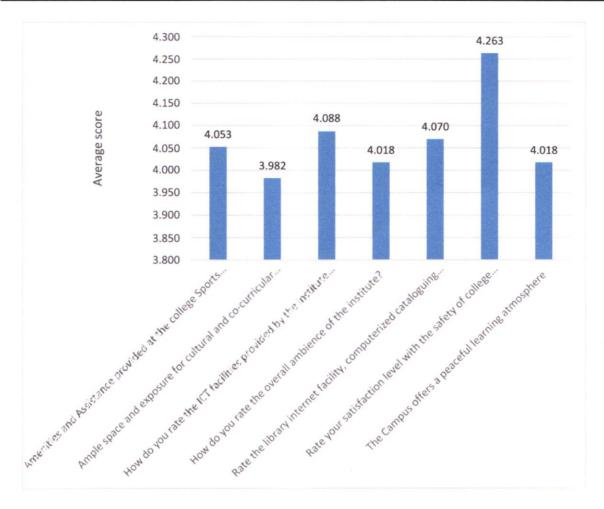
How do you rate the overall ambience of the institute? *Average Score 4.018*

Rate the library internet facility, computerized cataloguing with subscription to open access journals Average Score 4.070 Rate your satisfaction level with the safety of college premises (security personnel, CCTV facility, fire extinguisher etc) Average Score 4.263

The Campus offers a peaceful learning atmosphere *Average*Score 4.018

Swami Vivekananda Institute of
Swami Vivekananda Technology
Science & Technology
Dayshin Gobindapur
Dayshin P.S. Sonarpur, Kolkata 145

Graphical representation of average score analysis



Conclusion

Feedback analysis and action taken report is a regular quality monitoring and quality assurance activity of the IQAC team of the institution. Feedback is collected during alumni meet and reports are analyzed. Therecommendations are also reviewed and appropriate actions are taken. The actions taken are noted in the IQAC Annual Quality Assurance Report and submitted in the yearly reports.

In case there is any recommendation that requires detailed planning and effort to implement, the same is noted in the Plan of Action of IQAC for the subsequent year in the AQAR. The activities are monitored and outcome is mentioned in the Actions Taken in the next year AQAR.

Swami Vivekananda Institute of
Science & Technology
Dakshin Gobindapur, Kolkata. 145
P.S.: Sonarpur, Kolkata. 145

Curriculum feedback analysis of Students: 2022-2023

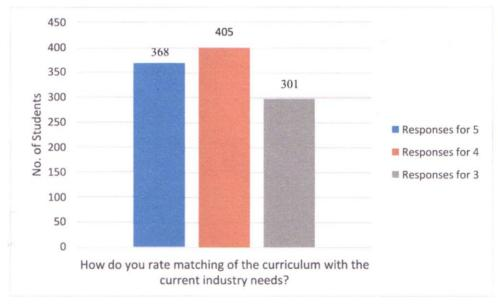
Academic Performance Feedback

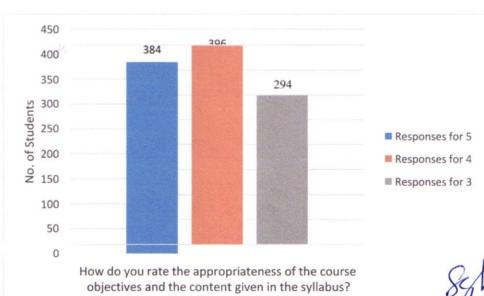
Introduction

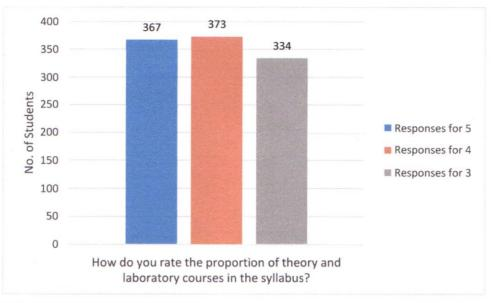
The IQAC team of the institution has collected feedback on curriculum from students as part of quality monitoring and quality assurance practices implemented in the institution. Feedback is usually collectedduring the academic session. The feedback link is also available in the website and all students are encouraged to fill in the feedback form.

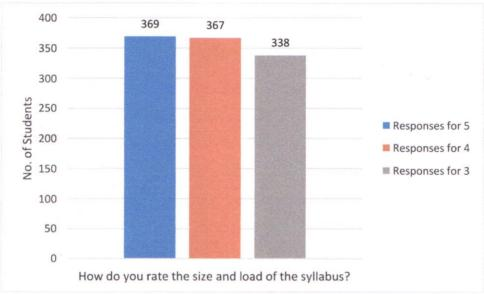
The data so collected by using an online software is also analyzed by the software and the result is reviewed by the IQAC team. Recommendations are prepared and forwarded to the management. Actiontaken report is also prepared department wise for follow up actions.

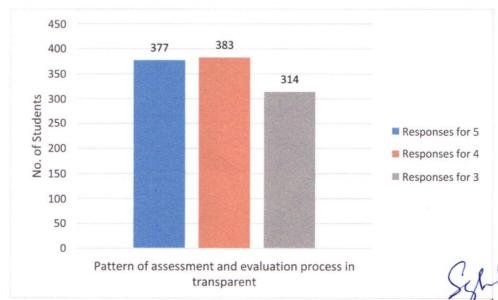
The analysis report is forwarded to the management which is in turn forwarded to relevant stakeholders. The following is the analysis of number of responses per question.

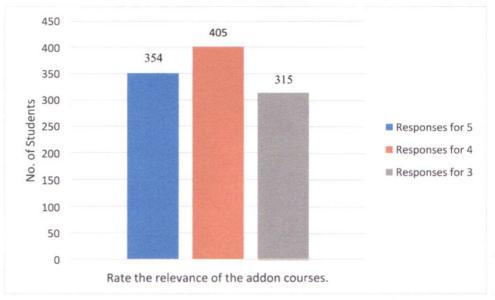


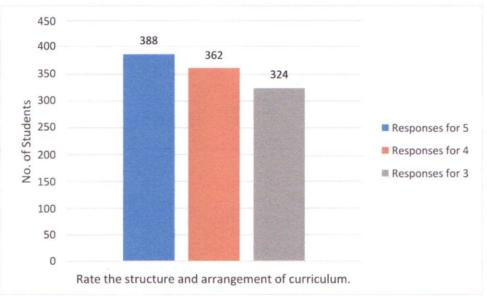












Average score

The IQAC team has also analyzed the overall responses and the average score per question. In order to achieve this, responses for each question were collected in a scale of 1-5, with 5 being the most favourable and 1 being least favourable. The average score was calculated over total responses collected over time forall the programs and it was analyzed by using the software.

Recommendations are prepared and forwarded to the management. Action taken report is also prepareddepartment wise for follow up actions.

The following is the analysis of average score per question.

How do you rate matching of the curriculum with the current industry needs? Average Score 4.062 How do you rate the appropriateness of the course objectives and the content given in the syllabus? *Average*Score 4.084

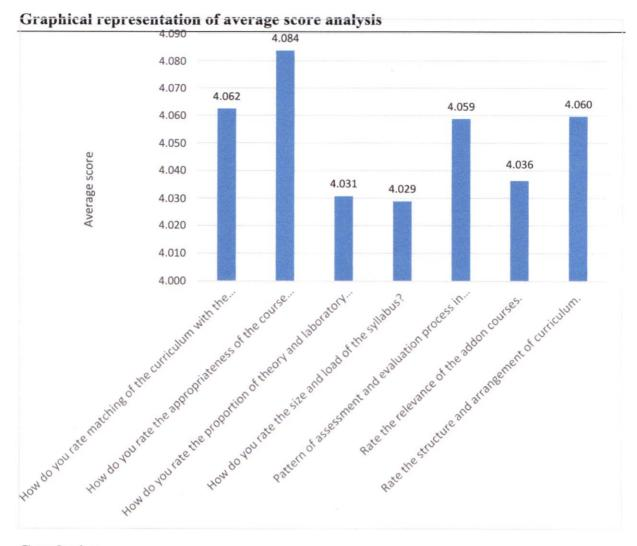
How do you rate the proportion of theory and laboratory courses in the syllabus? *Average Score 4.031*

How do you rate the size and load of the syllabus? *Average Score* 4.029

Pattern of assessment and evaluation process in transparent. Average Score 4.059

Rate the relevance of the addon courses. *Average*Score 4.036

Rate the structure and arrangement of curriculum. *Average Score 4.060*



Conclusion

Feedback analysis and action taken report is a regular quality monitoring and quality assurance activity of the IQAC team of the institution. Feedback is collected during the academic session and reports are analyzed. The recommendations are also reviewed and appropriate actions are taken. The actions takenare noted in the IQAC Annual Quality Assurance Report and submitted in the yearly reports.

In case there is any recommendation that requires detailed planning and effort to implement, the same is noted in the Plan of Action of IQAC for the subsequent year in the AQAR. The activities are monitored and outcome is mentioned in the Actions Taken in the next year AQAR.

Curriculum feedback analysis of Students: 2022-2023

Institution Ambience Feedback

Introduction

The IQAC team of the institution has collected feedback on curriculum from students as part of quality monitoring and quality assurance practices implemented in the institution. Feedback is collected during the academic session. The feedback link is also available in the website and all students are encouraged to fill in the feedback form.

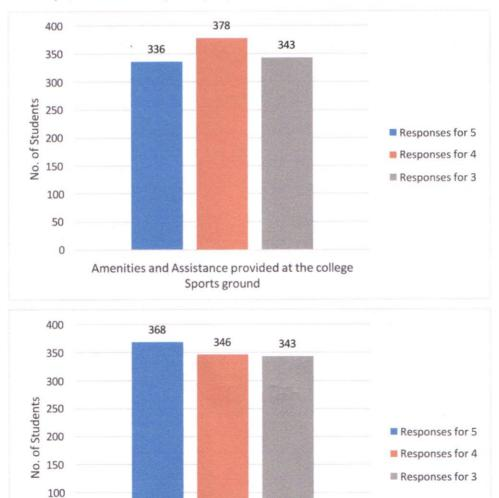
The data so collected by using an online software is also analyzed by the software and the result is reviewed by the IQAC team. Recommendations are prepared and forwarded to the management. Action taken report is also prepared department wise for follow up actions.

The analysis report is forwarded to the management which is in turn forwarded to relevant stakeholders. The

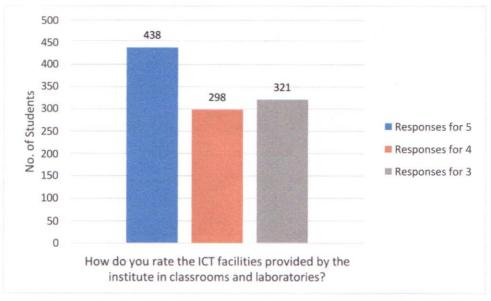
following is the analysis of number of responses per question.

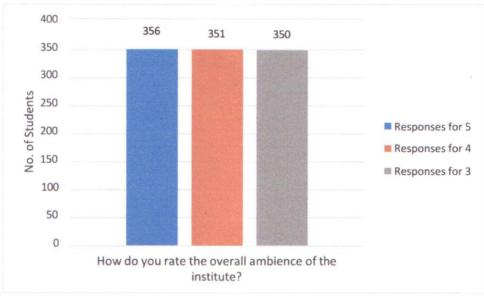
50

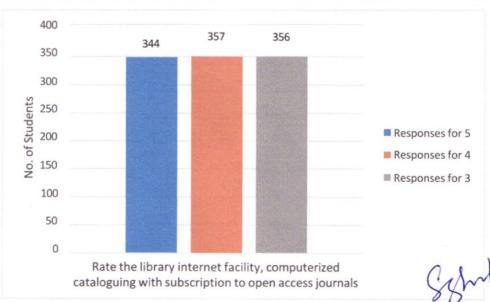
0



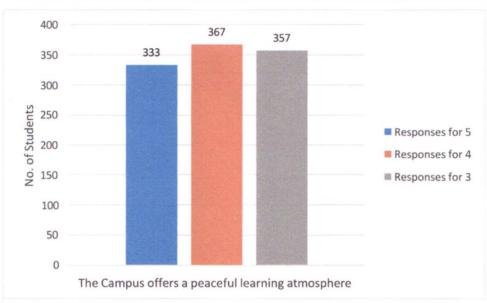
Ample space and exposure for cultural and cocurricular activities











Average score

The IQAC team has also analyzed the overall responses and the average score per question. In order to achieve this, responses for each question were collected in a scale of 1-5, with 5 being the most favourable and 1 being least favourable. The average score was calculated over total responses collected over time for all the programs and it was analyzed by using the software.

Recommendations are prepared and forwarded to the management. Action taken report is also prepared department wise for follow up actions.

The following is the analysis of average score per question.

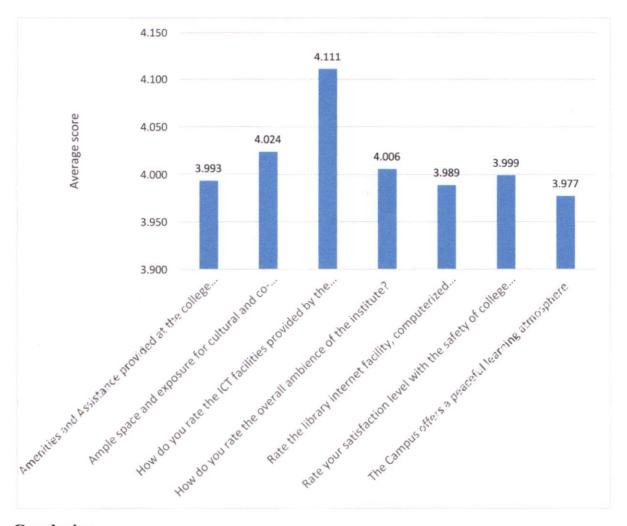
Amenities and Assistance provided at the college Sports ground *Average Score 3.993*

Ample space and exposure for cultural and co-curricular activities *Average Score 4.024* How do you rate the ICT facilities provided by the institute in classrooms and laboratories? Average Score 4.111

How do you rate the overall ambience of the institute? Average Score 4.006 Rate the library internet facility, computerized cataloguing with subscription to open access journals *Average Score 3.989* Rate your satisfaction level with the safety of college premises (security personnel, CCTV facility, fire extinguisher etc) Average Score 3.999

The Campus offers a peaceful learning atmosphere Average Score 3.997

Graphical representation of average score analysis



Conclusion

Feedback analysis and action taken report is a regular quality monitoring and quality assurance activity of the IQAC team of the institution. Feedback is collected during the academic session and reports are analyzed. The recommendations are also reviewed and appropriate actions are taken. The actions taken are noted in the IQAC Annual Quality Assurance Report and submitted in the yearly reports.

In case there is any recommendation that requires detailed planning and effort to implement, the same is noted in the Plan of Action of IQAC for the subsequent year in the AQAR. The activities are monitored and outcome is mentioned in the Actions Taken in the next year AQAR.

Faculty feedback analysis: 2022-23

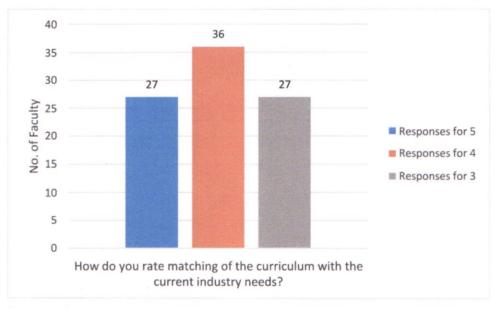
Academic Performance Feedback

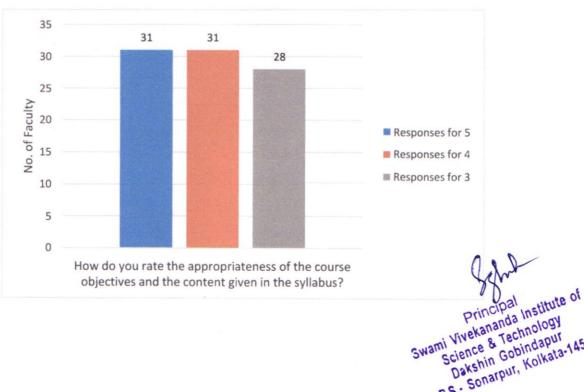
Introduction

The IQAC team of the institution has collected feedback from the employers as part of quality monitoring and quality assurance practices implemented in the institution. Feedback is collected during the academic session. The feedback link is also available in the website and faculties are encouraged to fill in the feedback form.

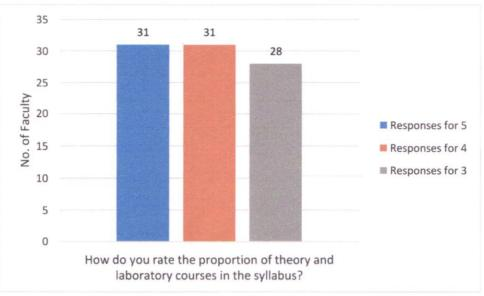
The data so collected by using an online software is also analyzed by the software and the result is reviewed by the IQAC team. Recommendations are prepared and forwarded to the management. Actiontaken report is also prepared department wise for follow up actions.

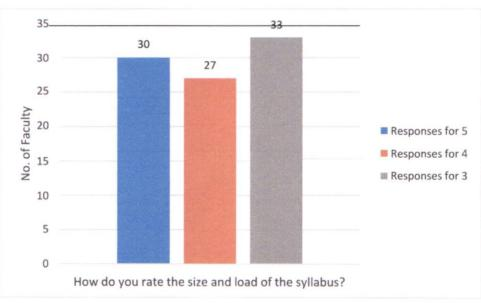
The following is the analysis of number of responses per question.

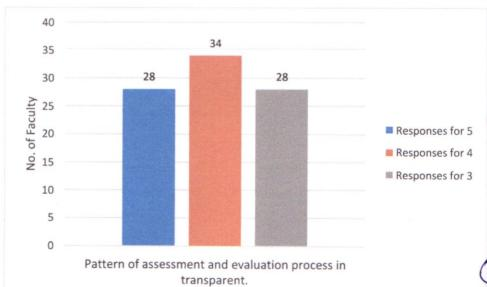


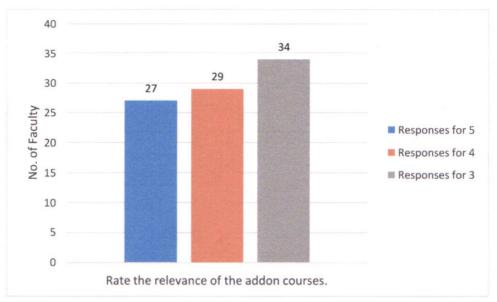


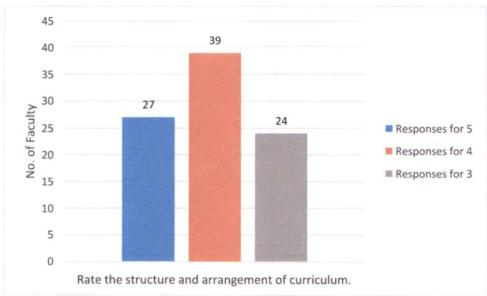
P.S. Sonarpur, Kolkata-145











Principal Institute of

Principal Institute of

Swami Vivekananda Inschology

Science & Technology

Science & Technology

Dakshin Gobindapur

P.S.: Sonarpur, Kolkata-145

Average score

The IQAC team has also analyzed the overall responses and the average score per question. In order to achieve this, responses for each question were collected in a scale of 1-5, with 5 being the most favourable and 1 being least favourable. The average score was calculated over total responses collected over time forall the programs and it was analyzed by using the software.

Recommendations are prepared and forwarded to the management. Action taken report is also prepareddepartment wise for follow up actions.

The following is the analysis of average score per question.

How do you rate matching of the curriculum with the current industry needs? Average Score 4 How do you rate the appropriateness of the course objectives and the content given in the syllabus? Average Score 4.033

How do you rate the proportion of theory and laboratory courses in the syllabus? *Average Score 4.033*

How do you rate the size and load of the syllabus? *Average Score 3.967*

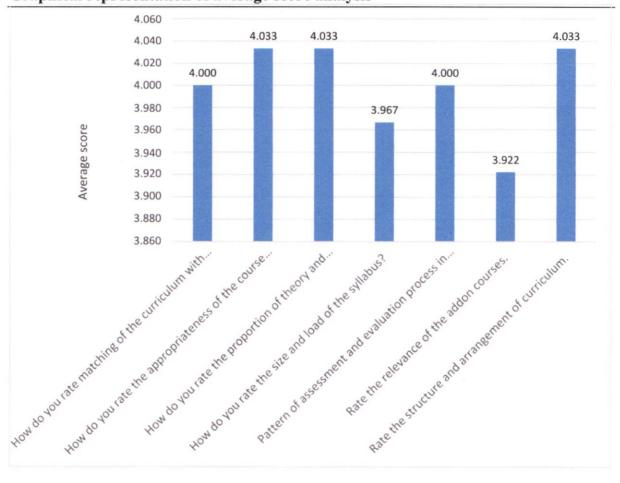
Pattern of assessment and evaluation process in transparent. Average Score 4 Rate the relevance of the addon courses. *Average*Score 3.922

Rate the structure and arrangement of curriculum.

Average Score 4.033

Swam Vivekara Rechnology Swam Science & Technology Rolling To Sonarpur, Kolkata 145

Graphical representation of average score analysis



Conclusion

Feedback analysis and action taken report is a regular quality monitoring and quality assurance activity of the IQAC team of the institution. Feedback is collected during the academic session and reports are analyzed. The recommendations are also reviewed and appropriate actions are taken. The actions taken are noted in the IQAC Annual Quality Assurance Report and submitted in the yearly reports.

In case there is any recommendation that requires detailed planning and effort to implement, the same is noted in the Plan of Action of IQAC for the subsequent year in the AQAR. The activities are monitored and outcome is mentioned in the Actions Taken in the next year AQAR.

Principal Institute of Swami Vivekananda Institute of Science & Technology Science & Gobindapur Science & Gobindapur Kolkata-145

Faculty feedback analysis: 2022-2023

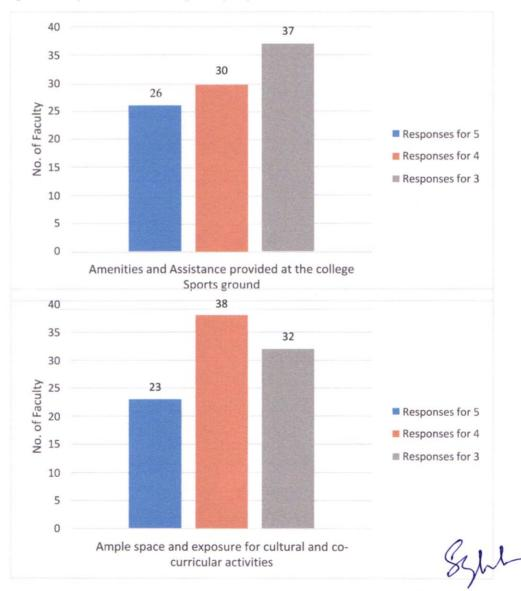
Institution Ambience Feedback

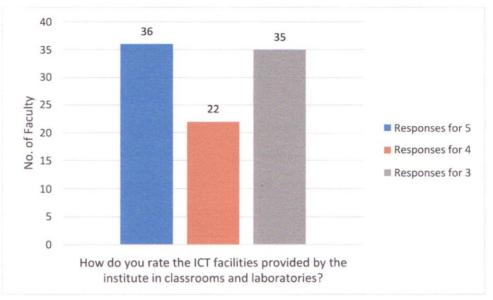
Introduction

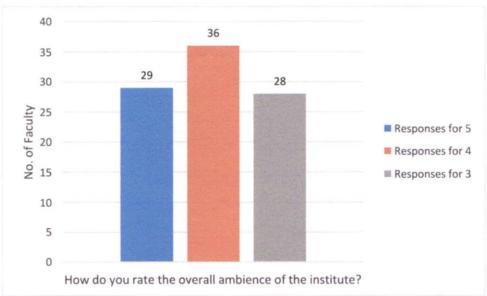
The IQAC team of the institution has collected feedback from the employers as part of quality monitoring and quality assurance practices implemented in the institution. Feedback is collected during the academic session. The feedback link is also available in the website and faculties are encouraged to fill in the feedback form.

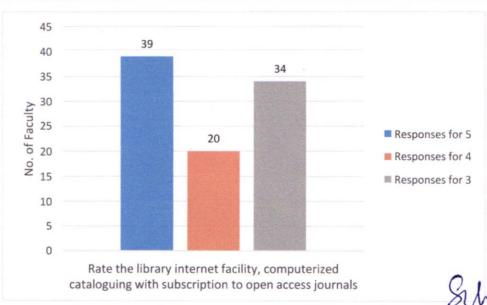
The data so collected by using an online software is also analyzed by the software and the result is reviewed by the IQAC team. Recommendations are prepared and forwarded to the management. Actiontaken report is also prepared department wise for follow up actions.

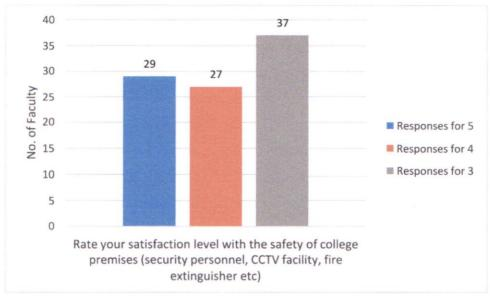
The following is the analysis of number of responses per question.

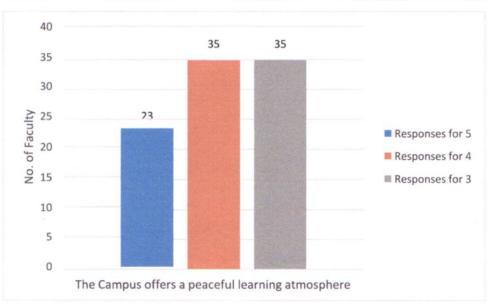












Average score

The IQAC team has also analyzed the overall responses and the average score per question. In order to achieve this, responses for each question were collected in a scale of 1-5, with 5 being the most favourable and 1 being least favourable. The average score was calculated over total responses collected over time forall the programs and it was analyzed by using the software.

Recommendations are prepared and forwarded to the management. Action taken report is also prepareddepartment wise for follow up actions.

The following is the analysis of average score per question.

Amenities and Assistance provided at the college Sports ground *Average Score 3.882*

Ample space and exposure for cultural and co-curricular activities *Average Score 3.903* How do you rate the ICT facilities provided by the institute in classrooms and laboratories? *Average Score 4.011*

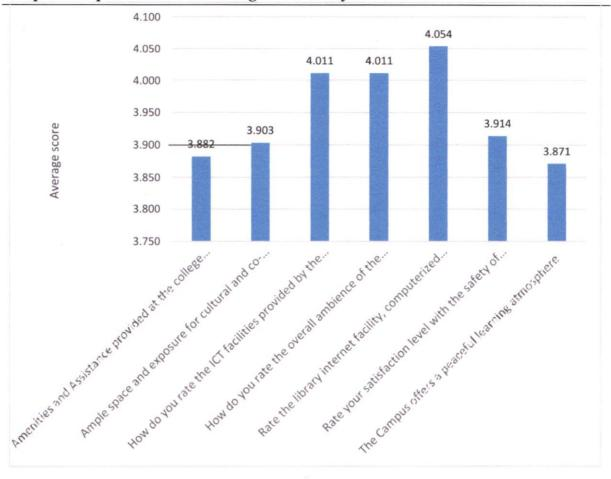
How do you rate the overall ambience of the institute?

Average Score 4.011

Rate the library internet facility, computerized cataloguing with subscription to open access journals Average Score 4.054 Rate your satisfaction level with the safety of college premises (security personnel, CCTV facility, fire extinguisher etc) Average Score 3.914

The Campus offers a peaceful learning atmosphere *Average*Score 3.871

Graphical representation of average score analysis



Conclusion

Feedback analysis and action taken report is a regular quality monitoring and quality assurance activity of the IQAC team of the institution. Feedback is collected during the academic session and reports are analyzed. The recommendations are also reviewed and appropriate actions are taken. The actions taken are noted in the IQAC Annual Quality Assurance Report and submitted in the yearly reports.

In case there is any recommendation that requires detailed planning and effort to implement, the same is noted in the Plan of Action of IQAC for the subsequent year in the AQAR. The activities are monitored and outcome is mentioned in the Actions Taken in the next year AQAR.

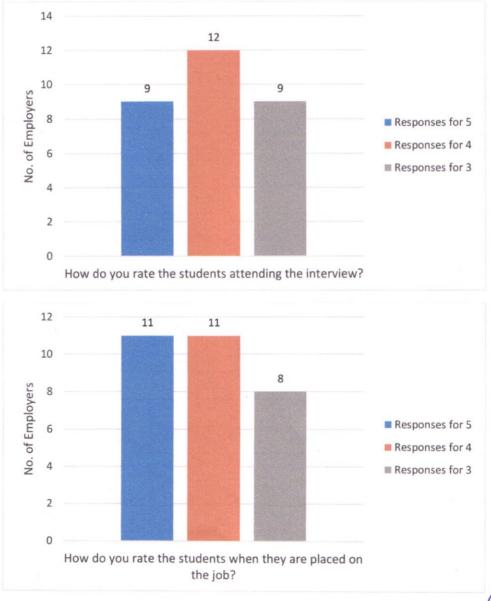
Employer feedback analysis: 2022-2023

Introduction

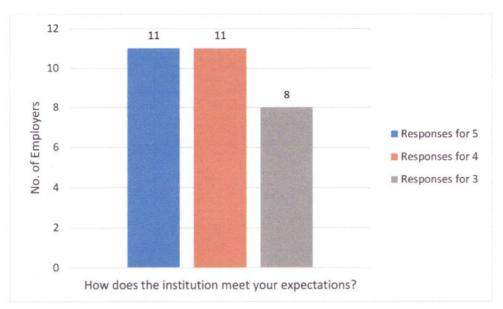
The IQAC team of the institution has collected feedback on academic performance and institutional ambience from employers as part of quality monitoring and quality assurance practices implemented in the institution. Feedback is collected during the academic sessions. The feedback link is also available on the website and all employers are encouraged to fill in the feedback form.

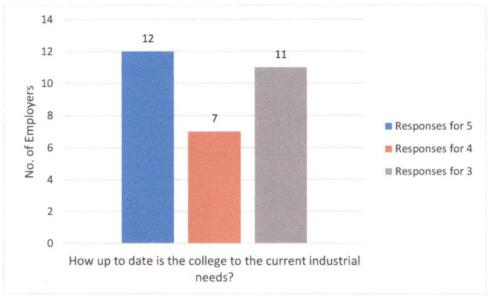
The data collected by using an online software is also analyzed by the software and the result is reviewed by the IQAC team. Recommendations are prepared and forwarded to the management. Action taken report is also prepared department wise for follow up actions.

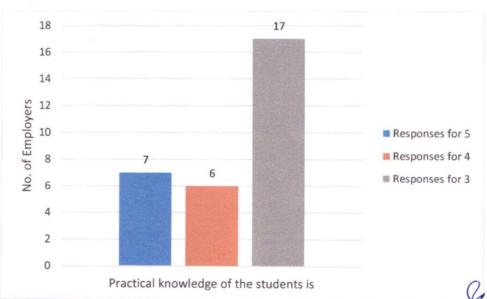
The following is the analysis of number of responses per question.



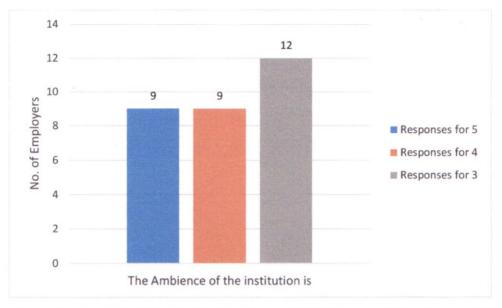
Principal Institute of Swami Vivekananda Institute of Science & Technology Science & Gobindapur Dakshin Gobindapur P.S. Sonarpur, Kolkata

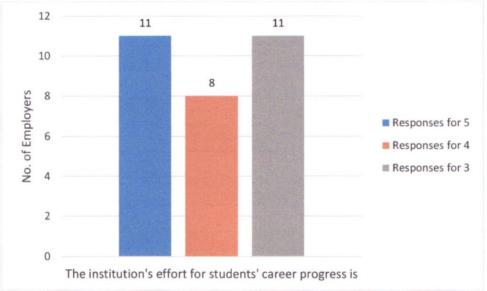


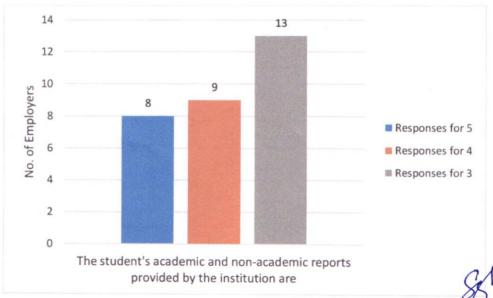




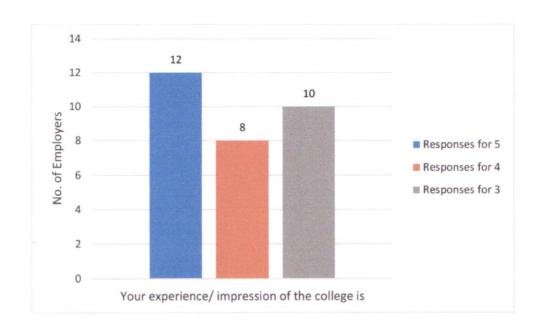
Principal Institute of Swami Vivekananda Institute of Science & Technology Dakshin Gobindapur Dakshin Gobindapur, Kolkata-145







Principal Institute of Swami Vivekananda Institute of Science & Technology Science & Gobindapur Dakshin Gobindapur, Kolkata-145



Swamiscience & Godindo Wataras P.S.: Sonardur, Kokataras P.S.: Sonardu

Average score

The IQAC team has also analyzed the overall responses and the average score per question. In order to achieve this, responses for each question was collected in a scale of 1-5, with 5 being the most favorable and 1 being least favorable. The average score was calculated over total responses collected over time for all the programs and it was analyzed by using the software.

Recommendations are prepared and forwarded to the management. Action taken report is also prepared department wise for follow up actions.

The following is the analysis of average score per question.

How do you rate the students attending the interview?

Average Score 4.00

How do you rate the students when they are placed on the job? Average Score 4.10

How does the institution meet your expectations? Average Score 4.10

How up to date is the college to the current industrial needs? Average Score 4.03

Practical knowledge of the students is *Average Score 3.67*

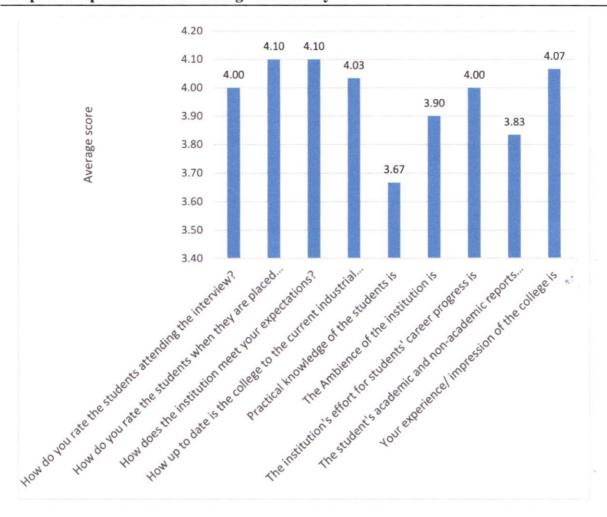
The Ambience of the institution is Average Score 3.90

The institution's effort for students' career progress is Average Score 4.00 The student's academic and non-academic reports provided by the institution are Average Score 3.83

Your experience/ impression of the college is Average
Score 4.07

Principal
Swami Vivekananda Institute of
Science & Technology
Science & Technology
Dakshin Gobindapur
Dakshin Kolkata-145
P.S.- Sonarpur, Kolkata-145

Graphical representation of average score analysis



Conclusion

Feedback analysis and action taken report is a regular quality monitoring and quality assurance activity of the IQAC team of the institution. Feedback is collected during the academic sessions and reports are analyzed. The recommendations are also reviewed and appropriate actions are taken.

In case there is any recommendation that requires detailed planning and effort to implement, the same is noted in the Plan of Action of IQAC for the subsequent year in the AQAR. The activities are monitored and outcome is mentioned in the Actions Taken in the next year AQAR.

Principal
Swami Vivekananda Institute of
Science & Technology
Science & Technology
Dakshin Gobindapur
Dakshin Kolkata-145
P.S.- Sonarpur, Kolkata-

NAAC ACCREDITED
Approved by AICTE &
Affiliated to MAKAUT &
WBSC TE
College Code : 241

20 033-2437-9913
A Fax 033-2437-9913
A info@svist.org
Www.svist.org

Alumni Feedback Analysis and Action Taken Report for the Academic Year: 2022-23

Introduction:

The IQAC of the institution has collected feedback from the alumni as part of quality monitoring and quality assurance practices implemented in the institution. Feedback is usually collected during the Alumni meet held every year. The feedback link is also available on the website and alumni are encouraged to fill in the feedback form.

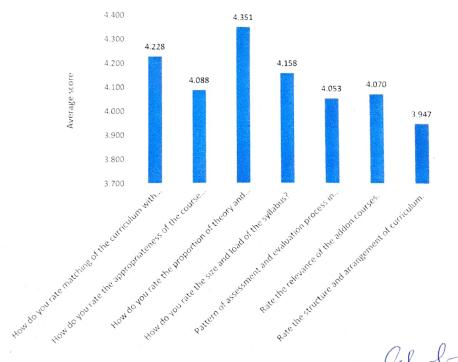
The data so collected by using online software is also analyzed by the software and the result is reviewed by the IQAC. Recommendations are prepared and forwarded to the management. Action taken report is also prepared for follow-up actions.

The following is the analysis of the number of responses per question.

Average Score:

The IQAC of the institution has analyzed the overall responses and the average score per question. To achieve this, responses for each question were collected on a scale of 1-5, with 5 being the excellent and 1 being the poor. The average score was calculated over the total responses collected over time for all the programs and it was analyzed by using the software. Action taken report is prepared in an IQAC meeting for follow-up actions and recommendations are prepared and forwarded to the management.

The following is the graphical representation of the average score analysis per question:



Priricipal
Swami Vivekananda Institute of
Science & Technology
Dakshin Gobindapur
P.S. Sonarpur, Kolkata-145



NAAC ACCREDITED Approved by AICTE & Affiliated to MAKAUT & WBSCTE

n 033-2437-9913

Fax: 033-2437-9913 # info@svist.org

Www.svist.org

Action Taken Report was formulated on Alumni Feedback for the Academic Year 2022-23 in the IQAC meeting, convened by the chairperson Prof (Dr.) Sonali Ghosh (Sarkar) on 16-02-2023 in the Conference room at 04:00 p.m.

The minutes of the IQAC meeting on Action Taken Report Based on Alumni Feedback Report

SI No.	Observations	Action Taken
1	Alumni meets should be conducted regularly.	The college has taken the initiative to conduct regular alumni meets in college.
2	Alumni associations should be registered.	The application for the Alumni Association was submitted.
3	40% of alumni strongly agree that they gained adequate knowledge during their course of study. 35% of alumni agree about the same. About 5% of respondents disagree or strongly disagree. 10% of students are neutral	The committee decided to continue with its efforts towards curriculum enrichment and improvement of teaching pedagogy through augmentation in the use of ICT-enabled tools, conducting seminars, workshops, etc.
4	30% of alumni strongly agree that the knowledge they gained during their study proved relevant to their job/current profession/start-up. 40% of alumni agree about the same. About 10% of respondents disagree or strongly disagree. 20% of students are neutral about the question.	The committee decided to update our faculty members associated with the organization of various ADD ON courses and suitably include courses which can take care of this aspect.
5	60% of alumni strongly agree that the faculty members were cooperative about academic support and overall development. 20% of alumni agree about the same. About 8% of respondents disagree or strongly disagree. 12% of students are neutral about the question.	The cooperation of faculty members towards students and its acknowledgement by the large proportion of students was appreciated by the committee.
6	30% of alumni strongly agree that the administration has been responsive to their queries and concerns. 40% of alumni agree about the same. About 15% of respondents disagree or strongly disagree. 15% of alumni are neutral about the question.	The cooperation of the Administration staff towards students and its acknowledgement by the majority of students was appreciated by the committee. The committee, however, decided to apprise the Administration Department with the feedback given by the students along with the suggestion to take appropriate measures in improving their functioning towards students.
7	50% of alumni would strongly recommend their friends or relatives for enrolment. 20% of alumni agree about the same. About 15% of respondents disagree or strongly disagree. 15% of alumni are neutral about the question.	The opinion of Alumni regarding college was appreciated and the committee decided to initiate further steps towards curriculum enrichment and personality development of students.



NAAC ACCREDITED Approved by AICTE & Affiliated to MAKAUT & WINSCIE

College Code . 241

* 033-2437-9913 & Fax: 033-2437-9913 info@svist.org * www.svist.org

8	Need for improvement in placement services.	Several Job Fairs to be organized by the college on its campus.
9	There is a need to fill the gap between the industry and the curriculum.	Several add-on and certificate courses should be conducted by the Commerce Department
10	To expand the alumni network	A separate Alumni Portal should be displayed on the college website to expand the alumni network
11	The institute should allow alumni to interact with students and provide them with placement opportunities.	The institute should provide an opportunity for alumni to interact with students which results in the placement
12	Regarding Website: They requested an active website with all updates of the department.	IQAC invited applications for a dynamic website. Data collection among faculties and staff also started simultaneously.

IQAC Members Present and Signature:

Name	Signature
Dr. Sonali Ghosh – Principal, Chairperson	School
Dr. Anindya Sundar Das, IQAC Coordinator, ECE Dept.	Asidas
Dr. Nandan Gupta, Managing Trustee	Nandan Guff
Dr. Suman Das, HOD ME Dept.	SPA
Dr. Manasi Mukhopadhyay, HOD Chemistry Dept.	Que
Mr. Pradipta Roy, HOD CSE Dept.	Sans
Mr. Samrat Paul, HOD EEE Dept.	SI
Mr. Sheershendu Bhattacharya, ECE Dept.	(3)
Mr. Debayan Chakraborty, HOD Eng. & HU	Q.C.
Dr. Anindita Mukherjee – HOD, CE	Omu,
Dr. Sourabh Bal – HOD, Physics	Bal.
Dr. Somnath Das, ME Dept.	Bonnellider
Dr. Arpan Dutta – AP, Chemistry	A.th
Dr. Kabita Sarkar – HOD, Math	Bun
Mr. Amitabha Gupta, HOD MBA Dept.	On On
Mr. Tapas Bandhopadhay, G.M. T&P Cell	Topo Bankfultyy
Mr. Somnath Roy, General Manager	Jeoz



SWAMI VIVEKANANDA INSTITUTE OF SCIENCE & TECHNOLOGY

Dakshin Gobindapur, P.S.- Sonarpur Kolkata - 700 145

NAAC ACCREDITED Approved by AICTE & Affiliated to MAKAUT & WBSCTE

College Code . 241

© 033-2437-9913 © Fax: 033-2437-9913 © info@evist.org © www.svist.org

Mr. Tanmoy Roy, Director & Founder, M/S Romas Electro	10
Engineering Pvt. Ltd.	Renj
Mrs. Manasi Saha, Owner & Founder, Macaws InfoTech.	B
Mr. Sumit Kar, Software Engineer at Cisco System India Pvt. Ltd, Alumni	Sur.
Mr. Abhishek Sharma – ECE 4th year student, SVIST	Ashana

Swami Vivekananda Institute Of Science & Technology

Action Taken Report for NAAC Criterion 1: Curricular Aspects 2022-2023

Introduction: The institution conducted a comprehensive self-assessment as part of the NAAC accreditation process. The focus of Criterion 1 was on Curricular Aspects, and the evaluation provided valuable insights for improvement.

Curriculum Review:

A thorough review of existing curricula was conducted, taking into consideration the recommendations from NAAC. Identified areas of improvement in alignment with industry trends and academic advancements.

Stakeholder Involvement:

Engaged with faculty, students, and industry experts to gather diverse perspectives on the curriculum. Conducted workshops and feedback sessions to incorporate valuable inputs.

Interdisciplinary Approach:

Introduced interdisciplinary components in various courses to enhance the holistic development of students.

Established a committee to oversee the implementation of interdisciplinary elements.

Skill Enhancement Programs:

Developed skill enhancement programs to address gaps identified in the curricular aspects. Collaborated with industry partners for real-world skill integration.

Technology Integration:

Implemented technology-driven teaching-learning methodologies to keep the curriculum relevant and up-to-date. Provided faculty training on utilizing modern educational technologies.

Monitoring and Evaluation:

Established a continuous monitoring system to track the effectiveness of the implemented changes. Conducted periodic reviews and sought feedback from stakeholders to ensure ongoing improvement.

Summary of Academic Performance Evaluation Findings:

A. Faculty Feedback: Faculty Feedback indicated areas where the additional support and resources were needed to enhance teaching effectiveness and student engagement.

Action Taken:

1. Based on an overall review of the feedbacks received from various stakeholders, few faculties were identified and were made to attend Faculty Development Programs (FDPs) for skill up gradation.

Principal
Swami Vivekananda Institute of
Science & Technology
Dakshin Gobindapur

P.S.- Sonarpur, Kolkata-145



CERTIFICATE OF PARTICIPATION

THIS CERTIFICATE IS PRESENTED TO:

Dr. Shaikh Montajul Karim

For completing 5 Days Faculty Development Programme (FDP) on Teaching Pedagogy and Research Methodology in Contemporary Times: Effective Process and Tools, organised by Swami Vivekananda Institute of Science & Technology from 24th March, 2023 to 29th March, 2023.

Dr. Sonali Ghosh FDP Coordinator Principal, SVIST evist.org

Date: 31st March, 2023



Swami Vivekananda Institute of Science & Technology

CERTIFICATE

OF PARTICIPATION-

THIS CERTIFICATE IS PRESENTED TO:

Mr. Soumik Biswas

For completing 5 Days Faculty Development Programme (FDP) on Teaching Pedagogy and Research Methodology in Contemporary Times: Effective Process and Tools, organised by Swami Vivekananda Institute of Science & Technology from 24th March, 2023 to 29th March, 2023.

Dr. Sonali Ghosh FDP Coordinator Principal, SVIST

Date: 31st March, 2023

evist.org

B.Assessment Methods: Concerns were raised regarding the variety and effectiveness of assessment methods, with suggestions for more innovative and inclusive approaches.

Remedial Measures adopted by our institute:

- i) Implementing a blend of traditional and modern assessment techniques, such as project-based assessments, peer evaluations, and portfolios, can cater to diverse learning styles and abilities.
- ii) Incorporating technology-enhanced assessments, like interactive quizzes and simulations, not only
 engages students but also provides real-time feedback for continuous improvement.

C. Library: Concerns were raised regarding availability of newly introduced titles with suggestions for immediate books purchase.

Action Taken: Based on an overall review of the feedbacks received from all concerned and to keep abreast with changing syllabi and technologies, library purchases have been done. Few sample bills have been attached herewith.

25 BHAWANI DUTTA LANE, KOLKATA -700073 EMAIL:-trioenterprise@yahoo.co.in PHONE: 9331030780 / 9830221764

GSTIN: 19AABFT8794R1ZX

		C	HA	LLA	.10					
		a popular contrato de como por la percenta de como de contrato de como	CI	V.No.		148 23	24		Date :	103.2023
	nda insti Of Squende	And Technology	Or	der N	0				Date:	
Color Tollor Track			G	R No					Date :	
- K - S. MARCO										
					h Mode ough					
NO AUTHOR	W1 W1 P	01	ere en la lace de	QTY	CUR	PRICE	CDATE	GROSŞ AM	DISS	NET AMOUN
10.40	TITLE	P()B	UIT	CUK	PRILE	CRATE	GRUSS AM	UIS N	HE! MINOON
· hitterie	Functional English	CE	NG.	50	Rs	550.00	1.00	27.500.00	27 00	20 075 00
					1					
			1							
					1					
		Ì								
					1					
		Total =		50	h					20,075.00
Rs Caenty Incasar	nd Seventy Five Only				-		F	xtra Discour	nt l	0 00
								ostage / Fre		0.00
	E. Alexand Paters 1	Pe - 1 00					The second displacement of	IET TOTAL	.g.n	20,075 00
F 10 E	Exchange Rates:	13 - 1.00						LITOTAL		20,013.00
Terms And Conditi	ions: ed i de this bill are no	at reminder stock								
	rices charged are correct		phist	219				For	IRIO E	NTERPRISE
									1	
STORYS OF									T	
2008 J. V. 1254							-	DIO ENT	ERP	RISE
							,	RIO ENT	Dutta	Lane
Prepare	d By	Checked E	Вν					Kolkala	-70007	3
	E 2275		,							Agr

Tel.: 93310307 Page 1 of 1

25 BHAWANI DUTTA LANE, KOLKATA -700073

EMAIL:-trioenterprise@yahoo.co.in PHONE: 9331030780 / 9830221764

	GST	TIN: 1	9AABFT	3794R1	IZX	angelon er o el la d			
	· E	BILL	OF SU	PPLY					
To		-	INV.No.		:118/2	3.14	- Committee Comm	Date:	2 65/202.1
Swami Vevekana	anda Inst. Of Science And Techni	elogy	Order N	0	: 0129			Date: 0	12/05/2023
ekstirn Gobindapi	ür		GRNo		:			Date:	
5 Sonarpur			Dispato	h Modi	e !				
Hast Bengal 7001	45		Doc. the		:				
No AUTHOR	TITLE	PU		CUR	PRICE	CRA	GROSS AM	DIS%	NET AMOU
- UNZ	An Introduction To Formal	31	B 20	Rs	695 00	1	13,900.00	30.00	9 730 (
XANETKAR	Language Nd Automata 6Ed Let Us C++	BF	рВ 13	Rs	390.00		5,070.00	30.00	3,549 (
1. (2043.	7-70456)								
2/12/16/19	4-70436)								
1									
			,						
		, 1							
		0	()						
		WO	Sup						
			& no	6					
			8						
		1	1.5.	13					
-			1						
			33			-			13 279
Theteen Thomas	Total and Two Hundred Seventy Nine	- Only),)	-		-	xtra Discou	o.l	0
e e e e e e e e e e e e e e e e e e e	THE CHARLES OF ACTUAL VALUE	- Miny							
	or to come the contract of the graph to contract the first of the contract to contract the contr					magazi come	ostage / Fre	gnt	Ü
71 1 15 m	m . m . D . 4.00						CONTRACTOR		4 74 15 517

Terms And Conditions:

"Confided that broks supplied vide this bill are not remainder stock

Truther certified that prices charged are correct & those fixed by the publishers

Exchange Rates: Rs - 1.00

DIR PANIS - AABI 18194R

[031]N[194ABFT8794R1ZX

For TRIOTENTERPRISE

CET TOTAL

Lano Principal Swami Vivekananda Institute of Science & Technology Dakshin Gobindapur

P.S.- Sonarpur, Kolkata-145

25 BHAWANI DUTTA LANE, KOLKATA -700073

EMAIL:-trioenterprise@yahoo.co.in PHONE: 9331030780 / 9830221764

GSTIN: 19AABFT8794R1ZX

		В	ILL O	F SUI	PLY					
To	The sale of the sa		1	NV.No.		:118/2	12:			02/05/2023
Syl	ami Vevekanan	logy C	Order No :		; CI29			Date:	02/05/2023	
	- Pri Gob-idapar,	G	RNo					Date:		
	- Sonarpur kata		n	ispatci	Marile					
	su Bengal 700145			oc. thr						
	AUTHOR	TITLE	PUB	QTY	CUR	PRICE	CRAL	GROSS AM	DIS%	NET AMOU
			, 00	4	3011		GIVA:	₹		Ĭ.
	LINZ	An Introduction To Formal	JB	20	Rs	605.00	1 19	13,900.00	30.00	9,730.0
	KANETKAR	Language Nd Automata 6Ed								0.510.00
	DANETRAK	Let Us C++	BPB	13	Rs	390,00	1	5.070.00	30 00	3,549.0
1.	(20437	- 20456) - 20436)								
			Ricci	VEN						
			&	Uno	10					
				8						
			12	5.	13					
		Total	=	33						13,279.00
-	Initeen Thousa	nd Two Hundred Seventy Nine	Only					dra Discou	nt	0.0
								ostage / Fre	ight	0.0
	80 E	Exchange Rates: Rs - 1.00						IET TOTAL		13,279.00

Techted that books supplied vide this bill are not remainder stock.

Hurther certified that prices charged are correct & those fixed by the publishers

DOE PANIS - AABETS794R

CSTIN 19AABE18794R1ZX

CLIDISPUTES SUBJECT TO KOLKATA JURISDICTION.

TRANK - PUNJAB NATIONAL BANK, A/G-0835210031210 BRANCH COLLEGE STREET, IFSC: PUNJ

Prepared By

Checked By

For TRIO ENTERPRISE

25. Zurikala 7,00073 Tol.: 221 93749

Page 1 of 1

25 BHAWANI DUTTA LANE, KOLKATA -700073

EMAIL:-trioenterprise@yahoo.co.in PHONE: 9331030780 / 9830221764

GSTIN: 19AABFTR794R17Y

	mail a management des Marinement (Algabet et de meta), la	GST	N:1	9AABFT	8794R	1ZX				
			C	HALLA	N	- Serapopolica				
To		en e		CIV.No		1525/2	2-23		Date	1032023
Sv	rami Vevesare	anda inst. Of Science And Technol	logy Order No					Date:		
111	kahin Gebindapi Senarpur							Date:		
	र,तोद			Dispato	h Made	p .				
	et Bengal 7001a	45		Doc. th						
No.	AUTHOR	TITLE	PU	B QTY	CUR	PRICE	CRATE	GROSS AM	DIS%	NET AMOU
	PATRA	Ground improvement	VIK	45 40	Rs	335 00	1.00	10 400 00	30.00	8.300.0
	SAXENA	Techniques								
	2006784	Elements Of Hydrology And Ground Water	PHI	LF 45	Rs	395 00	1.00	17,775.00	25 00	13.3312
	KAPOOR	Professional Ethics And Human	KHA	Nt 60	Rs	220 00	1 00	43.000.00		
		Values			110	220.00		13 200 00	20.00	10.500.0
	KALHYALI	Highway Engineering	KHA	Nt 30	Rs	449.00	1.00	13,470,00	20.00	10,776.0
	GUFTA	Energy Technology	KHA	Nt 30	Rs	550.00	1.00	16,500.00	20.00	13,200 60
	- AIN	Big Dala & Hadoop	KHA	N1 30	Rs	495.00	1.00	14.850.00	20.00	11.880.00
	SASU	Thermal Engineering	DPR	A1 60	Rs	495.00	1.00	29,700.00	18 00	24,354.0
	HERAJA	15 Of Electrical Technology Vol-lii			Rs	575 00	1 00	5 750 00	30 00	4 025 0
	DUTTA	Jelet	SHA		Rs	490 00	1 00	9 800 00	30 00	
	THAREJA	Python Programming	OU		Rs	625 00	1 00	19.750.00	30 00	6,850 00 13,125 00
. 0	relacs Sove	Total = noteen Thousand Four Hundred N	inety	355 One Onl	у			tra Discount		117,491.25 0.00 0.00
F	SOE	Exchange Rates: Rs - 1.00						ET TOTAL	Andrew Control and Control and Control	117,491.00

Terms And Conditions:
Go-thed that book is supplied vide this billiare not reminder stock.
Further certified that pieces charged are correct & those fixed by the pblishers.

CORTANIC - AARL PASHIR CSTIN - PRABETE MARIZX 7 Pandras subject to Kolkete Jurisdiction

Prepared By

Checked By

NTERPRESS

25. World outs Lane

25. Kolkala

Page 1

Page 1 of 1

INV	OICE	10 (0.83, NO.8.3	7.09000 27028
		3411 12 18/242	
phonis langed indigraph of Children (Children) and processing a consequence of the Children and Children	18 & SONS	7 17 (70)	The same of the sa
N Vermilla Station and American Committee and American State of Committee and Committe	()		
The second secon			
			water for the second second second
	The state of	1 :	
	· Instance	no monthe in a simula a constitution de consti	en referire megasocio
erite to the control of the state of the commence of the control o		titus ne til kar e Minestergrene e til standerfrene til i Sanderfe e standerf	-
THE CONFART LANGE OF THE SECTION OF			Little Street, and the second
	and the section of th	andres of each experience to the "an experiency of the same	medic bromeditions are
upon the get one teachers in any	to FIT Box		
uddittickensminus var Verpersmitte ansaksist traditionsminus var a seemat terminus var a seemat seemat var a s	and the second of the second o		

Swared Myseles for the thirties of March 1997 and the terroritary that t

INVOICE

3.Enterprise

20 Basel Began Kokata - 70038 Week Bengai Pan - AM 19157355C 883 92938 49830077648 El Ball Hosterphikofforman oran

IDE - 331 Summer's Ret Dated . 23-Jun-2023

Mode/Terms of Paymer

60 Days

Swami Vivekananda Institute of Science and Technology

Cospetch Document No.

mo se Nes

039/2023-24

Deinery Note

Cospected through

23-Jun-2023

Quantity

Rate per Use -

Entreneurship Development and Project Mgt by Biswas Fundamentals of Engineering Eco & Project Mgt by Ma

60 pc 60 pc

14,7.(00 23,1.(00

Total 120 pc

₹ 37,800 10

INR Thirty Seven Thousand Eight Hundred Only

Company's Bank Details
Bank Name HDFC BANK

Ald No Branch & IFS Code

50209010260068 Laketown & HDF C0000349

for I.D.Ento 1 10 Borne

Translation of Swaming of Swaming

25 BHAWANI DUTTA LANE, KOLKATA -700073

EMAIL:-trioenterprise@yahoo.co.in PHONE: 9331030780 / 9830221764

GSTIN: 19AABFT8794R1ZX

LE cal Engineering 2Ed echnology Vol-1 Programming 3Ed ming Using Python C ng Using Python Im tes Through C		H 60 D 60 ey 30	h Mode	: 84 / 23 : : : PRICE 990 00 280 00		GROSŞ AM 59,400 00	Date: 2 Date:	6/05/2023 6/05/2023 NET AMOUN
LE cal Engineering 2Ed echnology Vol-1 Programming 3Ed ming Using Python C	TMI IBC Wile	GRNo Dispatc Doc. thr B QTY H 60 D 60 By 30	CUR Rs Rs	PRICE 990 00		,	Date DIS%	
cal Engineering 2Ed echnology Vol-1 Programming 3Ed ming Using Python C ng Using Python Im	PUE TMI IBC Wile	Dispatc Doc. thr B QTY H 60 O 60 ey 30	CUR Rs Rs	PRICE 990 00		(DIS%	NET AMOUN
cal Engineering 2Ed echnology Vol-1 Programming 3Ed ming Using Python C ng Using Python Im	PUE TMI IBC Wile	Doc. thr B QTY H 60 C 60 Rey 30	CUR Rs Rs	: PRICE 990 00		(NET AMOUN
cal Engineering 2Ed echnology Vol-1 Programming 3Ed ming Using Python C ng Using Python Im	TMI IBC Wile	H 60 0 60 ey 30	Rs Rs	990 00		(NET AMOUN
echnology Vol-1 Programming 3Ed rning Using Python C ng Using Python Im	VVIIIE	0 60 ey 30	Rs		1 00	59,400 00	30.00	
Programming 3Ed rning Using Python (ng Using Python Im	Wile	ey 30		280 00			20.00	41,580.00
rning Using Python < ng Using Python Im	VVII€	1	Rs		1 00	16,800.00	18.00	13,776.00
King Using Python Im		ey 30		799.00	1.00	23 970 00	27 00	17,498 10
	Wile		Rs	609.00	1 00	18.270 00	27.00	13,337.10
res Through C		ey 20	Rs	599.00	1.00	11,980 00	27 00	8,745.40
	DPR	RAI 20	Rs	525.00	1.00	10,500.00	18.00	8.610 00
Total =	-	220	1					103.546.60
ive Hundred Forty S	Seve	n Only						0.00
ton Rs 100							ignt	103.547.00
uil are not reminder stock	the p	blishers				TR:0 12; 25, Bhaw	A STATE OF	nad Swemm
	tes: Rs - 1.00 ill are not reminder stock correct & those fixed by	tes: Rs - 1.00 ill are not reminder stock correct & those fixed by the p	tes: Rs - 1.00 ill are not reminder stack correct & those fixed by the polishers	tes: Rs - 1.00 ill are not reminder stock correct & those fixed by the polishers	tes: Rs - 1.00 ill are not reminder stock. correct & those fixed by the phlishers	tes: Rs - 1.00 If	tes: Rs - 1.00 NET TOTAL all are not reminder stock correct & those fixed by the polishers en 25, Bhaw Kolka	tes: Rs - 1.00 Extra Discount Postage / Freight tes: Rs - 1.00 NET TOTAL For TRIO E and

Page 1 of 1

D.Based on feedbacks received from all stakeholders, it was concluded that more beautiful campus ambience was conducive to more positive learning.

Remedial Measures taken:

Overall campus beautification has been carried out right from ensuring a green campus to an improved canteen facility. Sample pictures are attached herewith.



Conclusion: The institution remains committed to enhancing the curricular aspects in alignment with NAAC guidelines. The Action Taken Report reflects the proactive measures undertaken to address the recommendations, fostering continuous improvement.



NAAC ACCREDITED Approved by AICTE & Affiliated to MAKAUT & WBSCTE College Code: 241

2 033-2437-9913 ₱ Fax: 033-2437-9913

info@svist.org www.svist.org

FEEDBACK ANALYSIS AND ACTION TAKEN REPORT FOR THE ACADEMIC **YEAR 2021 – 22**

Alumni feedback analysis: 2021-2022

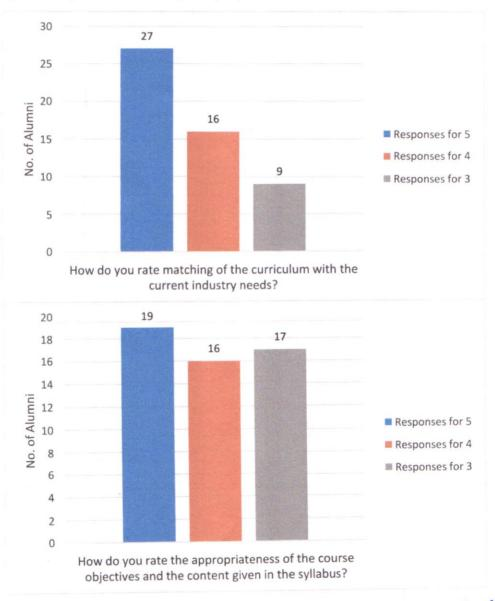
Academic Performance Feedback

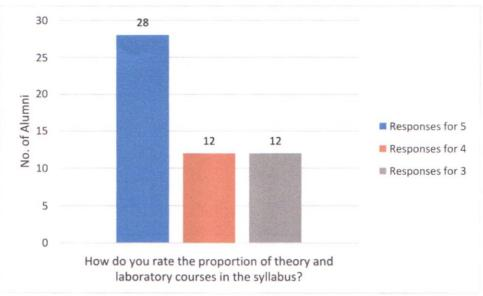
Introduction

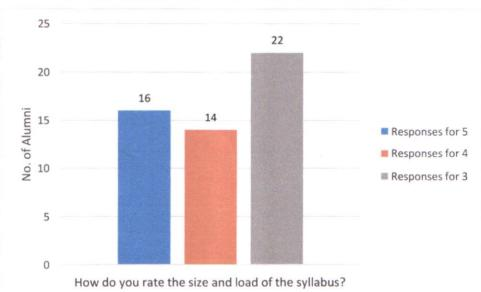
The IQAC team of the institution has collected feedback from the alumni as part of quality monitoring and quality assurance practices implemented in the institution. Feedback is usually collected during the Alumni meet held every year. The feedback link is also available in the website and alumni are encouraged to fill in the feedback form.

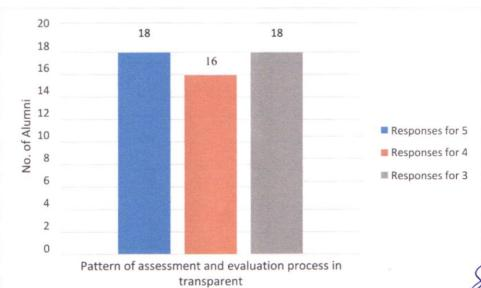
The data so collected by using an online software is also analyzed by the software and the result is reviewed by the IQAC team. Recommendations are prepared and forwarded to the management. Actiontaken report is also prepared for follow up actions.

The following is the analysis of number of responses per question.

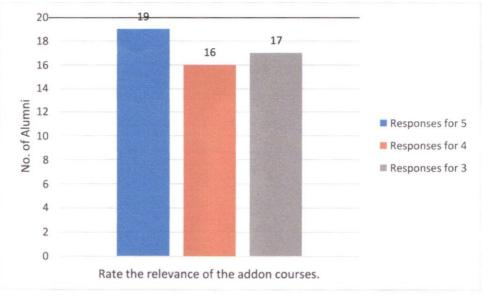


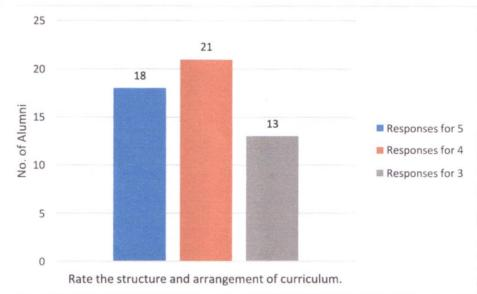






School





Average score

The IQAC team has also analyzed the overall responses and the average score per question. In order to achieve this, responses for each question were collected in a scale of 1-5, with 5 being the most favourable and 1 being least favourable. The average score was calculated over total responses collected over time forall the programs and it was analyzed by using the software.

Recommendations are prepared and forwarded to the management. Action taken report is also prepareddepartment wise for follow up actions.

The following is the analysis of average score per question.

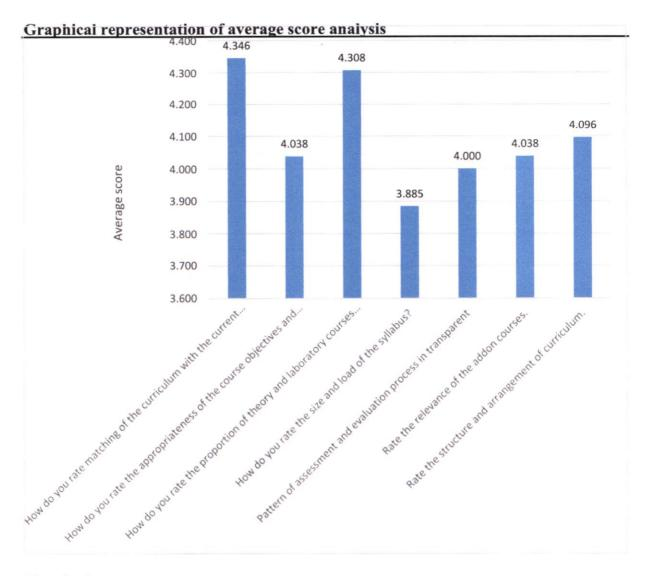
How do you rate matching of the curriculum with the current industry needs? Average Score 4.346 How do you rate the appropriateness of the course objectives and the content given in the syllabus? Average Score 4.038

How do you rate the proportion of theory and laboratory courses in the syllabus? Average Score 4.308

How do you rate the size and load of the syllabus? *Average Score 3.885*

Pattern of assessment and evaluation process in transparent. Average Score 4 Rate the relevance of the addon courses. *Average Score* 4.038

Rate the structure and arrangement of curriculum. Average Score 4.096



Conclusion

Feedback analysis and action taken report is a regular quality monitoring and quality assurance activity of the IQAC team of the institution. Feedback is collected during alumni meet and reports are analyzed. Therecommendations are also reviewed and appropriate actions are taken. The actions taken are noted in the IQAC Annual Quality Assurance Report and submitted in the yearly reports.

In case there is any recommendation that requires detailed planning and effort to implement, the same is noted in the Plan of Action of IQAC for the subsequent year in the AQAR. The activities are monitored and outcome is mentioned in the Actions Taken in the next year AQAR.

Alumni feedback analysis: 2021-2022

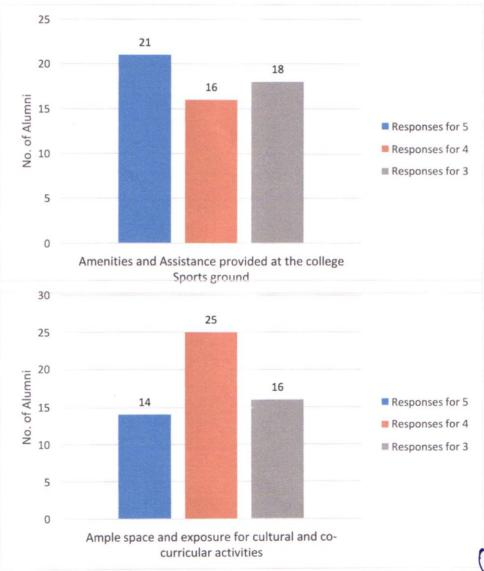
Institution Ambience Feedback

Introduction

The IQAC team of the institution has collected feedback from the alumni as part of quality monitoring and quality asssurance practices implemented in the institution. Feedback is usually collected during the Alumni meet held every year. The feedback link is also available in the website and alumni are encouraged to fill in the feedback form.

The data so collected by using an online software is also analyzed by the software and the result is reviewed by the IQAC team. Recommendations are prepared and forwarded to the management. Actiontaken report is also prepared for follow up actions.

The following is the analysis of number of responses per question.



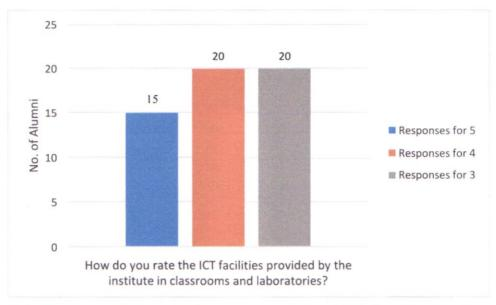
Swam Science & Technology Constants

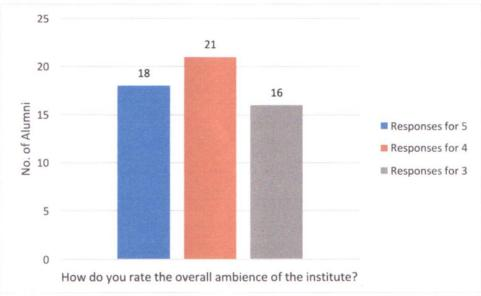
Conscience & Technology Constants

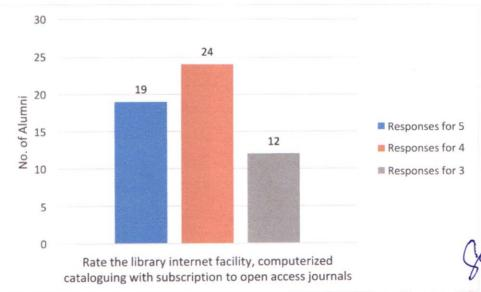
Conscience & Technology

Constant Constants

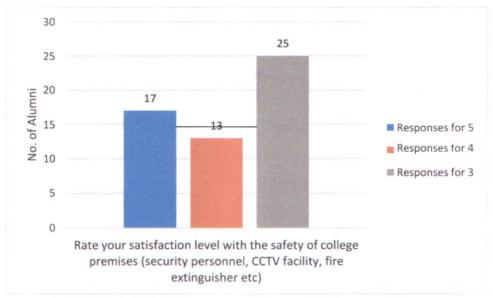
Cons

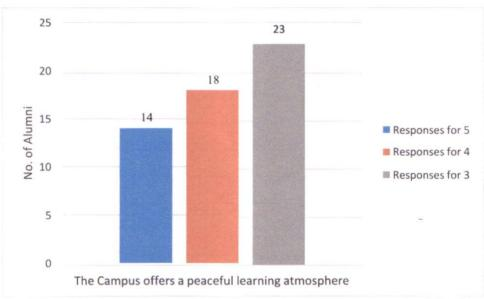






Swamiscipal ansitute of Principal Institute of Principal Institute of Principal Ansitute of Principal Ansitute





Principal Institute of Principal Institute of Principal Institute of Swami Science & Gobindapur, Kolkala: 145

Average score

The IQAC team has also analyzed the overall responses and the average score per question. In order to achieve this, responses for each question was collected in a scale of 1-5, with 5 being the most favorable and 1 being least favorable. The average score was calculated over total responses collected over time forall the programs and it was analyzed by using the software.

Recommendations are prepared and forwarded to the management. Action taken report is also prepareddepartment wise for follow up actions.

The following is the analysis of average score per question.

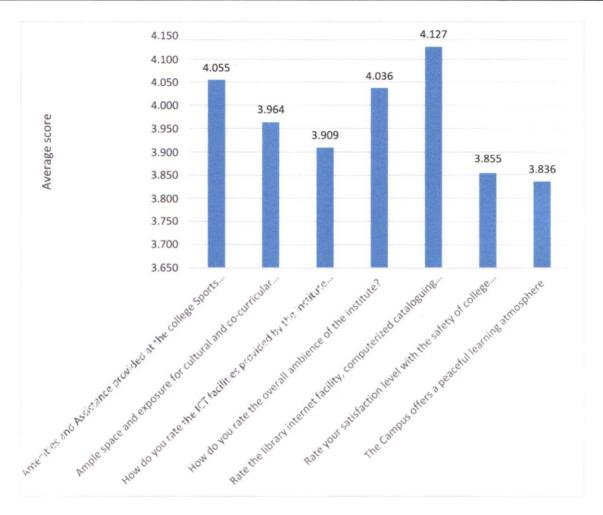
Amenities and Assistance provided at the college Sports ground Average Score 4.055 Ample space and exposure for cultural and co-curricular activities *Average Score 3.964* How do you rate the ICT facilities provided by the institute in classrooms and laboratories? Average Score 3.909

How do you rate the overall ambience of the institute? *Average Score 4.036*

Rate the library internet facility, computerized cataloguing with subscription to open access journals Average Score 4.127 Rate your satisfaction level with the safety of college premises (security personnel, CCTV facility, fire extinguisher etc) Average Score 3.855

The Campus offers a peaceful learning atmosphere *Average*Score 3.836

Graphical representation of average score analysis



Conclusion

Feedback analysis and action taken report is a regular quality monitoring and quality assurance activity of the IQAC team of the institution. Feedback is collected during alumni meet and reports are analyzed. Therecommendations are also reviewed and appropriate actions are taken. The actions taken are noted in the IQAC Annual Quality Assurance Report and submitted in the yearly reports.

In case there is any recommendation that requires detailed planning and effort to implement, the same is noted in the Plan of Action of IQAC for the subsequent year in the AQAR. The activities are monitored and outcome is mentioned in the Actions Taken in the next year AQAR.

Principal Institute of Vivekananda Institute of Science & Technology Cobindapur Gobindapur Kolkata-145

Curriculum feedback analysis of Students: 2021-2022

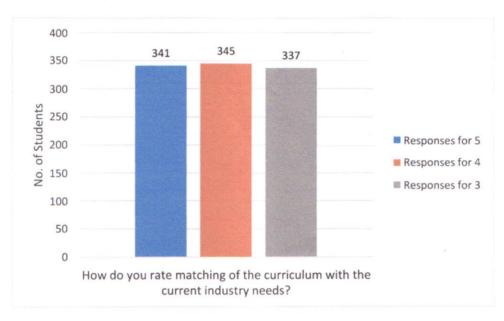
Academic Performance Feedback

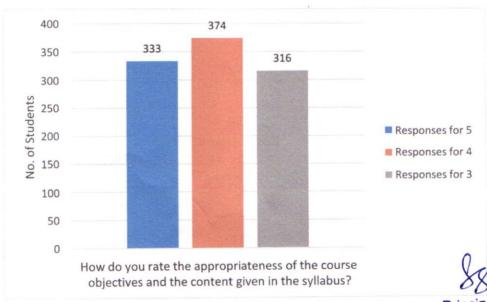
Introduction

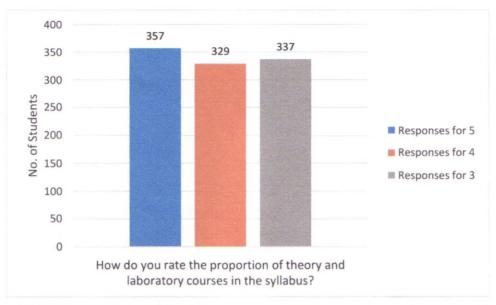
The IQAC team of the institution has collected feedback on curriculum from students as part of quality monitoring and quality assurance practices implemented in the institution. Feedback is usually collectedduring the academic session. The feedback link is also available in the website and all students are encouraged to fill in the feedback form.

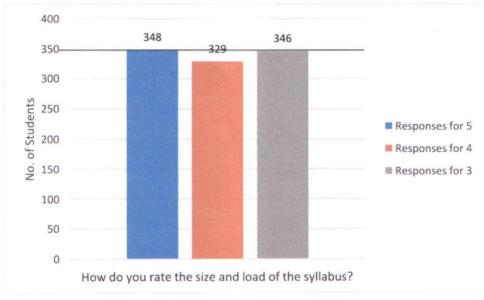
The data so collected by using an online software is also analyzed by the software and the result is reviewed by the IQAC team. Recommendations are prepared and forwarded to the management. Actiontaken report is also prepared department wise for follow up actions.

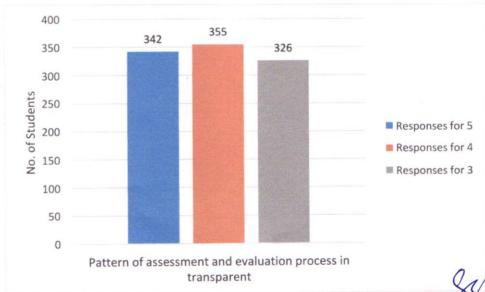
The analysis report is forwarded to the management which is in turn forwarded to relevant stakeholders. The following is the analysis of number of responses per question.



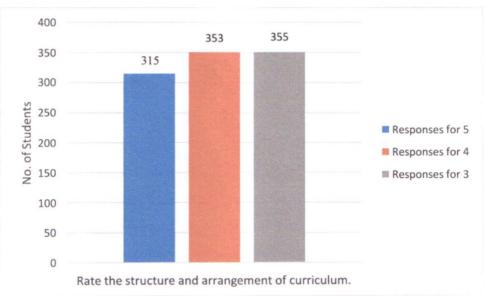












Average score

The IQAC team has also analyzed the overall responses and the average score per question. In order to achieve this, responses for each question were collected in a scale of 1-5, with 5 being the most favourable and 1 being least favourable. The average score was calculated over total responses collected over time forall the programs and it was analyzed by using the software.

Recommendations are prepared and forwarded to the management. Action taken report is also prepareddepartment wise for follow up actions.

The following is the analysis of average score per question.

How do you rate matching of the curriculum with the current industry needs? Average Score 4.004 How do you rate the appropriateness of the course objectives and the content given in the syllabus? Average Score 4.017

How do you rate the proportion of theory and laboratory courses in the syllabus? Average Score 4.020

How do you rate the size and load of the syllabus? *Average Score* 4.002

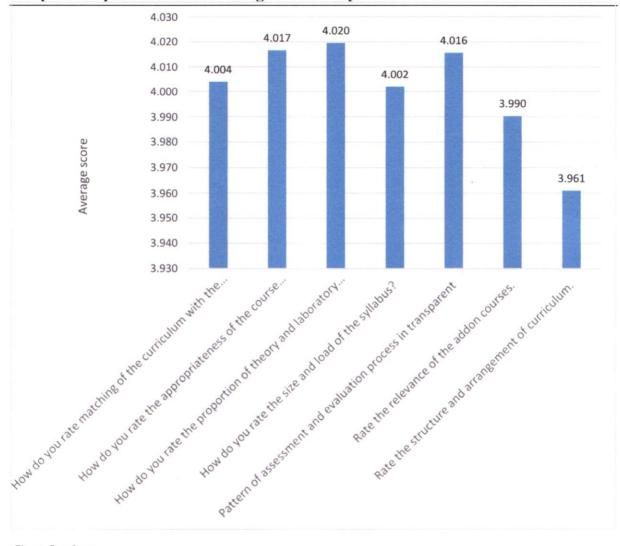
Pattern of assessment and evaluation process in transparent. Average Score 4.016

Rate the relevance of the addon courses. *Average Score 3.990*

Rate the structure and arrangement of curriculum.

Average Score 3.961

Graphical representation of average score analysis



Conclusion

Feedback analysis and action taken report is a regular quality monitoring and quality assurance activity of the IQAC team of the institution. Feedback is collected during the academic session and reports are analyzed. The recommendations are also reviewed and appropriate actions are taken. The actions taken are noted in the IQAC Annual Quality Assurance Report and submitted in the yearly reports.

In case there is any recommendation that requires detailed planning and effort to implement, the same is noted in the Plan of Action of IQAC for the subsequent year in the AQAR. The activities are monitored and outcome is mentioned in the Actions Taken in the next year AQAR.

Curriculum feedback analysis of Students: 2021-2022

Institution Ambience Feedback

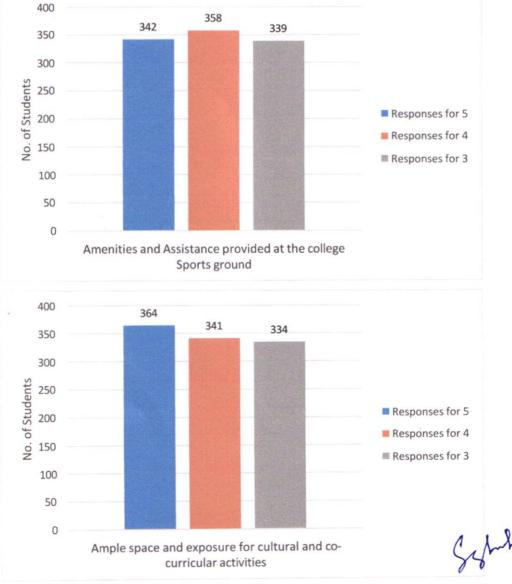
Introduction

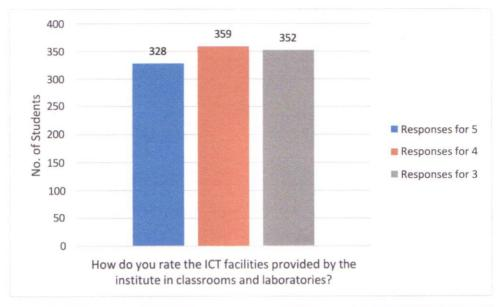
The IQAC team of the institution has collected feedback on curriculum from students as part of quality monitoring and quality assurance practices implemented in the institution. Feedback is usually collected during the academic session. The feedback link is also available in the website and all students are encouraged to fill in the feedback form.

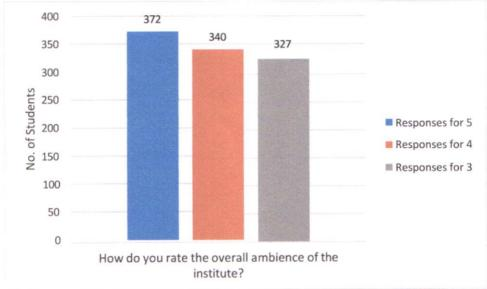
The data so collected by using an online software is also analyzed by the software and the result is reviewed by the IQAC team. Recommendations are prepared and forwarded to the management. Action taken report is also prepared department wise for follow up actions.

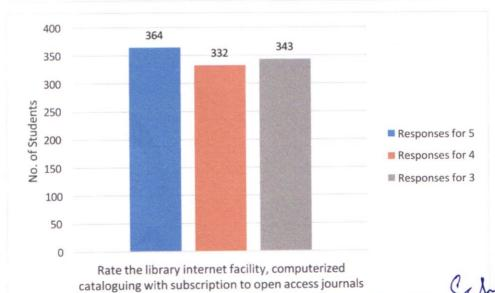
The analysis report is forwarded to the management which is in turn forwarded to relevant stakeholders. The

following is the analysis of number of responses per question.

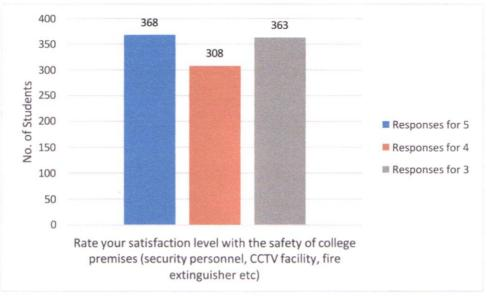


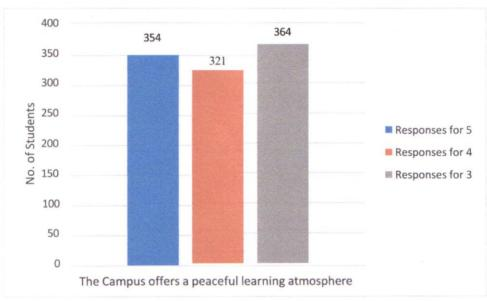






Principal
Swami Vivekananda Institute of
Science & Technology
Dakshin Gobindapur
P.S.- Sonarpur, Kolkata-145





Average score

The IQAC team has also analyzed the overall responses and the average score per question. In order to achieve this, responses for each question were collected in a scale of 1-5, with 5 being the most favourable and 1 being least favourable. The average score was calculated over total responses collected over time for all the programs and it was analyzed by using the software.

Recommendations are prepared and forwarded to the management. Action taken report is also prepared department wise for follow up actions.

The following is the analysis of average score per question.

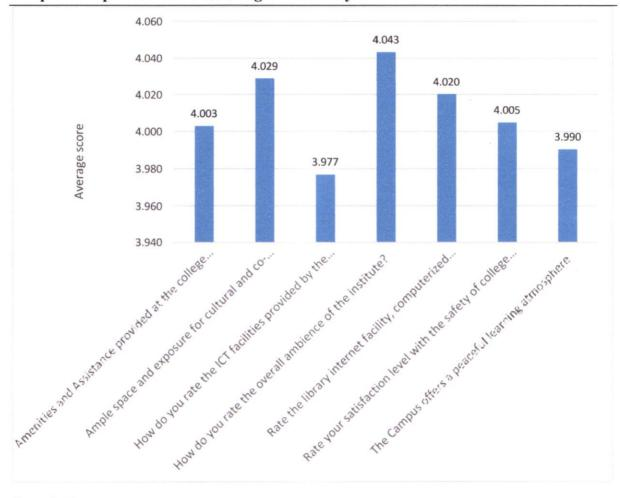
Amenities and Assistance provided at the college Sports ground Average Score 4.003 Ample space and exposure for cultural and co-curricular activities *Average Score 4.029* How do you rate the ICT facilities provided by the institute in classrooms and laboratories? *Average Score 3.977*

How do you rate the overall ambience of the institute? Average Score 4.043

Rate the library internet facility, computerized cataloguing with subscription to open access journals Average Score 4.020 Rate your satisfaction level with the safety of college premises (security personnel, CCTV facility, fire extinguisher etc) Average Score 4.005

The Campus offers a peaceful learning atmosphere *Average*Score 3.99

Graphical representation of average score analysis



Conclusion

Feedback analysis and action taken report is a regular quality monitoring and quality assurance activity of the IQAC team of the institution. Feedback is collected during the academic session and reports are analyzed. The recommendations are also reviewed and appropriate actions are taken. The actions taken are noted in the IQAC Annual Quality Assurance Report and submitted in the yearly reports.

In case there is any recommendation that requires detailed planning and effort to implement, the same is noted in the Plan of Action of IQAC for the subsequent year in the AQAR. The activities are monitored and outcome is mentioned in the Actions Taken in the next year AQAR.

Faculty feedback analysis: 2021-2022

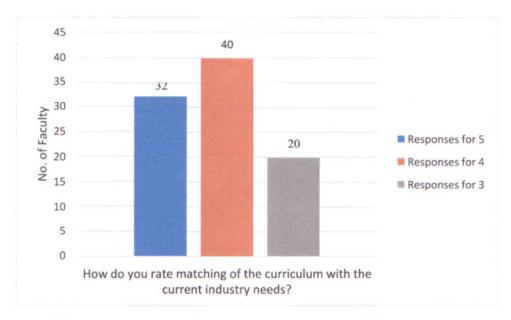
Academic Performance Feedback

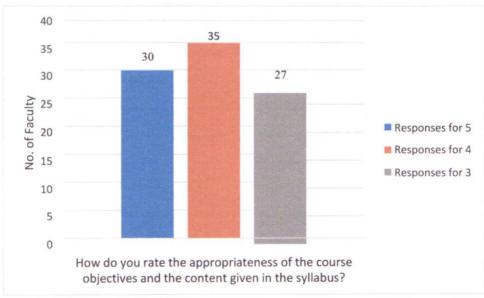
Introduction

The IQAC team of the institution has collected feedback from the employers as part of quality monitoring and quality assurance practices implemented in the institution. Feedback is collected during the academic session. The feedback link is also available in the website and faculties are encouraged to fill in the feedback form.

The data so collected by using an online software is also analyzed by the software and the result is reviewed by the IQAC team. Recommendations are prepared and forwarded to the management. Actiontaken report is also prepared department wise for follow up actions.

The following is the analysis of number of responses per question.





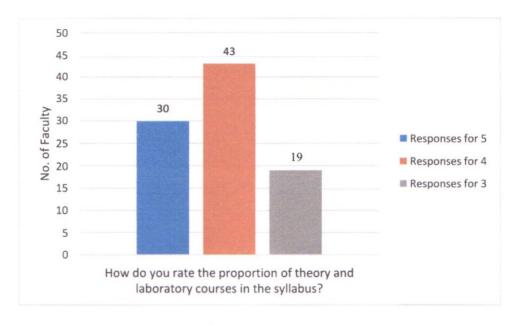
Swami Vivekananda Institute of Science & Technology

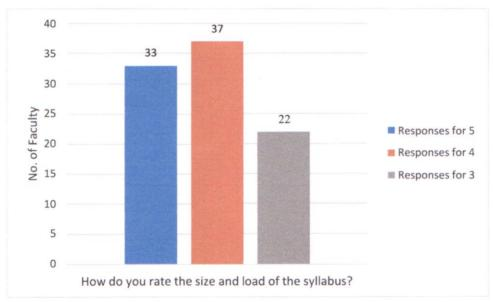
Science & Technology

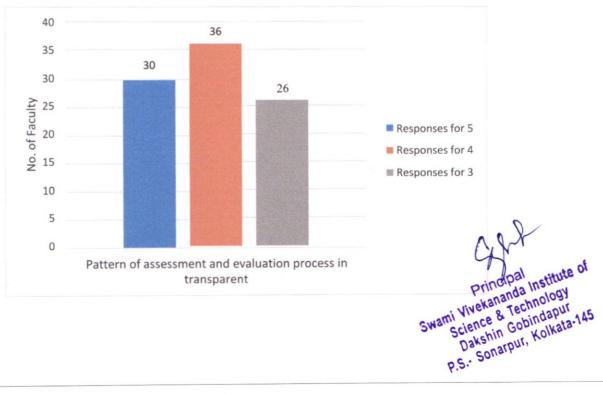
Dakshin Gobindapur

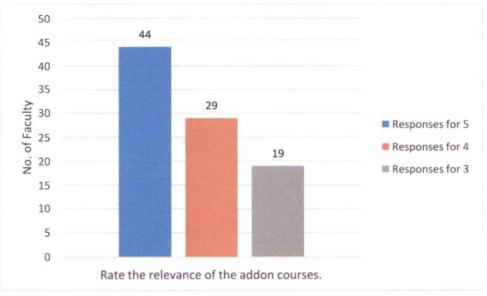
Dakshin Kolkata-145

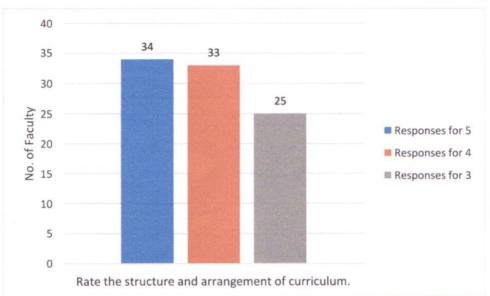
P.S. Sonarpur, Kolkata-145











Swami Vivekananda Institute of
Science & Technology
Dakshin Kolkata-145
P.S. Sonarpur,

Average score

The IQAC team has also analyzed the overall responses and the average score per question. In order to achieve this, responses for each question were collected in a scale of 1-5, with 5 being the most favourable and 1 being least favourable. The average score was calculated over total responses collected over time forall the programs and it was analyzed by using the software.

Recommendations are prepared and forwarded to the management. Action taken report is also prepareddepartment wise for follow up actions.

The following is the analysis of average score per question.

How do you rate matching of the curriculum with the current industry needs? Average Score 4.13 How do you rate the appropriateness of the course objectives and the content given in the syllabus? *Average Score 4.033*

How do you rate the proportion of theory and laboratory courses in the syllabus? *Average Score 4.12*

How do you rate the size and load of the syllabus? *Average Score 4.12*

Pattern of assessment and evaluation process in transparent. Average Score 4.043

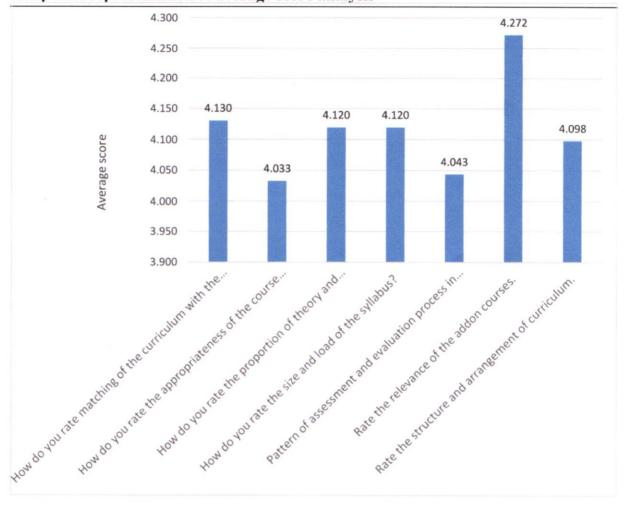
Rate the relevance of the addon courses. *Average*Score 4.272

Rate the structure and arrangement of curriculum.

Average Score 4.098

Smswi Alakshin Gopingsbur 142

Graphical representation of average score analysis



Conclusion

Feedback analysis and action taken report is a regular quality monitoring and quality assurance activity of the IQAC team of the institution. Feedback is collected during the academic session and reports are analyzed. The recommendations are also reviewed and appropriate actions are taken. The actions taken are noted in the IQAC Annual Quality Assurance Report and submitted in the yearly reports.

In case there is any recommendation that requires detailed planning and effort to implement, the same is noted in the Plan of Action of IQAC for the subsequent year in the AQAR. The activities are monitored and outcome is mentioned in the Actions Taken in the next year AQAR.

Principal Institute of Swami Vivekananda Institute of Science & Technology Bakshin Gobindapur, Kolkata-145

Faculty feedback analysis: 2021-2022

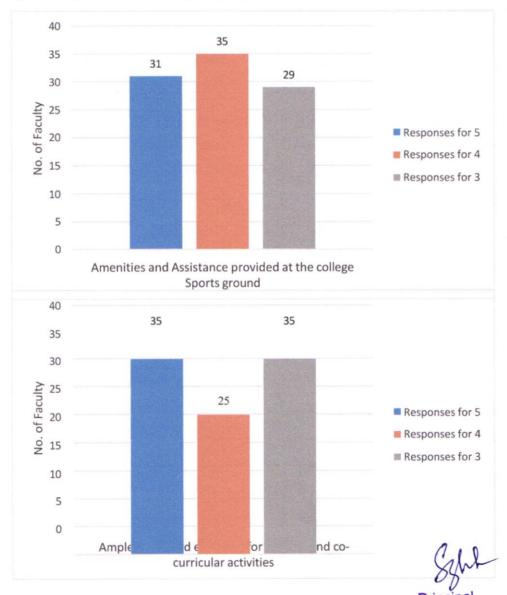
Institution Ambience Feedback

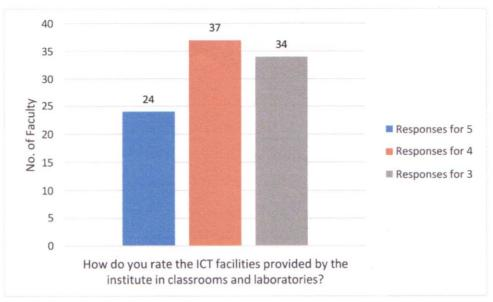
Introduction

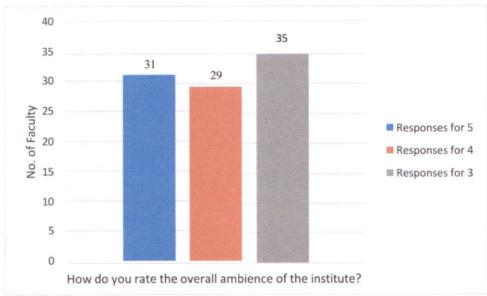
The IQAC team of the institution has collected feedback from the employers as part of quality monitoring and quality assurance practices implemented in the institution. Feedback is usually collected during the academic session. The feedback link is also available in the website and faculties are encouraged to fill in the feedback form.

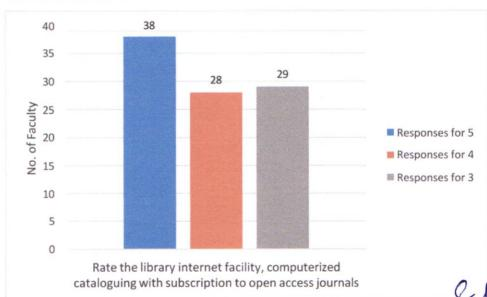
The data so collected by using an online software is also analyzed by the software and the result is reviewed by the IQAC team. Recommendations are prepared and forwarded to the management. Action taken report is also prepared department wise for follow up actions.

The following is the analysis of number of responses per question.

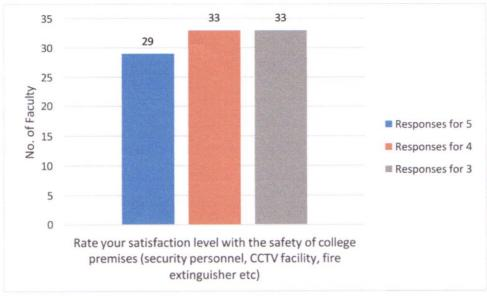


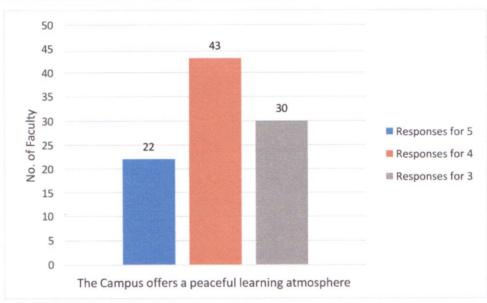






Principal
Swami Vivekananda Institute of
Science & Technology
Dakshin Gobindapur
P.S.- Sonarpur, Kolkata-145





Average score

The IQAC team has also analyzed the overall responses and the average score per question. In order to achieve this, responses for each question was collected in a scale of 1-5, with 5 being the most favorable and 1 being least favorable. The average score was calculated over total responses collected over time for all the programs and it was analyzed by using the software.

Recommendations are prepared and forwarded to the management. Action taken report is also prepared department wise for follow up actions.

The following is the analysis of average score per question.

Amenities and Assistance provided at the college Sports ground Average Score 4.021 Ample space and exposure for cultural and co-curricular activities *Average Score 4* How do you rate the ICT facilities provided by the institute in classrooms and laboratories? *Average Score 3.895*

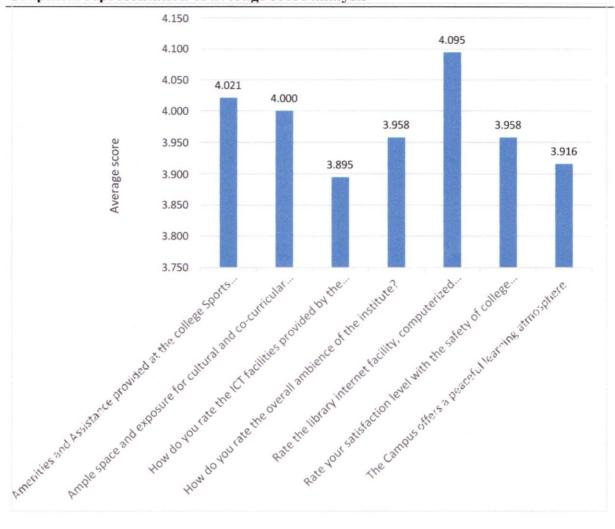
How do you rate the overall ambience of the institute?

Average Score 3.958

Rate the library internet facility, computerized cataloguing with subscription to open access journals Average Score 4.095 Rate your satisfaction level with the safety of college premises (security personnel, CCTV facility, fire extinguisher etc) Average Score 3.958

The Campus offers a peaceful learning atmosphere Average Score 3.916

Graphical representation of average score analysis



Conclusion

Feedback analysis and action taken report is a regular quality monitoring and quality assurance activity of the IQAC team of the institution. Feedback is collected during the academic session and reports are analyzed. The recommendations are also reviewed and appropriate actions are taken. The actions taken are noted in the IQAC Annual Quality Assurance Report and submitted in the yearly reports.

In case there is any recommendation that requires detailed planning and effort to implement, the same is noted in the Plan of Action of IQAC for the subsequent year in the AQAR. The activities are monitored and outcome is mentioned in the Actions Taken in the next year AQAR.

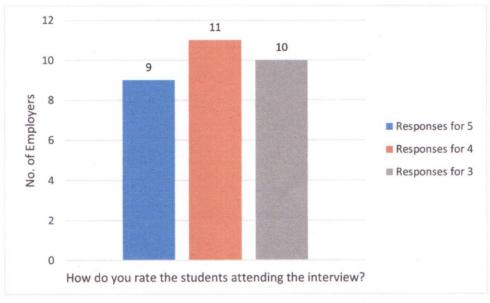
Employer feedback analysis: 2021-2022

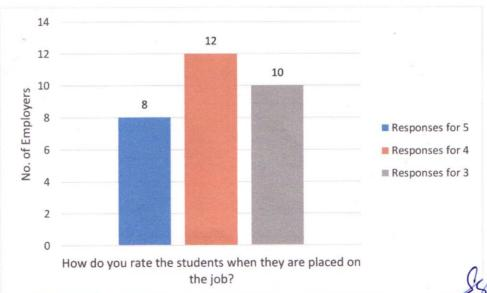
Introduction

The IQAC team of the institution has collected feedback on academic performance and institutional ambience from employers as part of quality monitoring and quality assurance practices implemented in the institution. Feedback is collected during the academic sessions. The feedback link is also available on the website and all employers are encouraged to fill in the feedback form.

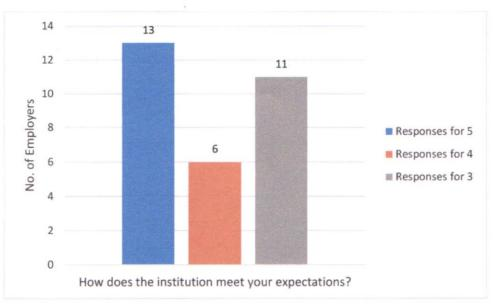
The data collected by using an online software is also analyzed by the software and the result is reviewed by the IQAC team. Recommendations are prepared and forwarded to the management. Action taken report is also prepared department wise for follow up actions.

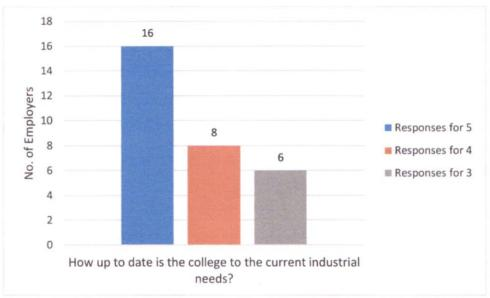
The following is the analysis of number of responses per question.

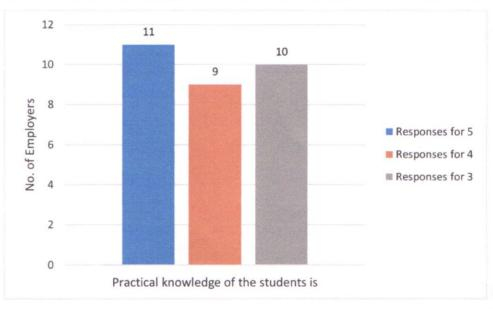


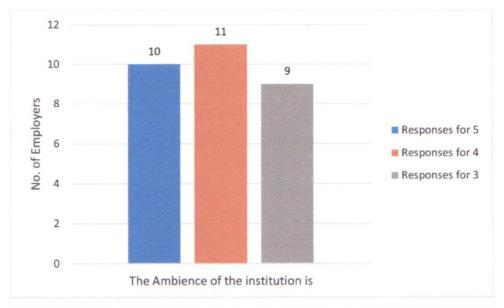


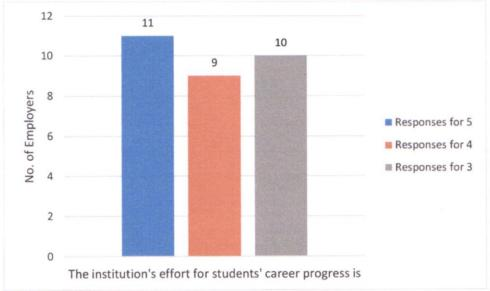
Swami Vivekananda Institute of Swami Science & Gobindapur, Kolkara, 45 Dakshin Gobarpur, Kolkara, 45 P.S. Sonarpur, Kolkara, 45

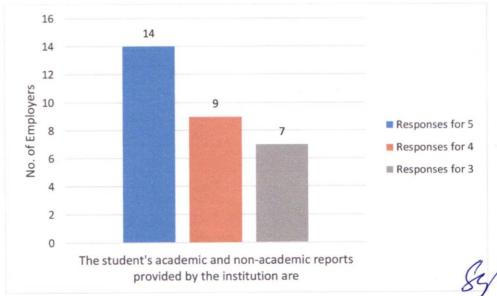




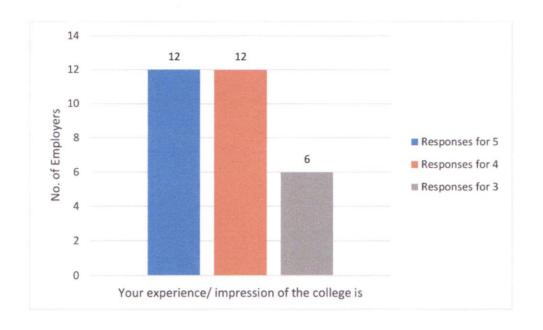








Principal Institute of Vivekananda Institute of Vivekananda Institute of Science & Technology Science & Gobindapur Gobindapur Dakshin Gobindapur, Kolkata-145



Principal Institute of

Principal Institute of

Swami Vivekananda Technology

Science & Technology

Dakshin Gobindapur

Dakshin Gobindata: 145

P.S.: Sonarpur, Kolkata: 145

Average score

The IQAC team has also analyzed the overall responses and the average score per question. In order to achieve this, responses for each question was collected in a scale of 1-5, with 5 being the most favorable and 1 being least favorable. The average score was calculated over total responses collected over time for all the programs and it was analyzed by using the software.

Recommendations are prepared and forwarded to the management. Action taken report is also prepared department wise for follow up actions.

The following is the analysis of average score per question.

How do you rate the students attending the interview?

Average Score 3.97

How do you rate the students when they are placed on the job? Average Score 3.93

How does the institution meet your expectations? Average Score 4.07

How up to date is the college to the current industrial needs? Average Score 4.33

Practical knowledge of the students is Average Score 4.03

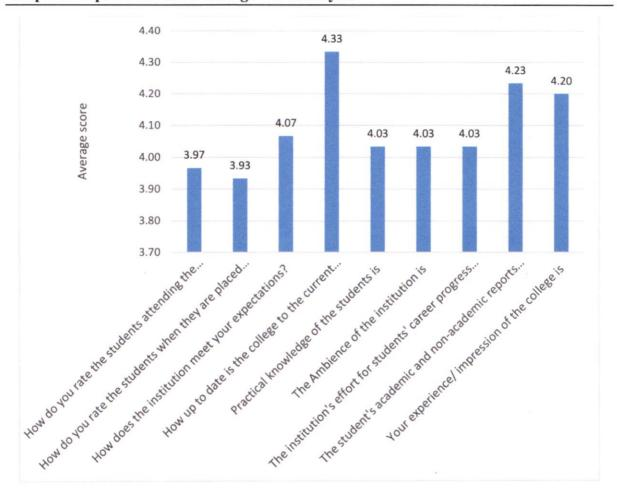
The Ambience of the institution is Average Score 4.03

The institution's effort for students' career progress is Average Score 4.03 The student's academic and non-academic reports provided by the institution are *Average Score 4.23*

Your experience/ impression of the college is Average
Score 4.20

Principal Institute of Swami Vivekananda Institute of Science & Technology Science & Gobindapur Dakshin Gobindapur, Kolkata-145

Graphical representation of average score analysis



Conclusion

Feedback analysis and action taken report is a regular quality monitoring and quality assurance activity of the IQAC team of the institution. Feedback is collected during the academic sessions and reports are analyzed. The recommendations are also reviewed and appropriate actions are taken.

In case there is any recommendation that requires detailed planning and effort to implement, the same is noted in the Plan of Action of IQAC for the subsequent year in the AQAR. The activities are monitored and outcome is mentioned in the Actions Taken in the next year AQAR.

NAAC ACCREDITED
Approved by AICTE &
Affiliated to MAKAUT &
WBSCTF
College Code 241

033-2437-9913
Fax 033-2437-9913
Info@svist.org

@ www.svist.org

Alumni Feedback Analysis and Action Taken Report for the Academic Year: 2021-22

Introduction:

The IQAC of the institution has collected feedback from the alumni as part of quality monitoring and quality assurance practices implemented in the institution. Feedback is usually collected during the Alumni meet held every year. The feedback link is also available on the website and alumni are encouraged to fill in the feedback form.

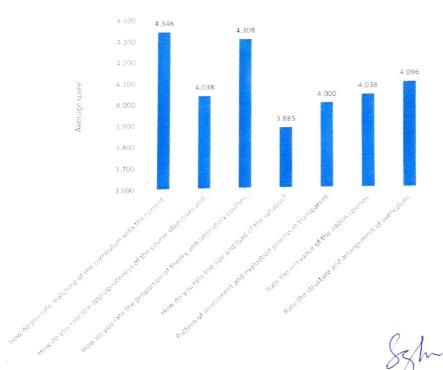
The data so collected by using online software is also analyzed by the software and the result is reviewed by the IQAC. Recommendations are prepared and forwarded to the management. Action taken report is also prepared for follow-up actions.

The following is the analysis of the number of responses per question.

Average Score:

The IQAC of the institution has analyzed the overall responses and the average score per question. To achieve this, responses for each question were collected on a scale of 1-5, with 5 being the excellent and 1 being the poor. The average score was calculated over the total responses collected over time for all the programs and it was analyzed by using the software. Action taken report is prepared in an IQAC meeting for follow-up actions and recommendations are prepared and forwarded to the management.

The following is the graphical representation of the average score analysis per question:



Swami Vivekananda Institute of Science & Technology Dakshin Gobindapur P.S.- Sonarpur, Kolkata-145



NAAC ACCREDITED Approved by AICTE & Affiliated to MAKAUT & WESCIT College Code - 241.

2 033-2437-9813

Fax: 033-2437-9913 ### info@svist.org

www.svist.org

Action Taken Report was formulated on Alumni Feedback for the Academic Year 2021-22 in the IQAC meeting, convened by the chairperson Prof (Dr.) Sonali Ghosh (Sarkar) on 26-02-2022 in the Conference room at 03:00 p.m.

The minutes of the IQAC meeting on Action Taken Report Based on Alumni Feedback Report

Alumni meets should be conducted regularly. Alumni associations should be registered. The Alumni Association of the College will be registered. The Alumni Association of the College will be registered soon All the concerned Departments would be directed to look into the reasons and take necessary steps to encourage their Alumni to respond to any such form circulated by the college in future. 4 48% of alumni strongly agree that they gained adequate knowledge during their course of study. 39% of alumni agree about the same. About 2% of respondents disagree or strongly disagree. 11% of students are neutral 5 33% of alumni strongly agree that the knowledge they gained during their study proved relevant to their job/current profession/start-up. 33% of alumni agree about the same. About 8% of respondents disagree or strongly disagree. 25% of students are neutral about the question. 6 6 63% of alumni strongly agree that the faculty members were cooperative about academic support and overall development. 27% of alumni agree about the same. About 3% of respondents disagree or strongly disagree. 25% of students are neutral about the question. 7 33% of alumni strongly agree that the administration has been responsive to their queries and concerns. 34% of alumni agree about the same. About 11% of respondents disagree or strongly disagree. 22% of alumni agree about the same. About 11% of respondents disagree or strongly disagree that the administration has been responsive to their queries and concerns. 34% of alumni agree about the same. About 11% of respondents disagree or strongly disagree that the administration has been responsive to their queries and concerns. 34% of alumni agree about the same. About 11% of respondents disagree or strongly disagree. 22% of alumni agree about the same. About 11% of respondents disagree or strongly disagree. 22% of alumni agree about the same. About 10% of respondents disagree or strongly disagree. 22% of alumni agree about the same. About 10% of respondents disagree or strongly	SI No.	Observations	A C TO I
regularly. Alumni associations should be registered. It is observed that the response has been fairly non-symmetrically distributed across departments All the concerned Departments would be directed to look into the reasons and take necessary steps to encourage their Alumni to respond to any such form circulated by the college in future. The committee decided to continue with its efforts towards curriculum enrichment and improvement of teaching pedagogy through augmentation in the use of ICT-enabled tools, conducting seminars, workshops, etc. The committee decided to continue with its efforts towards curriculum enrichment and improvement of teaching pedagogy through augmentation in the use of ICT-enabled tools, conducting seminars, workshops, etc. The committee decided to update our faculty members associated with the organization of various ADD ON courses and suitably include courses which can take care of this aspect. The committee decided to update our faculty members associated with the organization of various ADD ON courses and suitably include courses which can take care of this aspect. The committee decided to update our faculty members associated with the organization of various ADD ON courses and suitably include courses which can take care of this aspect. The committee decided to update our faculty members associated with the organization of various ADD ON courses and suitably include courses which can take care of this aspect. The cooperation of faculty members towards students and its acknowledgement by the large proportion of students was appreciated by the committee. The cooperation of faculty members towards students and its acknowledgement by the majority of students was appreciated by the committee. The cooperation of the Administration staff towards students and its acknowledgement by the majority of students was appreciated by the committee. The committee, however, decided to apprise the Administration Department with the feedback given by the students along with the suggestion to			Action Taken
Alumni associations should be registered. It is observed that the response has been fairly non-symmetrically distributed across departments 4 48% of alumni strongly agree that they gained adequate knowledge during their course of study. 39% of alumni agree about the same. About 2% of respondents disagree or strongly disagree. 11% of students are neutral 5 33% of alumni strongly agree that the knowledge they gained during their study proved relevant to their job/current profession/start-up. 33% of alumni agree about the same. About 8% of respondents disagree or strongly disagree. 25% of students are neutral about the question. 6 63% of alumni strongly agree that the faculty members were cooperative about the same. About 3% of respondents disagree or strongly disagree. 7% of students are neutral about the question. 7 33% of alumni strongly agree that the administration has been responsive to their queries and concerns. 34% of alumni agree about the same. About 11% of respondents disagree or strongly disagree. 7% of students are neutral about the question. 7 33% of alumni strongly agree that the administration has been responsive to their queries and concerns. 34% of alumni agree about the same. About 11% of respondents disagree or strongly disagree. 22% of alumni agree about the same. About 11% of respondents disagree or strongly disagree. 7% of students are neutral about the question. 7 33% of alumni strongly agree that the administration has been responsive to their queries and concerns. 34% of alumni agree about the same. About 11% of respondents disagree or strongly disagree. 7% of students and its acknowledgement by the majority of students was appreciated by the committee. The committee, however, decided to apprise the Administration Department with the suggestion to take appropriate measures in	•		
It is observed that the response has been fairly non-symmetrically distributed across departments 4 48% of alumni strongly agree that they gained adequate knowledge during their course of study. 39% of alumni agree about the same. About 2% of respondents disagree or strongly disagree. 11% of students are neutral 5 33% of alumni strongly agree that the knowledge they gained during their study proved relevant to their job/current profession/start-up, 33% of alumni agree about the same. About 8% of respondents disagree or strongly disagree. 25% of students are neutral about the question. 6 6 6 6 6 6 6 6 6 6 6 6 6 6 3% of alumni strongly agree that the faculty members were cooperative about academic support and overall development. 27% of alumni agree about the same. About 3% of respondents disagree or strongly disagree. 25% of students are neutral about the question. 7 33% of alumni strongly agree that the administration has been responsive to their queries and concerns. 34% of alumni agree about the same. About 11% of respondents disagree or strongly disagree or	2		
It is observed that the response has been fairly non-symmetrically distributed across departments All the concerned Departments would be directed to look into the reasons and take necessary steps to encourage their Alumni to respond to any such form circulated by the college in future. 4 48% of alumni strongly agree that they gained adequate knowledge during their course of study. 39% of alumni agree about the same hobut 2% of respondents disagree or strongly disagree. 11% of students are neutral 5 33% of alumni strongly agree that the knowledge they gained during their study proved relevant to their job/current profession/start-up. 33% of alumni agree about the same. About 8% of respondents disagree or strongly disagree. 25% of students are neutral about the question. 6 6 6 6 6 6 6 6 6 6 6 6 6 6 6 6 6 6 6		Silouid be	
fairly non-symmetrically distributed across departments directed to look into the reasons and take necessary steps to encourage their Alumni to respond to any such form circulated by the college in future. The committee decided to continue with its efforts towards curriculum enrichment and improvement of teaching pedagogy through augmentation in the use of ICT-enabled tools, conducting seminars, workshops, etc. The committee decided to update our faculty members are neutral about the knowledge they gained during their study proved relevant to their job/current profession/start-up. 33% of alumni agree about the same. About 8% of respondents disagree or strongly disagree. 25% of students are neutral about the question. 6 63% of alumni strongly agree that the faculty members were cooperative about academic support and overall development. 27% of alumni agree about the same. About 3% of respondents disagree or strongly disagree. 7% of students are neutral about the question. 7 33% of alumni strongly agree that the administration has been responsive to their queries and concerns. 34% of alumni agree about the same. About 11% of respondents disagree or strongly disagr	3		
4 48% of alumni strongly agree that they gained adequate knowledge during their course of study. 39% of alumni agree about the same. About 2% of respondents disagree or strongly disagree. 11% of students are neutral 5 33% of alumni strongly agree that the knowledge they gained during their study proved relevant to their job/current profession/start-up. 33% of alumni agree about the same. About 8% of respondents disagree or strongly disagree. 25% of students are neutral about the question. 6 63% of alumni strongly agree that the faculty members were cooperative about academic support and overall development. 27% of alumni agree about the same. About 3% of respondents disagree or strongly disagree. 7% of students are neutral about the question. 7 33% of alumni strongly agree that the administration has been responsive to their queries and concerns. 34% of alumni agree about the same. About 11% of respondents disagree or strongly disagree or strongly disagree or strongly disagree that the administration has been responsive to their queries and concerns. 34% of alumni agree about the same. About 11% of respondents disagree or strongly disagree or strongly disagree or strongly disagree that the administration has been responsive to their queries and concerns. 34% of alumni agree about the same. About 11% of respondents disagree or strongly disagree. 22% of alumni are neutral about the question.		fairly non-symmetrically distributed	
4 48% of alumni strongly agree that they gained adequate knowledge during their course of study. 39% of alumni agree about the same. About 2% of respondents disagree or strongly disagree. 11% of students are neutral 5 33% of alumni strongly agree that the knowledge they gained during their study proved relevant to their job/current profession/start-up. 33% of alumni agree about the same. About 8% of respondents disagree or strongly disagree. 25% of students are neutral about the question. 6 63% of alumni strongly agree that the faculty members were cooperative about the same. About 3% of respondents disagree or strongly disagree. 25% of students are neutral about the same. About 3% of respondents disagree or strongly disagree. 7% of students are neutral about the question. 7 33% of alumni strongly agree that the administration has been responsive to their queries and concerns. 34% of alumni agree about the same. About 11% of respondents disagree or strongly disagree. 22% of alumni are neutral about the question.			
4 48% of alumni strongly agree that they gained adequate knowledge during their course of study. 39% of alumni agree about the same. About 2% of respondents disagree or strongly disagree. 11% of students are neutral 5 33% of alumni strongly agree that the knowledge they gained during their study proved relevant to their job/current profession/start-up. 33% of alumni agree about the same. About 8% of respondents disagree or strongly disagree. 25% of students are neutral about the question. 6 6 3% of alumni strongly agree that the faculty members were cooperative about academic support and overall development. 27% of alumni agree about the same. About 3% of respondents disagree or strongly disagree. 7% of students are neutral about the question. 7 33% of alumni strongly agree that the administration has been responsive to their queries and concerns. 34% of alumni agree about the same. About 11% of respondents disagree or strongly disagree. 22% of alumni are neutral about the question. 8 48% of alumni strongly agree that the forulty members disagree or strongly disagree. 11% of students are neutral about the question. 9 33% of alumni strongly agree that the faculty members were cooperative about academic support and overall development. 27% of alumni agree about the question. 10 33% of alumni strongly agree that the administration has been responsive to their queries and concerns. 34% of alumni agree about the same. About 11% of respondents disagree or strongly disagree. 22% of alumni are neutral about the question.			
gained adequate knowledge during their course of study. 39% of alumni agree about the same. About 2% of respondents disagree or strongly disagree. 11% of students are neutral 5 33% of alumni strongly agree that the knowledge they gained during their study proved relevant to their job/current profession/start-up. 33% of alumni agree about the same. About 8% of respondents disagree or strongly disagree. 25% of students are neutral about the question. 6 63% of alumni strongly agree that the faculty members were cooperative about academic support and overall development. 27% of alumni agree about the same. About 3% of respondents disagree or strongly disagree. 7% of students are neutral about the question. 7 33% of alumni strongly agree that the administration has been responsive to their queries and concerns. 34% of alumni agree about the same. About 11% of respondents disagree or strongly disagree or strongly disagree. 22% of alumni agree about the same. About 11% of respondents disagree or strongly disagree or strongly disagree. 22% of alumni agree about the same. About 11% of respondents disagree or strongly disagree. 22% of alumni agree about the same. About 11% of respondents disagree or strongly disagree. 22% of alumni agree about the same. About 11% of respondents disagree or strongly disagree. 22% of alumni agree about the same. About 11% of respondents disagree or strongly disagree. 22% of alumni are neutral about the question.			
course of study. 39% of alumni agree about the same. About 2% of respondents disagree or strongly disagree. 11% of students are neutral 5 33% of alumni strongly agree that the knowledge they gained during their study proved relevant to their job/current profession/start-up. 33% of alumni agree about the same. About 8% of respondents disagree or strongly disagree. 25% of students are neutral about the question. 6 63% of alumni strongly agree that the faculty members were cooperative about academic support and overall development. 27% of alumni agree about the same. About 3% of respondents disagree or strongly disagree. 7% of students are neutral about the question. 7 33% of alumni strongly agree that the administration has been responsive to their queries and concerns. 34% of alumni agree about the same. About 11% of respondents disagree or strongly disagree. 22% of alumni agree about the same. About 11% of respondents disagree or strongly disagree or strongly disagree or strongly disagree that the administration has been responsive to their queries and concerns. 34% of alumni agree about the same. About 11% of respondents disagree or strongly disagree. 22% of alumni agree about the same. About 11% of respondents disagree or strongly disagree that the administration has been responsive to their queries and concerns. 34% of alumni agree about the same. About 11% of respondents disagree or strongly disagree that the administration has been responsive to their queries and concerns. 34% of alumni agree about the same. About 11% of respondents disagree or strongly disagree. 22% of alumni agree about the same. About 11% of respondents disagree or strongly disagree. 22% of alumni agree about the same. About 11% of respondents disagree or strongly disagree. 22% of alumni agree about the question.	4	48% of alumni strongly agree that they	
about the same. About 2% of respondents disagree or strongly disagree. 11% of students are neutral 5 33% of alumni strongly agree that the knowledge they gained during their study proved relevant to their job/current profession/start-up. 33% of alumni agree about the same. About 8% of respondents disagree or strongly disagree. 25% of students are neutral about the question. 6 63% of alumni strongly agree that the faculty members were cooperative about academic support and overall development. 27% of alumni agree about the same. About 3% of respondents disagree or strongly disagree. 7% of students are neutral about the question. 7 33% of alumni strongly agree that the administration has been responsive to their queries and concerns. 34% of alumni agree about the same. About 11% of respondents disagree or strongly disagree. 22% of alumni are neutral about the question.		gained adequate knowledge during their	
disagree or strongly disagree. 11% of students are neutral 33% of alumni strongly agree that the knowledge they gained during their study proved relevant to their job/current profession/start-up. 33% of alumni agree about the same. About 8% of respondents disagree or strongly disagree. 25% of students are neutral about the question. 6 63% of alumni strongly agree that the faculty members were cooperative about academic support and overall development. 27% of alumni agree about the same. About 3% of respondents disagree or strongly disagree. 7% of students are neutral about the question. 7 33% of alumni strongly agree that the administration has been responsive to their queries and concerns. 34% of alumni agree about the same. About 11% of respondents disagree or strongly d		course of study. 39% of alumni agree	improvement of teaching pedagogy through
students are neutral 33% of alumni strongly agree that the knowledge they gained during their study proved relevant to their job/current profession/start-up. 33% of alumni agree about the same. About 8% of respondents disagree or strongly disagree. 25% of students are neutral about the question. 6 3% of alumni strongly agree that the faculty members were cooperative about academic support and overall development. 27% of alumni agree about the same. About 3% of respondents disagree or strongly disagree. 7% of students are neutral about the question. 7 33% of alumni strongly agree that the administration has been responsive to their queries and concerns. 34% of alumni agree about the same. About 11% of respondents disagree or strongly disagree that the administration has been responsive to their queries and concerns. 34% of alumni agree about the same. About 11% of respondents disagree or strongly disagree or strongly disagree. 22% of alumni are neutral about the question.			
5 33% of alumni strongly agree that the knowledge they gained during their study proved relevant to their job/current profession/start-up. 33% of alumni agree about the same. About 8% of respondents disagree or strongly disagree. 25% of students are neutral about the question. 6 63% of alumni strongly agree that the faculty members were cooperative about academic support and overall development. 27% of alumni agree about the same. About 3% of respondents disagree or strongly disagree. 7% of students are neutral about the question. 7 33% of alumni strongly agree that the administration has been responsive to their queries and concerns. 34% of alumni agree about the same. About 11% of respondents disagree or strongly disagree that the administration has been responsive to their queries and concerns. 34% of alumni agree about the same. About 11% of respondents disagree or strongly disagree or strongly disagree. 22% of alumni are neutral about the question.		students are neutral	conducting seminars, workshops, etc.
knowledge they gained during their study proved relevant to their job/current profession/start-up. 33% of alumni agree about the same. About 8% of respondents disagree or strongly disagree. 25% of students are neutral about the question. 6 63% of alumni strongly agree that the faculty members were cooperative about academic support and overall development. 27% of alumni agree about the same. About 3% of respondents disagree or strongly disagree. 7% of students are neutral about the question. 7 33% of alumni strongly agree that the administration has been responsive to their queries and concerns. 34% of alumni agree about the same. About 11% of respondents disagree or strongly disagree or strongly disagree. 22% of alumni are neutral about the question. The cooperation of faculty members towards students and its acknowledgement by the committee. The cooperation of the Administration staff towards students and its acknowledgement by the majority of students was appreciated by the committee. The committee, however, decided to apprise the Administration Department with the feedback given by the students along with the suggestion to take appropriate measures in	5	33% of alumni strongly agree that the	The committee decided to undete our forult.
proved relevant to their job/current profession/start-up. 33% of alumni agree about the same. About 8% of respondents disagree or strongly disagree. 25% of students are neutral about the question. 6 63% of alumni strongly agree that the faculty members were cooperative about academic support and overall development. 27% of alumni agree about the same. About 3% of respondents disagree or strongly disagree. 7% of students are neutral about the question. 7 33% of alumni strongly agree that the administration has been responsive to their queries and concerns. 34% of alumni agree about the same. About 11% of respondents disagree or strongly disagree or strongly disagree. 22% of alumni are neutral about the question. The cooperation of faculty members towards students and its acknowledgement by the committee. The cooperation of the Administration staff towards students and its acknowledgement by the majority of students was appreciated by the committee. The committee, however, decided to apprise the Administration Department with the feedback given by the students along with the suggestion to take appropriate measures in		knowledge they gained during their study	members associated with the organization of
profession/start-up. 33% of alumni agree about the same. About 8% of respondents disagree or strongly disagree. 25% of students are neutral about the question. 6 63% of alumni strongly agree that the faculty members were cooperative about academic support and overall development. 27% of alumni agree about the same. About 3% of respondents disagree or strongly disagree. 7% of students are neutral about the question. 7 33% of alumni strongly agree that the administration has been responsive to their queries and concerns. 34% of alumni agree about the same. About 11% of respondents disagree or strongly disagree. 22% of alumni are neutral about the question. The cooperation of faculty members towards students and its acknowledgement by the committee. The cooperation of the Administration staff towards students and its acknowledgement by the majority of students was appreciated by the committee. The committee, however, decided to apprise the Administration Department with the feedback given by the students along with the suggestion to take appropriate measures in			various ADD ON courses and suitably include
about the same. About 8% of respondents disagree or strongly disagree. 25% of students are neutral about the question. 6 63% of alumni strongly agree that the faculty members were cooperative about academic support and overall development. 27% of alumni agree about the same. About 3% of respondents disagree or strongly disagree. 7% of students are neutral about the question. 7 33% of alumni strongly agree that the administration has been responsive to their queries and concerns. 34% of alumni agree about the same. About 11% of respondents disagree or strongly disagree. 22% of alumni are neutral about the question. The cooperation of faculty members towards students and its acknowledgement by the committee. The cooperation of the Administration staff towards students and its acknowledgement by the majority of students was appreciated by the committee. The committee, however, decided to apprise the Administration Department with the feedback given by the students along with the suggestion to take appropriate measures in			courses which can take care of this aspect.
students are neutral about the question. 6 63% of alumni strongly agree that the faculty members were cooperative about academic support and overall development. 27% of alumni agree about the same. About 3% of respondents disagree or strongly disagree. 7% of students are neutral about the question. 7 33% of alumni strongly agree that the administration has been responsive to their queries and concerns. 34% of alumni agree about the same. About 11% of respondents disagree or strongly disagree. 22% of alumni are neutral about the question. The cooperation of faculty members towards students and its acknowledgement by the committee. The cooperation of the Administration staff towards students and its acknowledgement by the majority of students was appreciated by the committee. The committee, however, decided to apprise the Administration Department with the feedback given by the students along with the suggestion to take appropriate measures in		about the same. About 8% of respondents	
6 63% of alumni strongly agree that the faculty members were cooperative about academic support and overall development. 27% of alumni agree about the same. About 3% of respondents disagree or strongly disagree. 7% of students are neutral about the question. 7 33% of alumni strongly agree that the administration has been responsive to their queries and concerns. 34% of alumni agree about the same. About 11% of respondents disagree or strongly disagree. 22% of alumni are neutral about the question. The cooperation of faculty members towards students and its acknowledgement by the committee. The cooperation of students was appreciated by the towards students and its acknowledgement by the majority of students was appreciated by the committee. The committee, however, decided to apprise the Administration Department with the feedback given by the students along with the suggestion to take appropriate measures in			
faculty members were cooperative about academic support and overall development. 27% of alumni agree about the same. About 3% of respondents disagree or strongly disagree. 7% of students are neutral about the question. The cooperation of students was appreciated by the committee. The cooperation of the Administration staff towards students and its acknowledgement by the majority of students was appreciated by the committee. The cooperation of the Administration staff towards students and its acknowledgement by the majority of students was appreciated by the committee. The cooperation of the Administration staff towards students and its acknowledgement by the majority of students was appreciated by the committee. The cooperation of the Administration staff towards students and its acknowledgement by the committee.			
academic support and overall development. 27% of alumni agree about the same. About 3% of respondents disagree or strongly disagree. 7% of students are neutral about the question. The cooperation of the Administration staff towards students and its acknowledgement by the alumni agree about the same. About 11% of respondents disagree or strongly disagree. 22% of alumni are neutral about the question. The cooperation of the Administration staff towards students and its acknowledgement by the majority of students was appreciated by the committee. The cooperation of the Administration staff towards students and its acknowledgement by the majority of students was appreciated by the committee.	6		
development. 27% of alumni agree about the same. About 3% of respondents disagree or strongly disagree. 7% of students are neutral about the question. The cooperation of the Administration staff towards students and its acknowledgement by the majority of students was appreciated by the committee. The committee, however, decided to apprise the Administration Department with the feedback given by the students along with the suggestion to take appropriate measures in			
the same. About 3% of respondents disagree or strongly disagree. 7% of students are neutral about the question. 7 33% of alumni strongly agree that the administration has been responsive to their queries and concerns. 34% of alumni agree about the same. About 11% of respondents disagree or strongly disagree. 22% of alumni are neutral about the question. The cooperation of the Administration staff towards students and its acknowledgement by the majority of students was appreciated by the committee. The committee, however, decided to apprise the Administration Department with the feedback given by the students along with the suggestion to take appropriate measures in		1.1	
disagree or strongly disagree. 7% of students are neutral about the question. 7 33% of alumni strongly agree that the administration has been responsive to their queries and concerns. 34% of alumni agree about the same. About 11% of respondents disagree or strongly disagree. 22% of alumni are neutral about the question. The cooperation of the Administration staff towards students and its acknowledgement by the majority of students was appreciated by the committee. The committee, however, decided to apprise the Administration Department with the feedback given by the students along with the suggestion to take appropriate measures in			committee.
students are neutral about the question. 7 33% of alumni strongly agree that the administration has been responsive to their queries and concerns. 34% of alumni agree about the same. About 11% of respondents disagree or strongly disagree. 22% of alumni are neutral about the question. The cooperation of the Administration staff towards students and its acknowledgement by the majority of students was appreciated by the committee. The committee, however, decided to apprise the Administration Department with the feedback given by the students along with the suggestion to take appropriate measures in			
33% of alumni strongly agree that the administration has been responsive to their queries and concerns. 34% of alumni agree about the same. About 11% of respondents disagree or strongly disagree. 22% of alumni are neutral about the question. The cooperation of the Administration staff towards students and its acknowledgement by the majority of students was appreciated by the committee. The committee, however, decided to apprise the Administration Department with the feedback given by the students along with the suggestion to take appropriate measures in			
administration has been responsive to their queries and concerns. 34% of alumni agree about the same. About 11% of respondents disagree or strongly disagree. 22% of alumni are neutral about the question. towards students and its acknowledgement by the majority of students was appreciated by the committee. The committee, however, decided to apprise the Administration Department with the feedback given by the students along with the suggestion to take appropriate measures in	7		The cooperation of the Administration staff
their queries and concerns. 34% of alumni agree about the same. About 11% of respondents disagree or strongly disagree. 22% of alumni are neutral about the question. the majority of students was appreciated by the committee. The committee, however, decided to apprise the Administration Department with the feedback given by the students along with the suggestion to take appropriate measures in		administration has been responsive to	towards students and its acknowledgement by
of respondents disagree or strongly disagree. 22% of alumni are neutral about the question. to apprise the Administration Department with the feedback given by the students along with the suggestion to take appropriate measures in			the majority of students was appreciated by the
disagree. 22% of alumni are neutral about the feedback given by the students along with the question.	7		committee. The committee, however, decided
the question. the suggestion to take appropriate measures in	2		
	7		
improving their function - 1 - 1 - 1 - 1 - 1	-	the question.	
improving their functioning towards students. 8 41% of alumni would be strongly The intent of a large proportion of Alumni	8	41% of alumni would be strongly	
interested in delivering a guest lecture/a towards their involvement as Guest	, ,		
special talk, or in conducting a lectures/special talks was taken on record and			



NAAC ACCREDITED
Approved by AICTE &
Affiliated to MAKAUT & WBSCIE College Code 241

2033-2437-9913 Example Fax: 033-2437-9913 info@svist.org

@ www.svist.org

	motivational session for their juniors. 22% of alumni agree about the same. About 14% of respondents disagree or strongly disagree. 24% of alumni are neutral about the question.	the committee decided to apprise all faculty members to consider the same for the events due to be conducted in future.
9	60% of alumni would strongly recommend their friends or relatives for enrolment. 28% of alumni agree about the same. About 3% of respondents disagree or strongly disagree. 9% of alumni are neutral about the question.	The opinion of Alumni regarding college was appreciated and the committee decided to initiate further steps towards curriculum enrichment and personality development of students by way of organizing seminars/workshops/experiential and participative learning/capacity building programs, etc.
10	Need for improvement in placement services.	Job Fair to be organized by the college on its campus regularly
11	More exposure to field visits in the curriculum	Formal instructions will be circulated to all departments through competent authority for addressing the issue and they will be encouraged to have more field visits as a part of their curriculum.
12	Evidence-based practical demonstration	Formal instructions will be circulated to all departments through competent authority for addressing the issue and they will be encouraged to do the needful.

IQAC Members Present and Signature:

Name	Signature
Dr. Sonali Ghosh – Principal, Chairperson	Sylvoh
Dr. Anindya Sundar Das, IQAC Coordinator, ECE Dept.	Associ
Dr. Nandan Gupta, Managing Trustee	Nandan Gupta
Dr. Suman Das, HOD ME Dept.	SP
Dr. Manasi Mukhopadhyay, HOD Chemistry Dept.	(Jul)
Dr. Pinak Pani Nath, HOD Physics Dept.	1
Mr. Pradipta Roy, HOD CSE Dept.	Spert
Mr. Samrat Paul, HOD EEE Dept.	St
Mr. Sheershendu Bhattacharya, HOD ECE Dept.	Sol
Mr. Debayan Chakraborty, HOD Eng. & HU	Ø.c
Mr. Samik Banerjee, HOD CE Dept.	Sant
Dr. Kabita Sarkar, HOD Mathematics Dept.	Burn
Dr. Somnath Das, ME Dept.	Somath 50 a



NAAC ACCREDITED
Approved by AICTE &
Affiliated to MAKAUT & WBSCTE College Code : 241

n 033-2437-9913 n Fax: 033-2437-9913 n info@evist.org @ www.svist.org

Mr. Amitabha Gupta, HOD MBA Dept.	Can
Mr. Tapas Bandhopadhay, G.M. T&P Cell	Topis Bartforthy
Mr. Somnath Roy, General Manager	Jeon /
Mr. Tanmoy Roy, Director & Founder, M/S Romas Electro Engineering Pvt. Ltd.	for
Mrs. Manasi Saha, Owner & Founder, Macaws InfoTech.	M.
Mr. Sumit Kar, Software Engineer at Cisco System India Pvt. Ltd, Alumni	Shiri
Mr. Debargha Ganguly, CSE 4 th Year Student	D. Ganguly

Swami Vivekananda Institute Of Science & Technology

Action Taken Report for NAAC Criterion 1: Curricular Aspects 2021-2022

Introduction: The institution conducted a comprehensive self-assessment as part of the NAAC accreditation process. The focus of Criterion 1 was on Curricular Aspects, and the evaluation provided valuable insights for improvement.

Curriculum Review:

A thorough review of existing curricula was conducted, taking into consideration the recommendations from NAAC. Identified areas of improvement in alignment with industry trends and academic advancements.

Stakeholder Involvement:

Engaged with faculty, students, and industry experts to gather diverse perspectives on the curriculum. Conducted workshops and feedback sessions to incorporate valuable inputs.

Interdisciplinary Approach:

Introduced interdisciplinary components in various courses to enhance the holistic development of students.

Established a committee to oversee the implementation of interdisciplinary elements.

Skill Enhancement Programs:

Developed skill enhancement programs to address gaps identified in the curricular aspects. Collaborated with industry partners for real-world skill integration.

Technology Integration:

Implemented technology-driven teaching-learning methodologies to keep the curriculum relevant and up-to-date. Provided faculty training on utilizing modern educational technologies.

Monitoring and Evaluation:

Established a continuous monitoring system to track the effectiveness of the implemented changes. Conducted periodic reviews and sought feedback from stakeholders to ensure ongoing improvement.

Summary of Academic Performance Evaluation Findings:

Action Taken:

1. Student Engagement Programs:

Feedback suggested the need for more opportunities for academic and extracurricular engagement to foster a sense of community and personal growth. As remedial measures, variety of student engagement programs, including academic clubs, research symposiums, and industry mentorship programs to promote student involvement and holistic development were introduced. Some sample pictures are given below for ready references.







2. Tutoring and Remedial Support:

Feedback suggested the need for additional academic support particularly in subjects where they were struggling. With the help of institute's unique mentoring support system, needs of different students were categorized and they were eventually groupified. Accordingly, different faculty members were identified and bestowed with the responsibility of catering to the needs of each individual group. Established tutoring programs to provide personalized academic assistance and support to students, including remedial workshops and study groups.





Funcipal
Swam! Vivektnanda facilitate of
Science & T. disclos /
Dakada Gute de sur
P.S. Son ver a katter 145



3. **Faculty Feedback**: Faculty Feedback indicated areas where the additional support and resources were needed to enhance teaching effectiveness and student engagement. Also, many faculties had a keen urge to upgrade their skills and technical knowledge. Consequently, many faculties participated in and successfully completed Faculty Development Programs (FDPs).

CERTIFICATE

OF PARTICIPATION



This is to certify that Ms. DIVYA RAO has actively

participated in the 5 days FDP from 16th November 2021

to 20th November 2021 organised by

SWAMI VIVEKANANDA INSTITUTE OF

SCIENCE & TECHNOLOGY

Dr. Sonali Ghosh Principal, SVIST



This is to certify that **Dr. SOMNATH DAS** has actively part icipated in the 5 days FDP from 16th November 2021

to 20th November 2021 organised by

SWAMI VIVEKANANDA INSTITUTE OF

SCIENCE & TECHNOLOGY Schosh

> Dr. Sonali Ghosh Principal, SVIST

CERTIFICATE OF PARTICIPATION



This is to certify that **Dr. SOURAV DEBNATH** has actively part icipated in the 5 days FDP from 16th November 2021

20th November 2021 organised by

SWAMI VIVEKANANDA INSTITUTE OF

SCIENCE & TECHNOLOGY School

Dr. Sonali Ghosh

Principal, SVIST

Swami Vireksnaade bestiede of



This is to certify that **Mr. DEVRAJ GHOSH** has actively part iclpated in the 5 days FDP from 16th November 2021

to 20th November 2021 organised by

SWAMI VIVEKANANDA INSTITUTE OF

SCIENCE & TECHNOLOGY Schosh

> Dr. Sonali Ghosh Principal, SVIST

Conclusion: The institution remains committed to enhancing the curricular aspects in alignment with NAAC guidelines. The Action Taken Report reflects the proactive measures undertaken to address the recommendations, fostering continuous improvement. We are steadfast in our commitment to addressing the identified challenges and elevating the academic performance of our institution. The proactive actions taken and those planned reflect our dedication to fostering a supportive learning environment conducive to student success and academic excellence. By continually refining our approaches and embracing innovative solutions, we aim to empower our students to thrive and excel in their educational pursuits.



NAAC ACCREDITED Approved by AICTE & Affiliated to MAKAUT & WBSCTE College Code: 241

2 033-2437-9913 ₱ Fax: 033-2437-9913

info@svist.org www.svist.org

FEEDBACK ANALYSIS AND ACTION TAKEN REPORT FOR THE ACADEMIC **YEAR 2020 – 21**

Alumni feedback analysis: 2020-2021

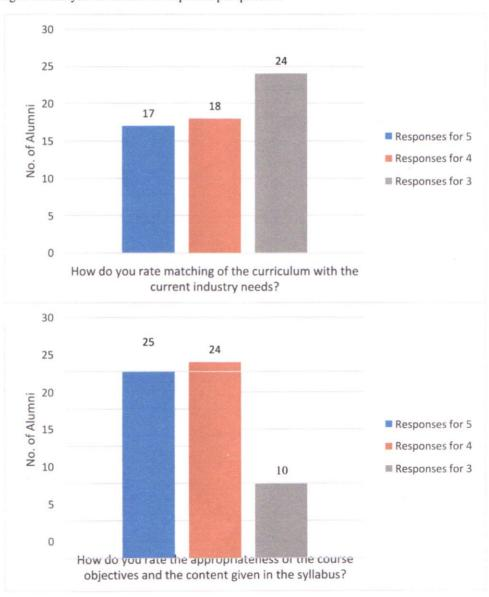
Academic Performance Feedback

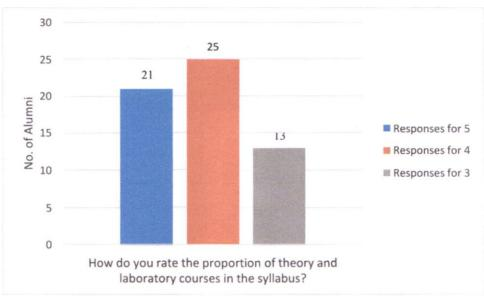
Introduction

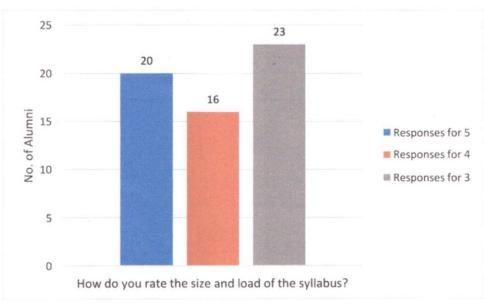
The IQAC team of the institution has collected feedback from the alumni as part of quality monitoring and quality assurance practices implemented in the institution. Feedback is usually collected during the Alumni meet held every year. The feedback link is also available in the website and alumni are encouraged to fill in the feedback form.

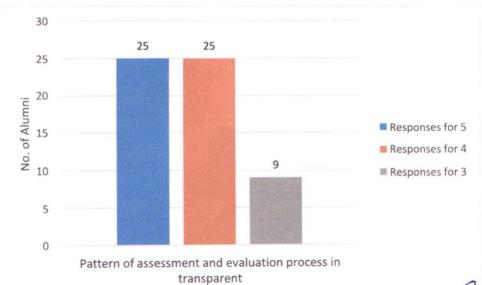
The data so collected by using an online software is also analyzed by the software and the result is reviewed by the IQAC team. Recommendations are prepared and forwarded to the management. Actiontaken report is also prepared for follow up actions.

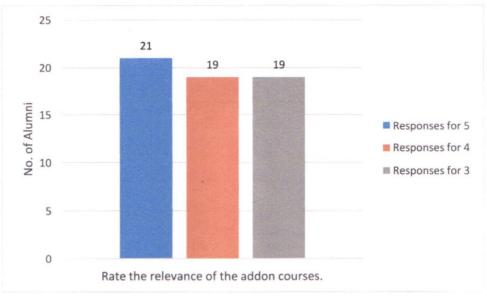
The following is the analysis of number of responses per question.

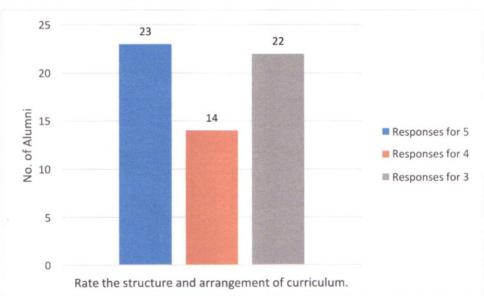












Average score

The IQAC team has also analyzed the overall responses and the average score per question. In order to achieve this, responses for each question were collected in a scale of 1-5, with 5 being the most favourable and 1 being least favourable. The average score was calculated over total responses collected over time forall the programs and it was analyzed by using the software.

Recommendations are prepared and forwarded to the management. Action taken report is also prepareddepartment wise for follow up actions.

The following is the analysis of average score per question.

How do you rate matching of the curriculum with the current industry needs? Average Score 3.881 How do you rate the appropriateness of the course objectives and the content given in the syllabus? Average Score 4.254

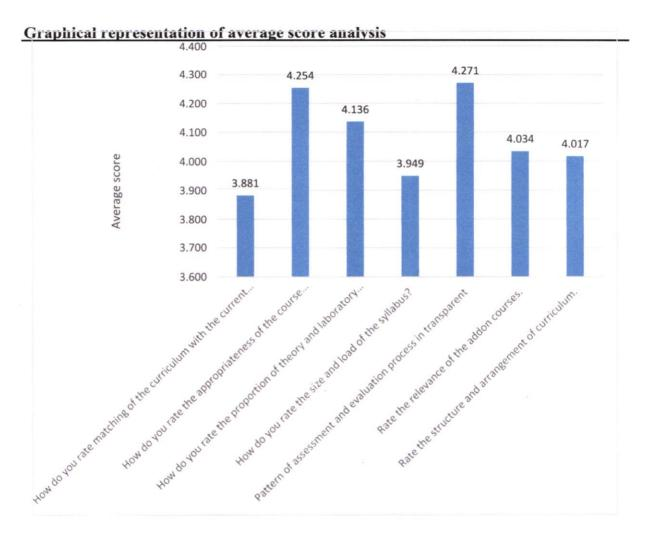
How do you rate the proportion of theory and laboratory courses in the syllabus? *Average Score 4.136*

How do you rate the size and load of the syllabus? *Average Score 3.949*

Pattern of assessment and evaluation process in transparent. Average Score 4.271

Rate the relevance of the addon courses. *Average*Score 4.034

Rate the structure and arrangement of curriculum. Average Score 4.017



Conclusion

Feedback analysis and action taken report is a regular quality monitoring and quality assurance activity of the IQAC team of the institution. Feedback is collected during alumni meet and reports are analyzed. Therecommendations are also reviewed and appropriate actions are taken. The actions taken are noted in the IQAC Annual Quality Assurance Report and submitted in the yearly reports.

In case there is any recommendation that requires detailed planning and effort to implement, the same is noted in the Plan of Action of IQAC for the subsequent year in the AQAR. The activities are monitored and outcome is mentioned in the Actions Taken in the next year AQAR.

Alumni feedback analysis: 2020-2021

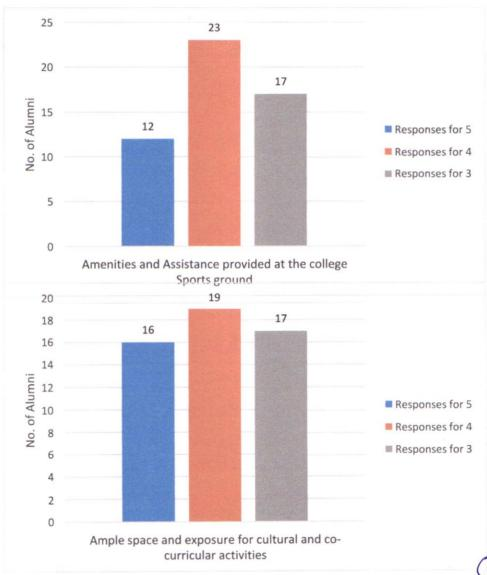
Institution Ambience Feedback

Introduction

The IQAC team of the institution has collected feedback from the alumni as part of quality monitoring and quality asssurance practices implemented in the institution. Feedback is usually collected during the Alumni meet held every year. The feedback link is also available in the website and alumni are encouraged to fill in the feedback form.

The data so collected by using an online software is also analyzed by the software and the result is reviewed by the IQAC team. Recommendations are prepared and forwarded to the management. Actiontaken report is also prepared for follow up actions.

The following is the analysis of number of responses per question.



Principal Institute of

Principal Institute of

Vivekenanda Institute of

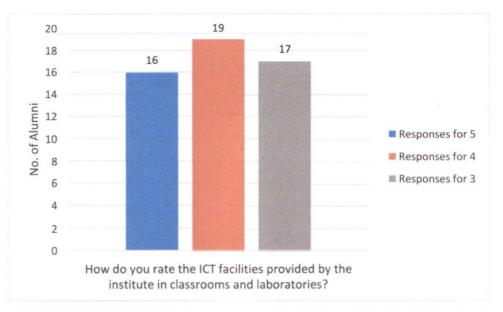
Science & Technology

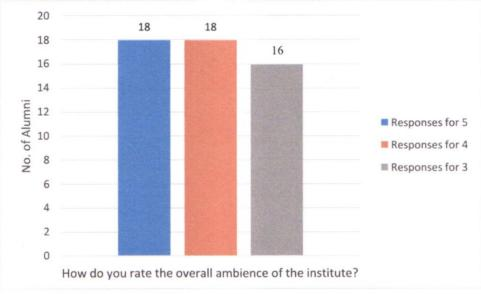
Dakshin Gobindapur

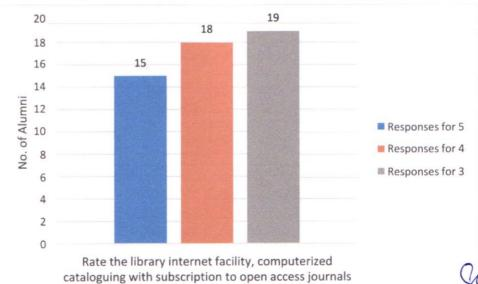
Dakshin Gobindapur

Science Science Robindapur

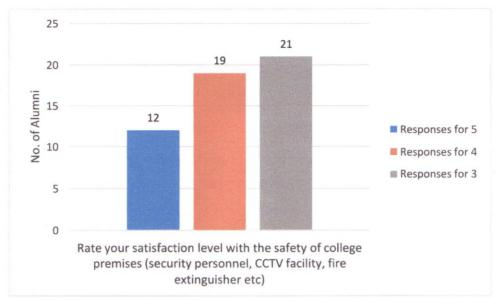
Science Ro

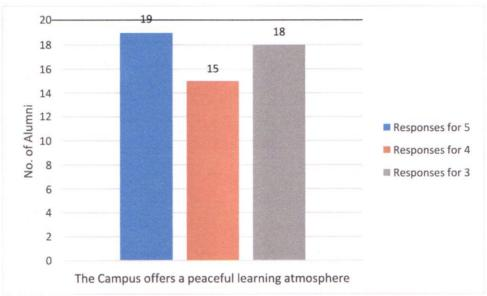






Principal Institute of
Swami Vivekananda Institute of
Science & Technology
Dakshin Gobindapur
Dakshin Kolkata-145
P.S.: Sonarpur,





Swami science of gotindapur sussens of gotindapur science of gotin

Average score

The IQAC team has also analyzed the overall responses and the average score per question. In order to achieve this, responses for each question was collected in a scale of 1-5, with 5 being the most favorable and 1 being least favorable. The average score was calculated over total responses collected over time forall the programs and it was analyzed by using the software.

Recommendations are prepared and forwarded to the management. Action taken report is also prepareddepartment wise for follow up actions.

The following is the analysis of average score per question.

Amenities and Assistance provided at the college Sports ground *Average Score 3.904*

Ample space and exposure for cultural and co-curricular activities *Average Score 3.981* How do you rate the ICT facilities provided by the institute in classrooms and laboratories? Average Score 3.981

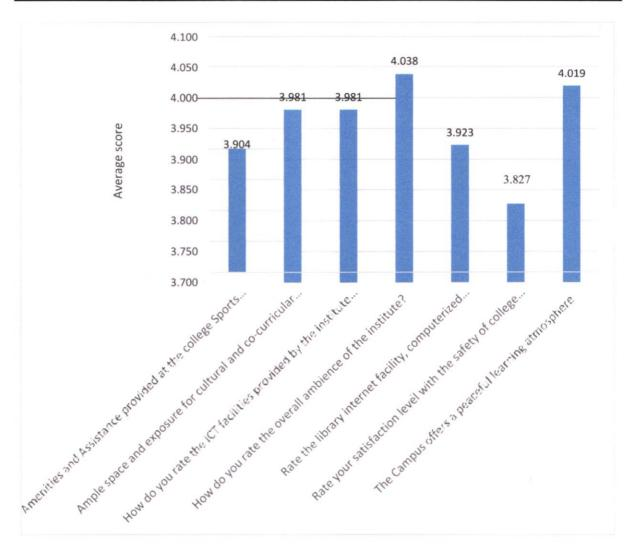
How do you rate the overall ambience of the institute? *Average Score 4.038*

Rate the library internet facility, computerized cataloguing with subscription to open access journals Average Score 3.923 Rate your satisfaction level with the safety of college premises (security personnel, CCTV facility, fire extinguisher etc) Average Score 3.827

The Campus offers a peaceful learning atmosphere *Average*Score 4.019

Principal
Principal
Principal
Swami Vivekananda Institute of
Science & Technology
Dakshin Gobindapur
Dakshin Kolkata-145
P.S. Sonarpur, Kolkata-145

Graphical representation of average score analysis



Conclusion

Feedback analysis and action taken report is a regular quality monitoring and quality assurance activity of the IQAC team of the institution. Feedback is collected during alumni meet and reports are analyzed. Therecommendations are also reviewed and appropriate actions are taken. The actions taken are noted in the IQAC Annual Quality Assurance Report and submitted in the yearly reports.

In case there is any recommendation that requires detailed planning and effort to implement, the same is noted in the Plan of Action of IQAC for the subsequent year in the AQAR. The activities are monitored and outcome is mentioned in the Actions Taken in the next year AQAR.

Swam Science & Copindapur As Copindapur Science & Copindapur Kolkata: 45

Curriculum feedback analysis of Students: 2020-2021

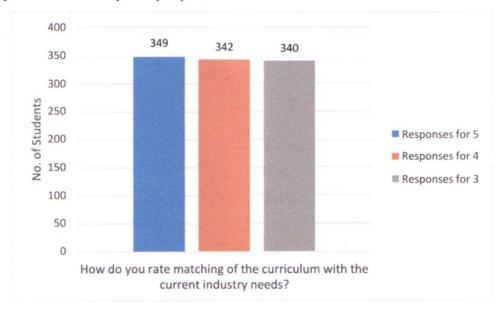
Academic Performance Feedback

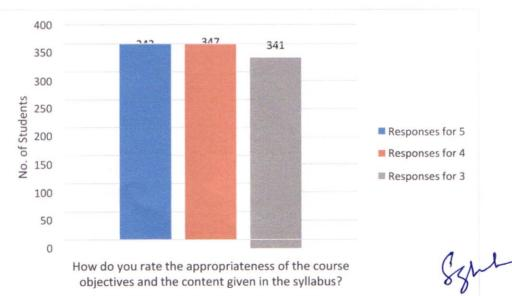
Introduction

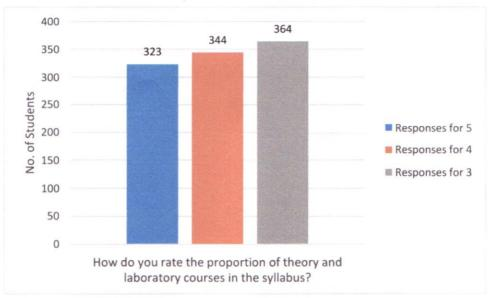
The IQAC team of the institution has collected feedback on curriculum from students as part of quality monitoring and quality assurance practices implemented in the institution. Feedback is usually collectedduring the academic session. The feedback link is also available in the website and all students are encouraged to fill in the feedback form.

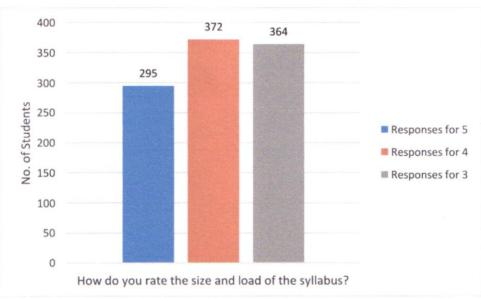
The data so collected by using an online software is also analyzed by the software and the result is reviewed by the IQAC team. Recommendations are prepared and forwarded to the management. Actiontaken report is also prepared department wise for follow up actions.

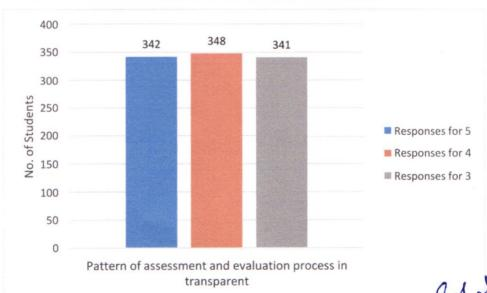
The analysis report is forwarded to the management which is in turn forwarded to relevant stakeholders. The following is the analysis of number of responses per question.

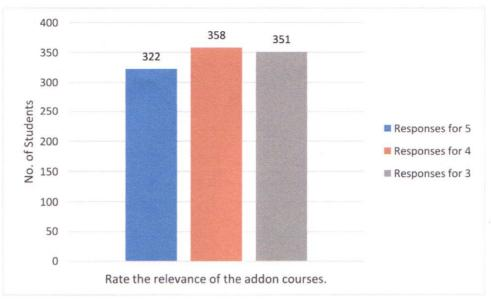


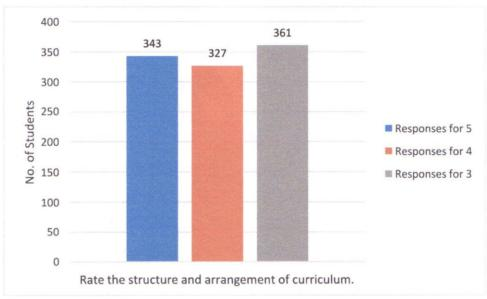












Average score

The IQAC team has also analyzed the overall responses and the average score per question. In order to achieve this, responses for each question were collected in a scale of 1-5, with 5 being the most favorable and 1 being least favorable. The average score was calculated over total responses collected over time forall the programs and it was analyzed by using the software.

Recommendations are prepared and forwarded to the management. Action taken report is also prepareddepartment wise for follow up actions.

The following is the analysis of average score per question.

How do you rate matching of the curriculum with the current industry needs? Average Score 4.009 How do you rate the appropriateness of the course objectives and the content given in the syllabus? *Average*Score 4.002

How do you rate the proportion of theory and laboratory courses in the syllabus? Average Score 3.960

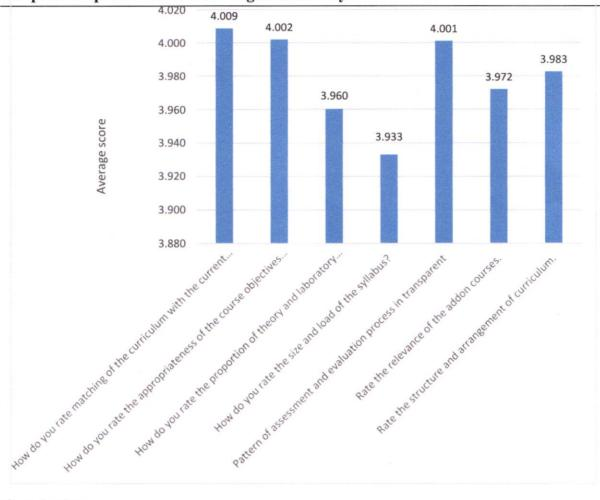
How do you rate the size and load of the syllabus? *Average Score 3.933*

Pattern of assessment and evaluation process in transparent. Average Score 4.001

Rate the relevance of the addon courses. *Average Score 3.972*

Rate the structure and arrangement of curriculum. Average Score 3.983





Conclusion

Feedback analysis and action taken report is a regular quality monitoring and quality assurance activity of the IQAC team of the institution. Feedback is collected during the academic session and reports are analyzed. The recommendations are also reviewed and appropriate actions are taken. The actions taken noted in the IQAC Annual Quality Assurance Report and submitted in the yearly reports.

In case there is any recommendation that requires detailed planning and effort to implement, the same is noted in the Plan of Action of IQAC for the subsequent year in the AQAR. The activities are monitored and outcome is mentioned in the Actions Taken in the next year AQAR.

Curriculum feedback analysis of Students: 2020-2021

Institution Ambience Feedback

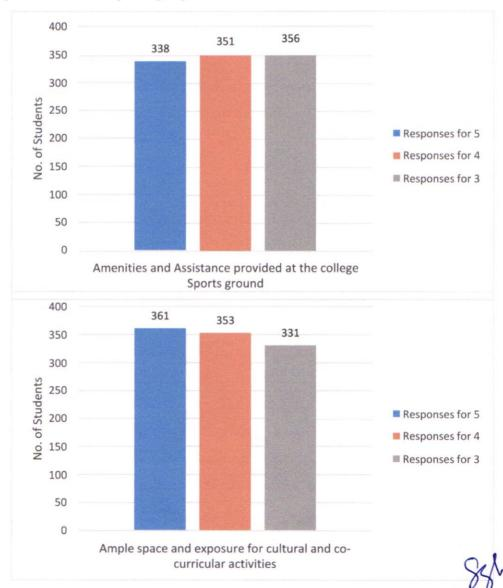
Introduction

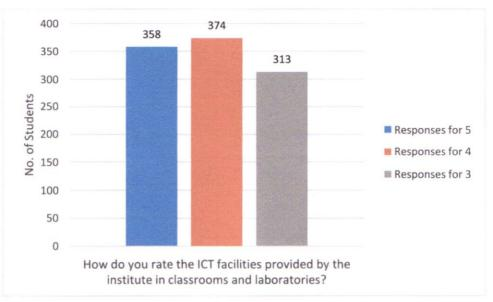
The IQAC team of the institution has collected feedback on curriculum from students as part of quality monitoring and quality assurance practices implemented in the institution. Feedback is usually collectedduring the academic session. The feedback link is also available in the website and all students are encouraged to fill in the feedback form.

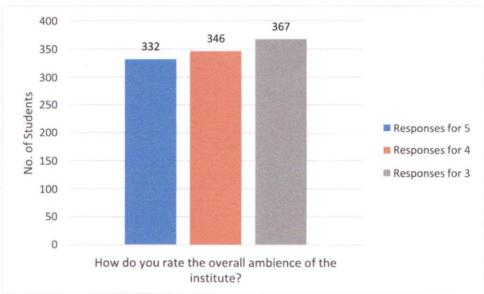
The data so collected by using an online software is also analyzed by the software and the result is reviewed by the IQAC team. Recommendations are prepared and forwarded to the management. Actiontaken report is also prepared department wise for follow up actions.

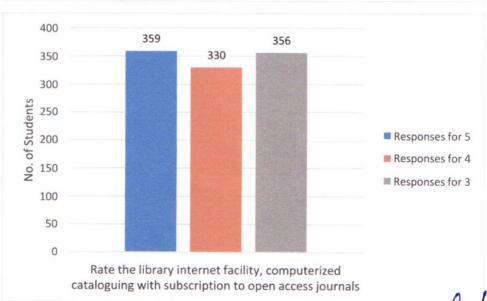
The analysis report is forwarded to the management which is in turn forwarded to relevant stakeholders. The following

is the analysis of number of responses per question.

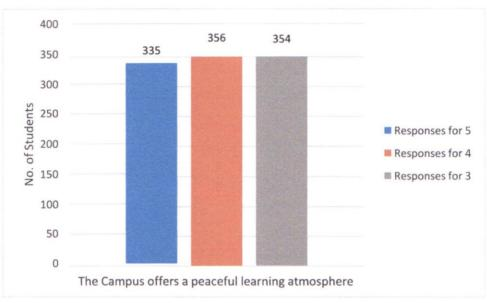












Average score

The IQAC team has also analyzed the overall responses and the average score per question. In order to achieve this, responses for each question were collected in a scale of 1-5, with 5 being the most favorable and 1 being least favorable. The average score was calculated over total responses collected over time forall the programs and it was analyzed by using the software.

Recommendations are prepared and forwarded to the management. Action taken report is also prepareddepartment wise for follow up actions.

The following is the analysis of average score per question.

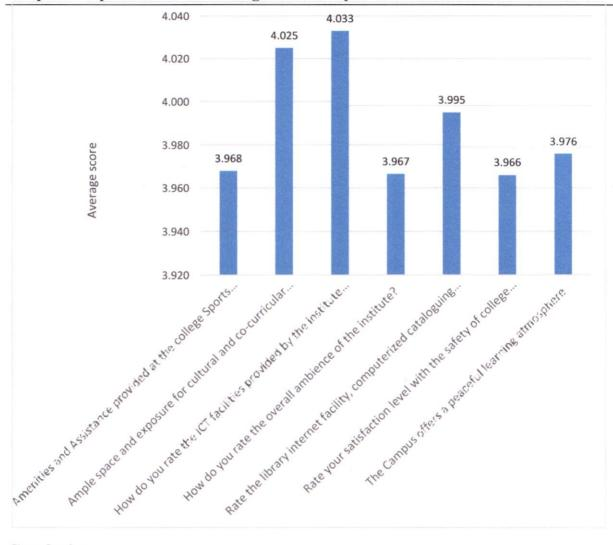
Amenities and Assistance provided at the college Sports ground Average Score 3.968 Ample space and exposure for cultural and co-curricular activities *Average Score 4.025* How do you rate the ICT facilities provided by the institute in classrooms and laboratories? Average Score 4.033

How do you rate the overall ambience of the institute? *Average Score 3.967*

Rate the library internet facility, computerized cataloguing with subscription to open access journals Average Score 3.995 Rate your satisfaction level with the safety of college premises (security personnel, CCTV facility, fire extinguisher etc) Average Score 3.966

The Campus offers a peaceful learning atmosphere *Average*Score 3.976

Graphical representation of average score analysis



Conclusion

Feedback analysis and action taken report is a regular quality monitoring and quality assurance activity of the IQAC team of the institution. Feedback is collected during the academic session and reports are analyzed. The recommendations are also reviewed and appropriate actions are taken. The actions taken noted in the IQAC Annual Quality Assurance Report and submitted in the yearly reports.

In case there is any recommendation that requires detailed planning and effort to implement, the same is noted in the Plan of Action of IQAC for the subsequent year in the AQAR. The activities are monitored and outcome is mentioned in the Actions Taken in the next year AQAR.

Faculty feedback analysis: 2020-2021

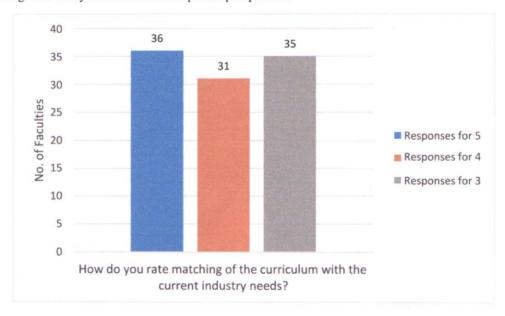
Academic Performance Feedback

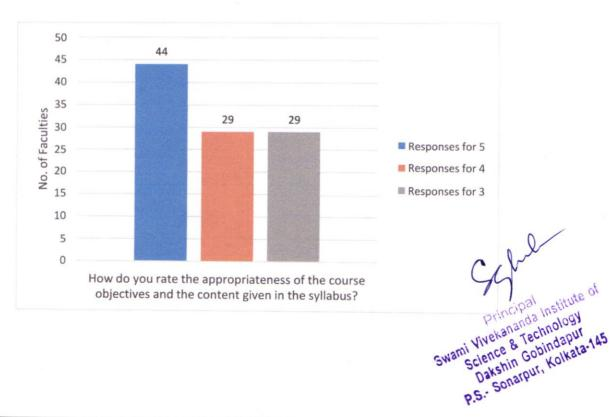
Introduction

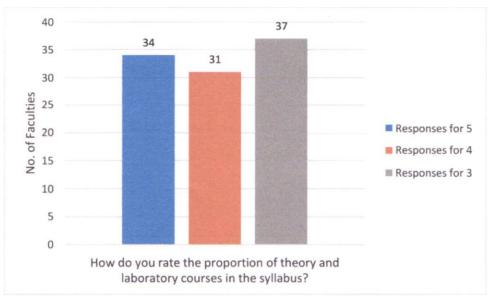
The IQAC team of the institution has collected feedback from the faculties as part of quality monitoring and quality assurance practices implemented in the institution. Feedback is collected during the academicsession. The feedback link is also available in the website and faculties are encouraged to fill in the feedback form.

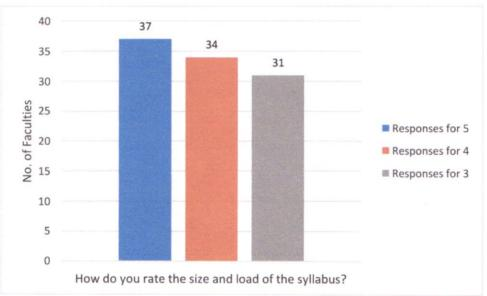
The data so collected by using an online software is also analyzed by the software and the result is reviewed by the IQAC team. Recommendations are prepared and forwarded to the management. Actiontaken report is also prepared department wise for follow up actions.

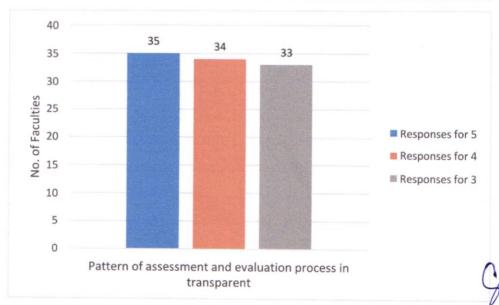
The following is the analysis of number of responses per question.

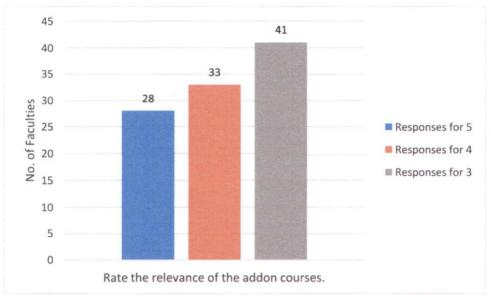


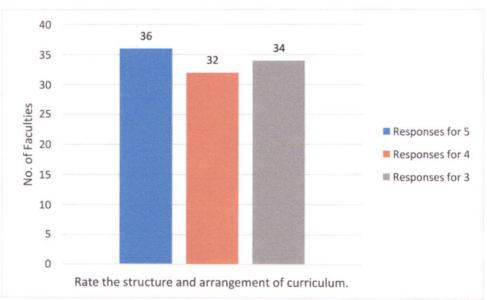












Principal Institute of
Swami Vivekananda Institute of
Science & Technology
Dakshin Gobindapur
Dakshin Kolkata-145
P.S. Sonarpur, Kolkata-145

Average score

The IQAC team has also analyzed the overall responses and the average score per question. In order to achieve this, responses for each question were collected in a scale of 1-5, with 5 being the most favorable and 1 being least favorable. The average score was calculated over total responses collected over time forall the programs and it was analyzed by using the software.

Recommendations are prepared and forwarded to the management. Action taken report is also prepareddepartment wise for follow up actions.

The following is the analysis of average score per question.

How do you rate matching of the curriculum with the current industry needs? Average Score 4.010 How do you rate the appropriateness of the course objectives and the content given in the syllabus? *Average Score 4.147*

How do you rate the proportion of theory and laboratory courses in the syllabus? Average Score 3.971

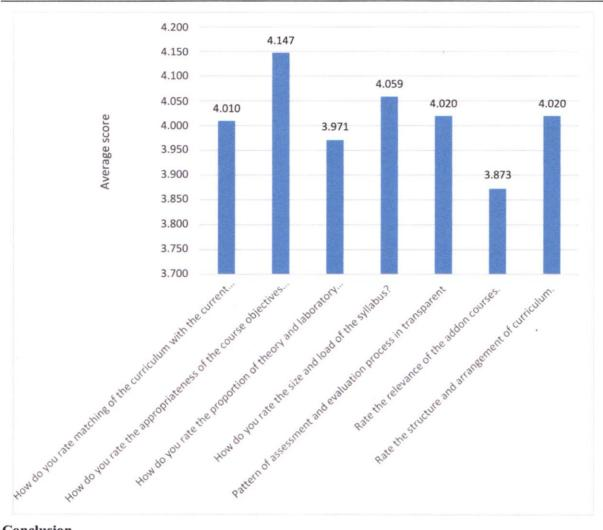
How do you rate the size and load of the syllabus? Average Score 4.059

Pattern of assessment and evaluation process in transparent. Average Score 4.02 Rate the relevance of the addon courses. *Average Score 3.873*

Rate the structure and arrangement of curriculum.

Average Score 4.02

Graphical representation of average score analysis



Conclusion

Feedback analysis and action taken report is a regular quality monitoring and quality assurance activity of the IQAC team of the institution. Feedback is collected during the academic session and reports are analyzed. The recommendations are also reviewed and appropriate actions are taken. The actions taken are noted in the IQAC Annual Quality Assurance Report and submitted in the yearly reports.

In case there is any recommendation that requires detailed planning and effort to implement, the same is noted in the Plan of Action of IQAC for the subsequent year in the AQAR. The activities are monitored and outcome is mentioned in the Actions Taken in the next year AQAR.

Faculty feedback analysis: 2020-2021

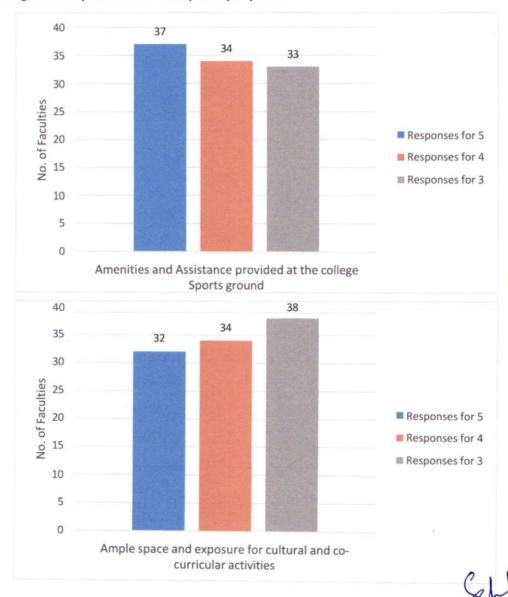
Institution Ambience Feedback

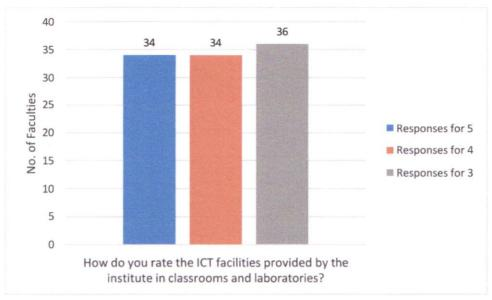
Introduction

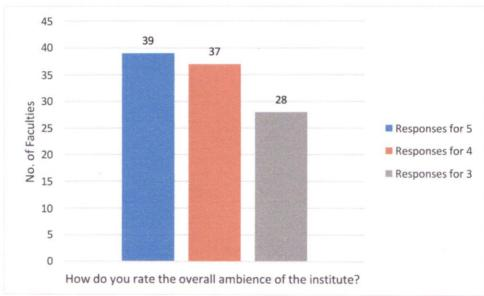
The IQAC team of the institution has collected feedback from the faculties as part of quality monitoring and quality assurance practices implemented in the institution. Feedback is usually collected during the academic session. The feedback link is also available in the website and faculties are encouraged to fill in the feedback form.

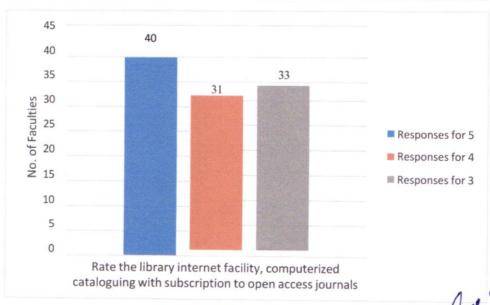
The data so collected by using an online software is also analyzed by the software and the result is reviewed by the IQAC team. Recommendations are prepared and forwarded to the management. Action taken report is also prepared department wise for follow up actions.

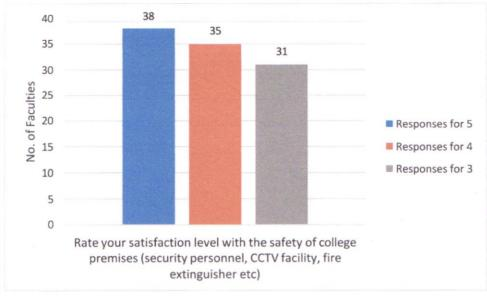
The following is the analysis of number of responses per question.

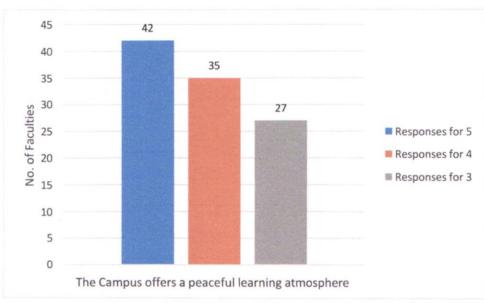












Average score

The IQAC team has also analyzed the overall responses and the average score per question. In order to achieve this, responses for each question was collected in a scale of 1-5, with 5 being the most favorable and 1 being least favorable. The average score was calculated over total responses collected over time for all the programs and it was analyzed by using the software.

Recommendations are prepared and forwarded to the management. Action taken report is also prepared department wise for follow up actions.

The following is the analysis of average score per question.

Amenities and Assistance provided at the college Sports ground *Average Score 4.038*

Ample space and exposure for cultural and co-curricular activities *Average Score 3.942* How do you rate the ICT facilities provided by the institute in classrooms and laboratories? Average Score 3.981

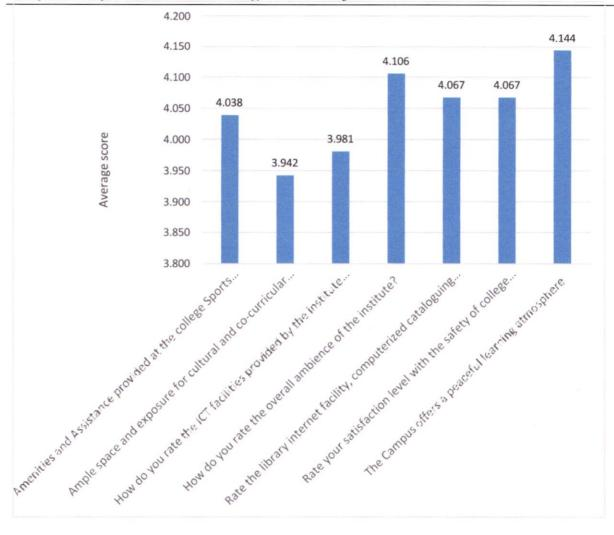
How do you rate the overall ambience of the institute?

Average Score 4.106

Rate the library internet facility, computerized cataloguing with subscription to open access journals Average Score 4.067 Rate your satisfaction level with the safety of college premises (security personnel, CCTV facility, fire extinguisher etc) *Average Score* 4.067

The Campus offers a peaceful learning atmosphere Average Score 4.114

Graphical representation of average score analysis



Conclusion

Feedback analysis and action taken report is a regular quality monitoring and quality assurance activity of the IQAC team of the institution. Feedback is collected during the academic session and reports are analyzed. The recommendations are also reviewed and appropriate actions are taken. The actions taken are noted in the IQAC Annual Quality Assurance Report and submitted in the yearly reports.

In case there is any recommendation that requires detailed planning and effort to implement, the same is noted in the Plan of Action of IQAC for the subsequent year in the AQAR. The activities are monitored and outcome is mentioned in the Actions Taken in the next year AQAR.

Swami Vivekananda Institute Of Science & Technology

Action Taken Report for NAAC Criterion 1: Curricular Aspects 2020-2021

Introduction: The institution conducted a comprehensive self-assessment as part of the NAAC accreditation process. The focus of Criterion 1 was on Curricular Aspects, and the evaluation provided valuable insights for improvement.

Curriculum Review:

A thorough review of existing curricula was conducted, taking into consideration the recommendations from NAAC. Identified areas of improvement in alignment with industry trends and academic advancements.

Stakeholder Involvement:

Engaged with faculty, students, and industry experts to gather diverse perspectives on the curriculum. Conducted workshops and feedback sessions to incorporate valuable inputs.

Interdisciplinary Approach:

Introduced interdisciplinary components in various courses to enhance the holistic development of students.

Established a committee to oversee the implementation of interdisciplinary elements.

Skill Enhancement Programs:

Developed skill enhancement programs to address gaps identified in the curricular aspects. Collaborated with industry partners for real-world skill integration.

Technology Integration:

Implemented technology-driven teaching-learning methodologies to keep the curriculum relevant and up-to-date. Provided faculty training on utilizing modern educational technologies.

Monitoring and Evaluation:

Established a continuous monitoring system to track the effectiveness of the implemented changes. Conducted periodic reviews and sought feedback from stakeholders to ensure ongoing improvement.

Summary of Academic Performance Evaluation Findings:

1. Pedagogy:

Faculty feedback indicated areas where additional support and resources were needed to enhance teaching effectiveness and student engagement.

Actions Taken:

Pedagogy Programs were conducted on innovative teaching methodologies, student-centred learning approaches, and assessment best practices to enhance teaching effectiveness and student engagement.







2. **LIBRARY:** Based on an overall review of the feedbacks received from various stakeholders, overall revamp of the college library was done. Many new subjects have been added to the Makaut syllabus to keep abreast with the ever changing technical world. To keep up with the pace, emphasis was given to purchase of a wide range of titles. Few samples of purchase bills are pasted herewith for ready reference.



INVOICE

087/2021-27 Delivery Note 1DE :87 Deposes the

15-Nov-2021 Made tomes at Founder 60 Days Office Purpore (rec)

Havin's Order, No.

Disspetch Document No. Dated 18-New 2021

15 pc 450 00 pc 25 % 5.052.50 15 pc 450 00 pc 75 % 6.052.50 15 pc 750 00 pc 75 % 0.437.50 15 pc 750 00 pc 75 % 0.437.50

Total 60 pc

Bez

1 ADDITION DE TOUR DE L'ELLE MEAT AND L'ELE PLONGER P 3413 30 P. 100 P.

Swami Vivekananda institute of Science & Technology

Dakshin Gobindapur P.S.- Sonarpur, Kolkata-145 $\frac{1}{2} \frac{d^2 x}{dx^2} = \frac{1}{2} \frac{d^2 x}{dx$

214

A. Constitution of Europy Manufacturing and Michiganity
 Constitution Districts Associated Science by Manufacturing
 Constitution of Manufacturing
 Constitution of Constitution of Manufacturing
 Constitution of Constitution of Manufacturing
 Constitution of Manufacturing
 Constitution of Manufacturing
 Constitution of Manufacturing
 Constitution
 Constitution</li

Oracle Agricon and Tax

118161 118161

45 50 60

Lad Draw

Sign Pan AMTERN IN III. Sign Pan AMTERN IN III. Sign Pan AMTERN III. mi Vivesungda matifute at Beinnes and Tochnology

Transcer My Transcer Transcer

Lessons Deniment No. Lesson
24-5-pp-2024
Lessons Brough

1 Engineering Drawing by Rheiterschierys (APH) 70 ps 450 ps 25 × 3,378.00 ps 25 × 30 p

1. PB344-3353)

2. 13 (20850 - 20866), 13 (20677 - 20909)

3. B (20803 - 20849), B (20847 - 20876), B (20910 - 20939)

₹ 91,600.00

Includes on the the modes shows the actual piec of the goods instituted and that all particulars are true undergreet.

Strong Congresse to engls).
INR Ninety One Thornand Five Humbred Univ.

BASaco

Hagain Hagain Francisco AMTERIZABBO Hagain Pan AMTERIZABBO Hagain Hagain Hagain Hagain ayer vivokananda institute of Science and Technology (2004)

Description of the Content Of the Co

Desputation diversity Ad-New-2021
Terms of Delivery

4 Means Flootridel Engineering - By Chehrebert (TMH) 2 Let Ue G - by Kanelkar (BPB) 3 Banic & Applied Thormodynamics- by Neg(TMH)

total 48 pc

20,633.00

Once the data that this invoice shows the actual price of the goods decembed and that all particulars are true and correct.

INIS Twenty Thousand Six Hundred Thirty Three Cuty

Swami Vivekananda institute of Science & Technology Dakshin Gobindapur ec. Sometime

3. FDPs:

Based on an overall review of the feedbacks received from various stakeholders, few faculties were identified and were made to attend Faculty Development Programs (FDPs) for skill up gradation.



Dr Sonali Sarkar



SWAMI VIVEKANANDA INSTITUTE OF SCIENCE & TECHNOLOGY

Certificate of Participation

This certificate is presented to

MR. AMIR SOHEL

for completing 5 Days Faculty Development Programme (FDP) on Communication and Presentation Skills During Pandemic Period organized by Swami Vivekananda Institute of Science & Technology from 13th June 2021 to 17th June 2021.

Dr. Sonali Sarkar

Principal, SVIST



SWAMI VIVEKANANDA INSTITUTE OF SCIENCE & TECHNOLOGY

Certificate of Participation

This certificate is presented to

MR. HABIB LASKAR

for completing 5 Days Faculty Development Programme (FDP) on Communication and Presentation Skills During Pandemic Period organized by Swami Vivekananda Institute of Science & Technology from 13th June 2021 to 17th June 2021.

Carkens

Dr. Sonali-Sarkar Principal, SVIST

Conclusion: The institution remains committed to enhancing the curricular aspects in alignment with NAAC guidelines. The Action Taken Report reflects the proactive measures undertaken to address the recommendations, fostering continuous improvement. We are committed to addressing the identified challenges and enhancing the academic performance of our institution. The actions taken and planned will contribute to creating a supportive learning environment that fosters student success and excellence in education.



NAAC ACCREDITED Approved by AICTE & Affiliated to MAKAUT & WBSCTE College Code: 241

2 033-2437-9913 ₱ Fax: 033-2437-9913

info@svist.org www.svist.org

FEEDBACK ANALYSIS AND ACTION TAKEN REPORT FOR THE ACADEMIC **YEAR 2019 – 20**

Curriculum feedback analysis of Students: 2019-2020

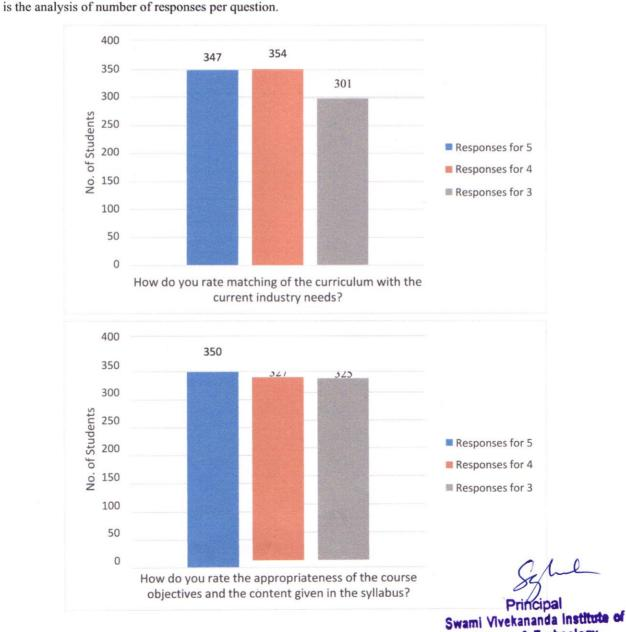
Academic Performance Feedback

Introduction

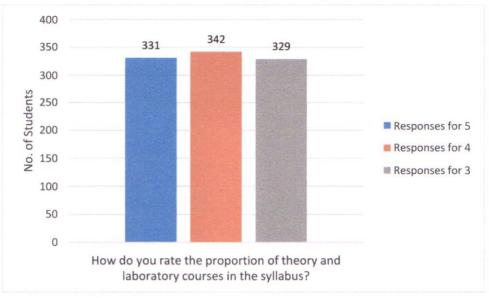
The IQAC team of the institution has collected feedback on curriculum from students as part of quality monitoring and quality assurance practices implemented in the institution. Feedback is usually collectedduring the academic session. The feedback link is also available in the website and all students are encouraged to fill in the feedback form.

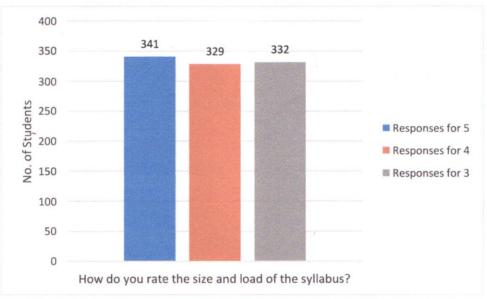
The data so collected by using an online software is also analyzed by the software and the result is reviewed by the IQAC team. Recommendations are prepared and forwarded to the management. Actiontaken report is also prepared department wise for follow up actions.

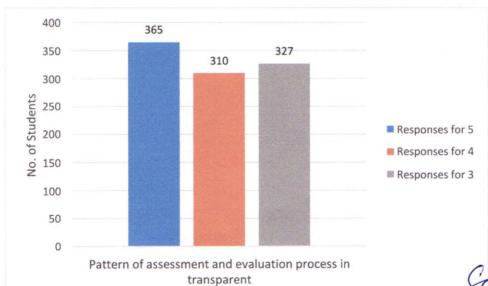
The analysis report is forwarded to the management which is in turn forwarded to relevant stakeholders. The following

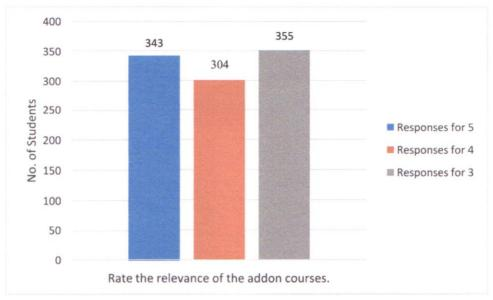


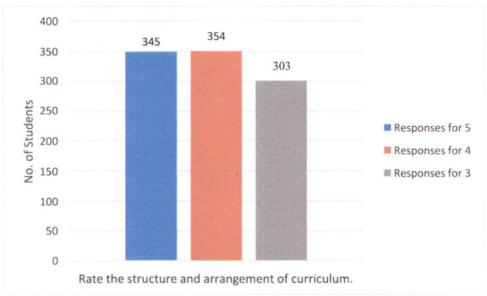
Science & Technology
Dakshin Gobindapur
P.S.- Sonarpur, Kolkata-145











Average score

The IQAC team has also analyzed the overall responses and the average score per question. In order to achieve this, responses for each question were collected in a scale of 1-5, with 5 being the most favorable and 1 being least favorable. The average score was calculated over total responses collected over time forall the programs and it was analyzed by using the software.

Recommendations are prepared and forwarded to the management. Action taken report is also prepareddepartment wise for follow up actions.

The following is the analysis of average score per question.

How do you rate matching of the curriculum with the current industry needs? Average Score 4.046 How do you rate the appropriateness of the course objectives and the content given in the syllabus? Average Score 4.025

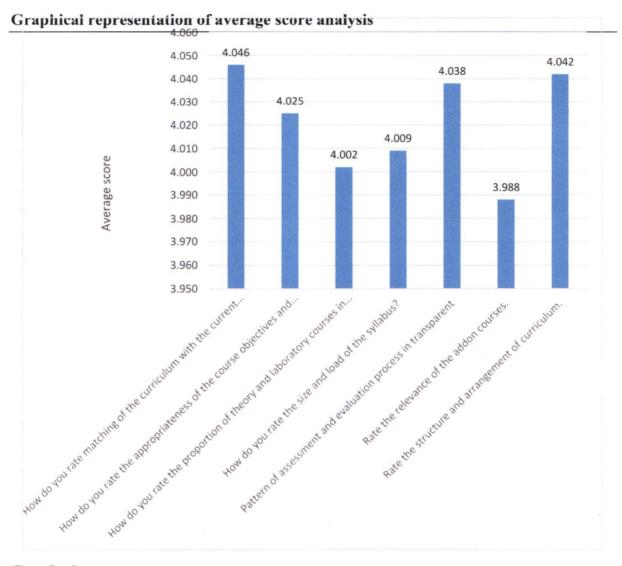
How do you rate the proportion of theory and laboratory courses in the syllabus? *Average Score 4.002*

How do you rate the size and load of the syllabus? *Average Score* 4.009

Pattern of assessment and evaluation process in transparent. Average Score 4.038

Rate the relevance of the addon courses. *Average Score 3.988*

Rate the structure and arrangement of curriculum. Average Score 4.042



Conclusion

Feedback analysis and action taken report is a regular quality monitoring and quality assurance activity of the IQAC team of the institution. Feedback is collected during the academic session and reports are analyzed. The recommendations are also reviewed and appropriate actions are taken. The actions takenare noted in the IQAC Annual Quality Assurance Report and submitted in the yearly reports.

In case there is any recommendation that requires detailed planning and effort to implement, the same is noted in the Plan of Action of IQAC for the subsequent year in the AQAR. The activities are monitored and outcome is mentioned in the Actions Taken in the next year AQAR.

Curriculum feedback analysis of Students: 2019-2020

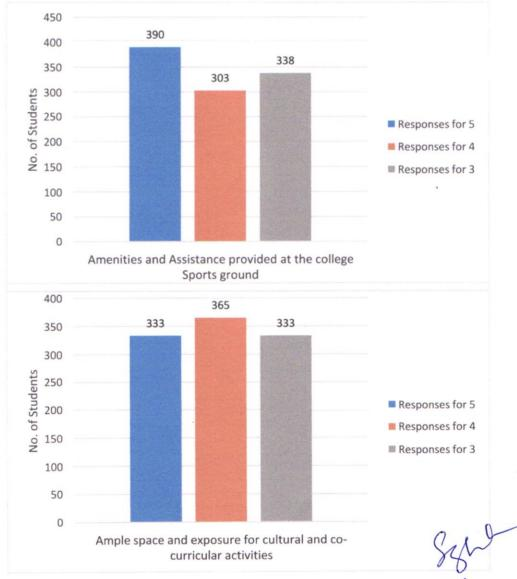
Institution Ambience Feedback

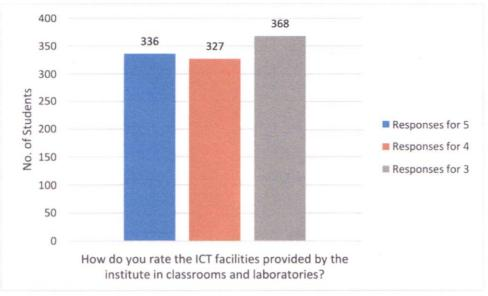
Introduction

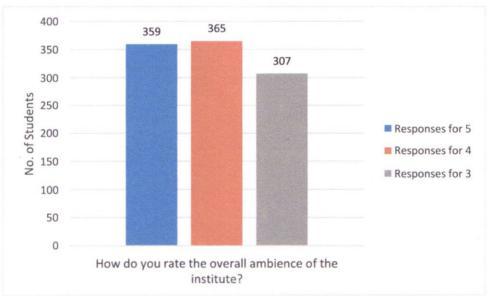
The IQAC team of the institution has collected feedback on curriculum from students as part of quality monitoring and quality assurance practices implemented in the institution. Feedback is usually collectedduring the academic session. The feedback link is also available in the website and all students are encouraged to fill in the feedback form.

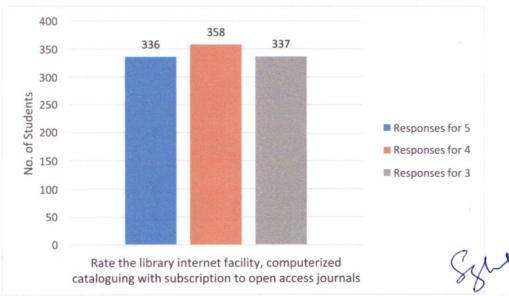
The data so collected by using an online software is also analyzed by the software and the result is reviewed by the IQAC team. Recommendations are prepared and forwarded to the management. Actiontaken report is also prepared department wise for follow up actions.

The analysis report is forwarded to the management which is in turn forwarded to relevant stakeholders. The following is the analysis of number of responses per question.

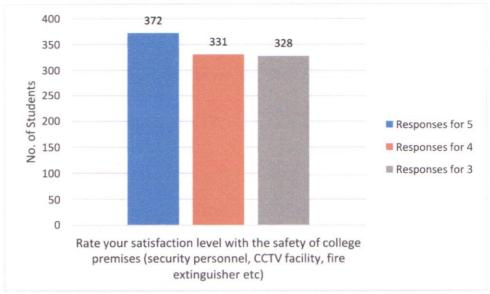


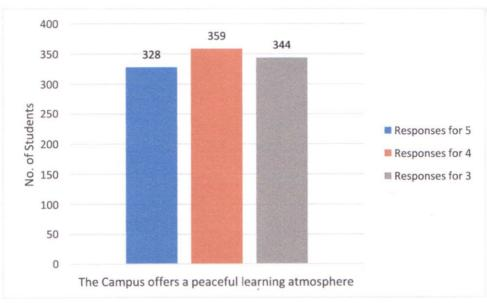






Principal
Swami Vivekananda Institute of
Science & Technology
Dakshin Gobindapur
P.S.- Sonarpur, Kolkata-145





The IQAC team has also analyzed the overall responses and the average score per question. In order to achieve this, responses for each question were collected in a scale of 1-5, with 5 being the most favorable and 1 being least favorable. The average score was calculated over total responses collected over time forall the programs and it was analyzed by using the software.

Recommendations are prepared and forwarded to the management. Action taken report is also prepareddepartment wise for follow up actions.

The following is the analysis of average score per question.

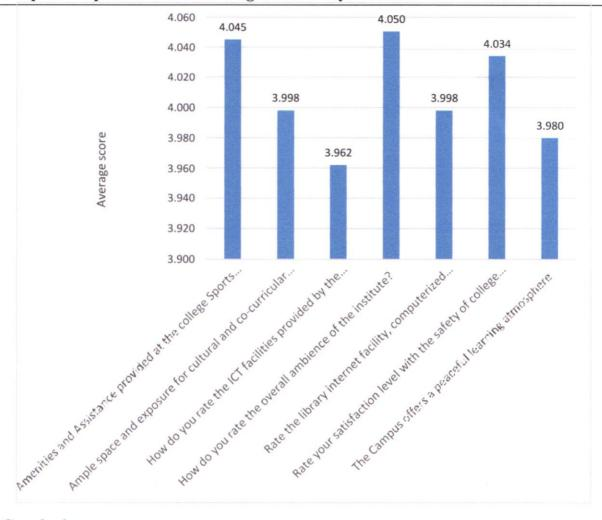
Amenities and Assistance provided at the college Sports ground Average Score 4.045 Ample space and exposure for cultural and co-curricular activities *Average Score 3.998* How do you rate the ICT facilities provided by the institute in classrooms and laboratories? *Average Score 3.962*

How do you rate the overall ambience of the institute? *Average Score 4.05*

Rate the library internet facility, computerized cataloguing with subscription to open access journals Average Score 3.998 Rate your satisfaction level with the safety of college premises (security personnel, CCTV facility, fire extinguisher etc) Average Score 4.034

The Campus offers a peaceful learning atmosphere *Average*Score 3.98

Graphical representation of average score analysis



Conclusion

Feedback analysis and action taken report is a regular quality monitoring and quality assurance activity of the IQAC team of the institution. Feedback is collected during the academic session and reports are analyzed. The recommendations are also reviewed and appropriate actions are taken. The actions taken noted in the IQAC Annual Quality Assurance Report and submitted in the yearly reports.

In case there is any recommendation that requires detailed planning and effort to implement, the same is noted in the Plan of Action of IQAC for the subsequent year in the AQAR. The activities are monitored and outcome is mentioned in the Actions Taken in the next year AQAR.

Faculty feedback analysis: 2019-2020

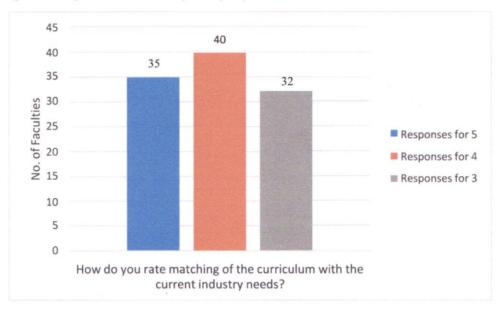
Academic Performance Feedback

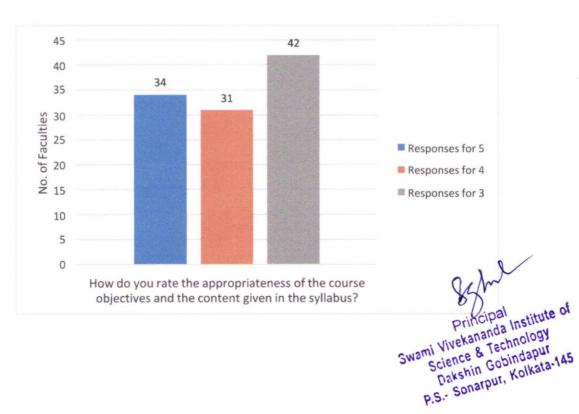
Introduction

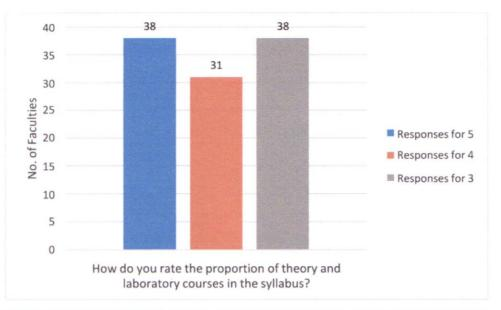
The IQAC team of the institution has collected feedback from the faculties as part of quality monitoring and quality assurance practices implemented in the institution. Feedback is collected during the academic session. The feedback link is also available in the website and faculties are encouraged to fill in the feedback form.

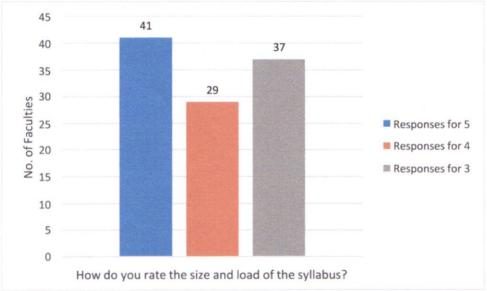
The data so collected by using an online software is also analyzed by the software and the result is reviewed by the IQAC team. Recommendations are prepared and forwarded to the management. Action taken report is also prepared department wise for follow up actions.

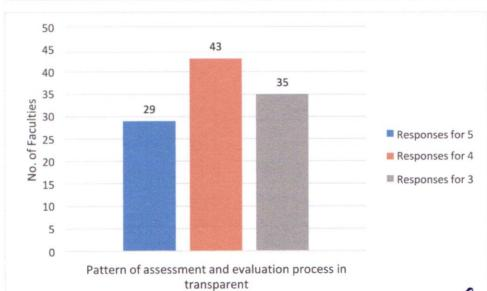
The following is the analysis of number of responses per question.



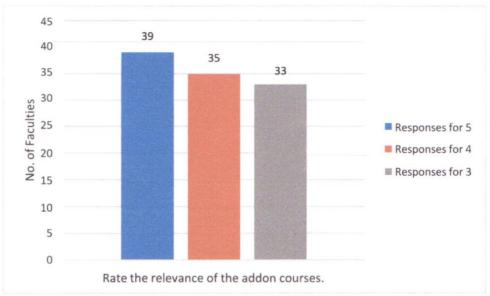


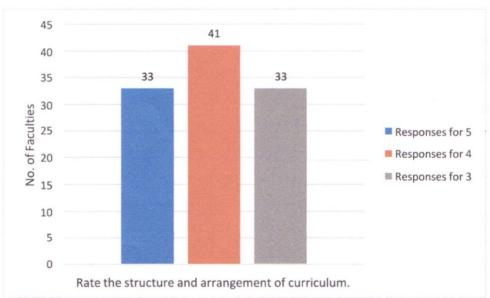






Principal Institute of Swami Vivekananda Institute of Science & Technology Science & Gobindapur Dakshin Gobindapur, Kolkata-145





Principal Institute of Swami Vivekananda Institute of Science & Technology Dakshin Gobindapur Dakshin Kolkata-145

The IQAC team has also analyzed the overall responses and the average score per question. In order to achieve this, responses for each question were collected in a scale of 1-5, with 5 being the most favorable and 1 being least favorable. The average score was calculated over total responses collected over time for all the programs and it was analyzed by using the software.

Recommendations are prepared and forwarded to the management. Action taken report is also prepared department wise for follow up actions.

The following is the analysis of average score per question.

How do you rate matching of the curriculum with the current industry needs? Average Score 4.028 How do you rate the appropriateness of the course objectives and the content given in the syllabus? *Average Score 3.925*

How do you rate the proportion of theory and laboratory courses in the syllabus? *Average Score 4*

How do you rate the size and load of the syllabus? *Average Score 4.037*

Pattern of assessment and evaluation process in transparent. Average Score 3.944

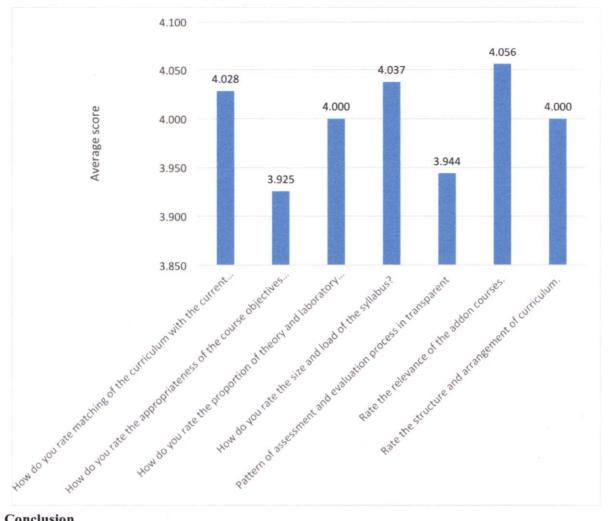
Rate the relevance of the addon courses. *Average Score* 4.056

Rate the structure and arrangement of curriculum.

Average Score 4

Swami Vivekananda lustituse of Dakshin Gobinda pur Kolkata . 145

Graphical representation of average score analysis



Conclusion

Feedback analysis and action taken report is a regular quality monitoring and quality assurance activity of the IQAC team of the institution. Feedback is collected during the academic session and reports are analyzed. The recommendations are also reviewed and appropriate actions are taken. The actions taken are noted in the IQAC Annual Quality Assurance Report and submitted in the yearly reports.

In case there is any recommendation that requires detailed planning and effort to implement, the same is noted in the Plan of Action of IQAC for the subsequent year in the AQAR. The activities are monitored and outcome is mentioned in the Actions Taken in the next year AQAR.

> Swami Vivekananda Institute of Dakshin Gobindapur Science & Technology P.S. Sonarpur, Kolkata-145

Faculty feedback analysis: 2019-2020

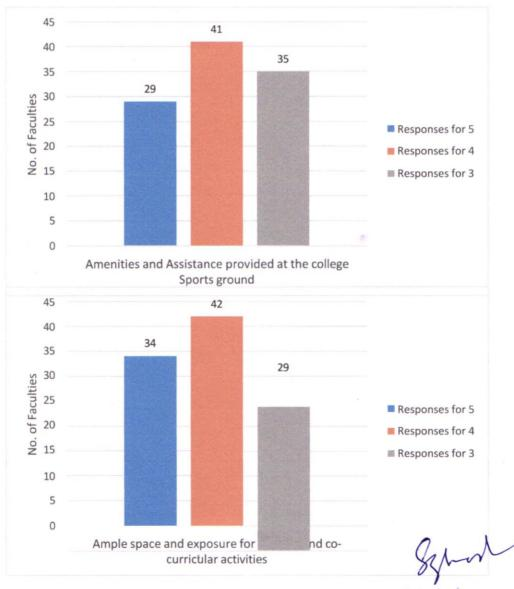
Institution Ambience Feedback

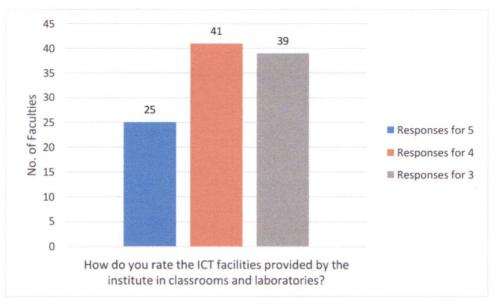
Introduction

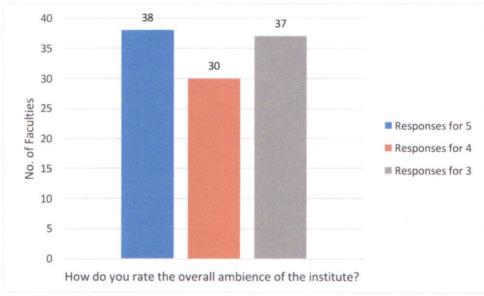
The IQAC team of the institution has collected feedback from the faculties as part of quality monitoring and quality assurance practices implemented in the institution. Feedback is usually collected during the academic session. The feedback link is also available in the website and faculties are encouraged to fill in the feedback form.

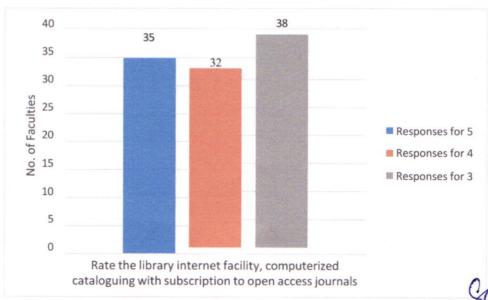
The data so collected by using an online software is also analyzed by the software and the result is reviewed by the IQAC team. Recommendations are prepared and forwarded to the management. Action taken report is also prepared department wise for follow up actions.

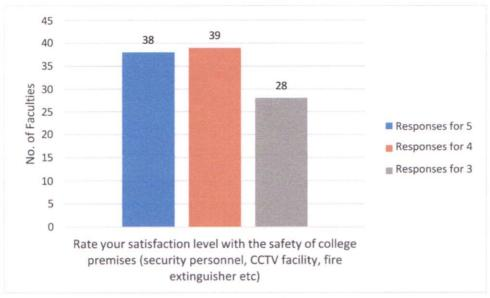
The following is the analysis of number of responses per question.

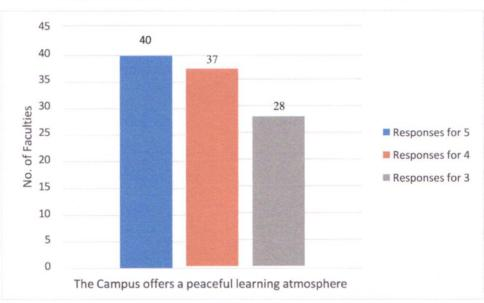












The IQAC team has also analyzed the overall responses and the average score per question. In order to achieve this, responses for each question was collected in a scale of 1-5, with 5 being the most favorable and 1 being least favorable. The average score was calculated over total responses collected over time for all the programs and it was analyzed by using the software.

Recommendations are prepared and forwarded to the management. Action taken report is also prepared department wise for follow up actions.

The following is the analysis of average score per question.

Amenities and Assistance provided at the college Sports ground *Average Score 3.943*

Ample space and exposure for cultural and co-curricular activities *Average Score 4.048* How do you rate the ICT facilities provided by the institute in classrooms and laboratories? *Average Score 3.867*

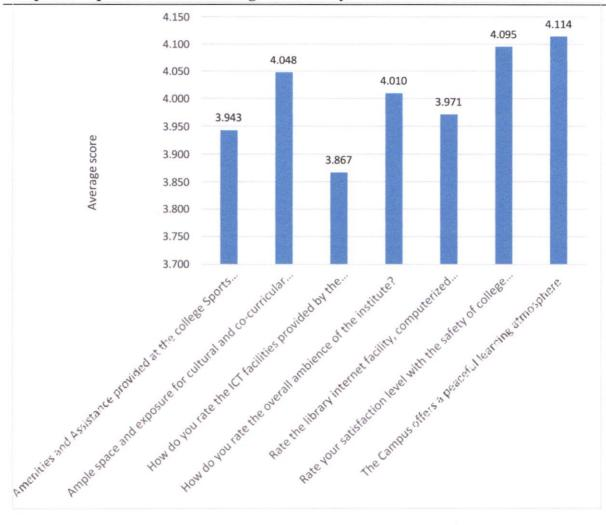
How do you rate the overall ambience of the institute?

Average Score 4.01

Rate the library internet facility, computerized cataloguing with subscription to open access journals Average Score 3.971 Rate your satisfaction level with the safety of college premises (security personnel, CCTV facility, fire extinguisher etc) Average Score 4.095

The Campus offers a peaceful learning atmosphere Average Score 4.114

Graphical representation of average score analysis



Conclusion

Feedback analysis and action taken report is a regular quality monitoring and quality assurance activity of the IQAC team of the institution. Feedback is collected during the academic session and reports are analyzed. The recommendations are also reviewed and appropriate actions are taken. The actions taken are noted in the IQAC Annual Quality Assurance Report and submitted in the yearly reports.

In case there is any recommendation that requires detailed planning and effort to implement, the same is noted in the Plan of Action of IQAC for the subsequent year in the AQAR. The activities are monitored and outcome is mentioned in the Actions Taken in the next year AQAR.



NAAC ACCREDITED Approved by AICTE & Affiliated to MAKAUT & WBSCTE

College Code: 241

2 033-2437-9913 ₱ Fax: 033-2437-9913

info@svist.org www.svist.org

FEEDBACK ANALYSIS AND ACTION TAKEN REPORT FOR THE ACADEMIC **YEAR 2018 – 19**

Alumni feedback analysis: 2018-2019

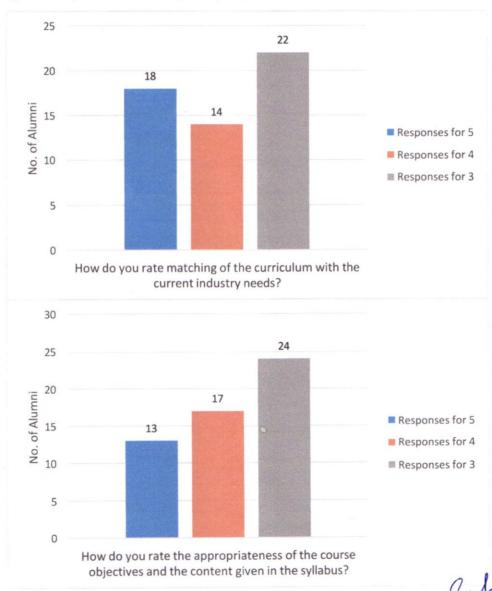
Academic Performance Feedback

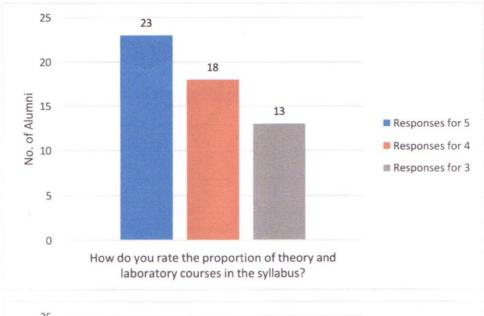
Introduction

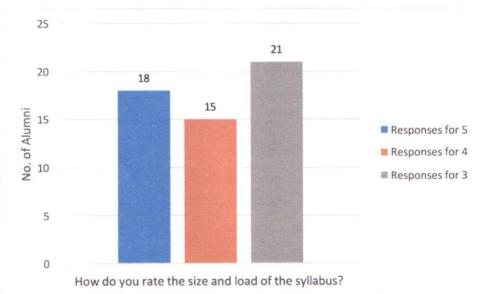
The IQAC team of the institution has collected feedback from the alumni as part of quality monitoring and quality assurance practices implemented in the institution. Feedback is usually collected during the Alumni meet held every year. The feedback link is also available in the website and alumni are encouraged to fill in the feedback form.

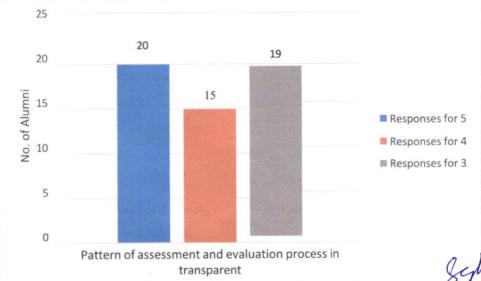
The data so collected by using an online software is also analyzed by the software and the result is reviewed by the IQAC team. Recommendations are prepared and forwarded to the management. Action taken report is also prepared for follow up actions.

The following is the analysis of number of responses per question.

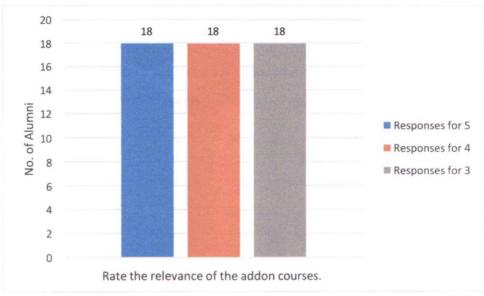


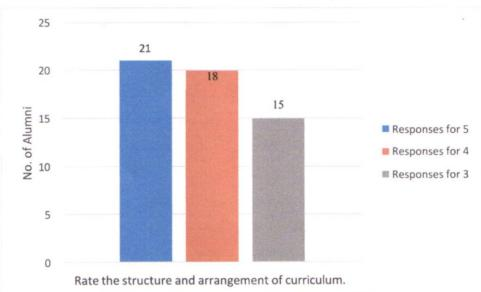






Principal
Principal
Swami Vivekananda Institute of
Science & Technology
Science & Technology
Dakshin Gobindapur
Dakshin Kolkata-145
P.S.- Sonarpur, Kolkata-145





The IQAC team has also analyzed the overall responses and the average score per question. In order to achieve this, responses for each question were collected in a scale of 1-5, with 5 being the most favourable and 1 being least favourable. The average score was calculated over total responses collected over time for all the programs and it was analyzed by using the software.

Recommendations are prepared and forwarded to the management. Action taken report is also prepared department wise for follow up actions.

The following is the analysis of average score per question.

How do you rate matching of the curriculum with the current industry needs? Average Score 3.926 How do you rate the appropriateness of the course objectives and the content given in the syllabus? Average Score 3.796

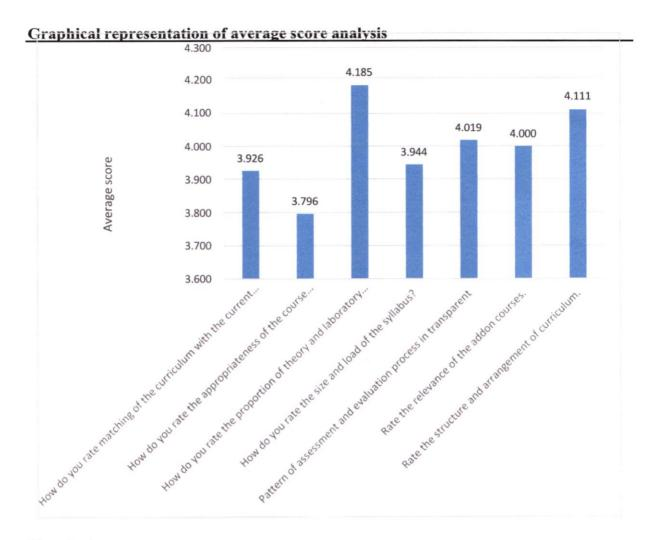
How do you rate the proportion of theory and laboratory courses in the syllabus? *Average Score 4.185*

How do you rate the size and load of the syllabus? Average Score 3.944

Pattern of assessment and evaluation process in transparent. Average Score 4.019

Rate the relevance of the addon courses. Average Score 4

Rate the structure and arrangement of curriculum. Average Score 4.111



Conclusion

Feedback analysis and action taken report is a regular quality monitoring and quality assurance activity of the IQAC team of the institution. Feedback is collected during alumni meet and reports are analyzed. The recommendations are also reviewed and appropriate actions are taken. The actions taken are noted in the IQAC Annual Quality Assurance Report and submitted in the yearly reports.

In case there is any recommendation that requires detailed planning and effort to implement, the same is noted in the Plan of Action of IQAC for the subsequent year in the AQAR. The activities are monitored and outcome is mentioned in the Actions Taken in the next year AQAR.

Alumni feedback analysis:2018-2019

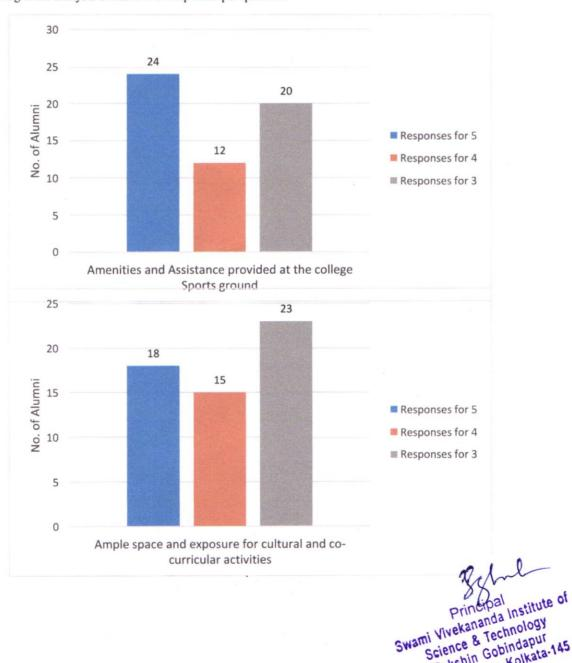
Institution Ambience Feedback

Introduction

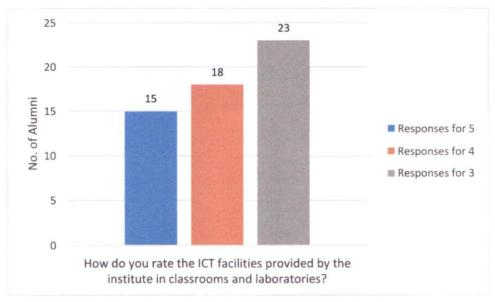
The IQAC team of the institution has collected feedback from the alumni as part of quality monitoring andquality asssurance practices implemented in the institution. Feedback is usually collected during the Alumni meet held every year. The feedback link is also available in the website and alumni are encouraged to fill in the feedback form.

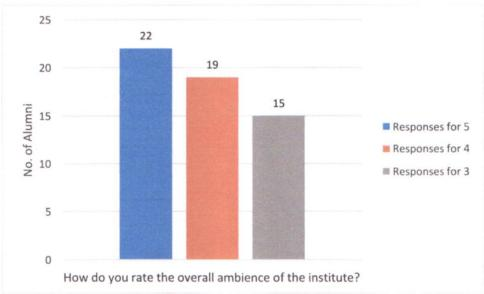
The data so collected by using an online software is also analyzed by the software and the result is reviewed by the IQAC team. Recommendations are prepared and forwarded to the management. Actiontaken report is also prepared for follow up actions.

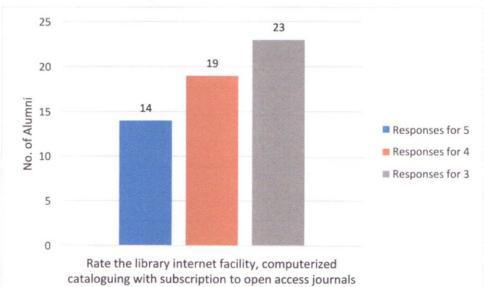
The following is the analysis of number of responses per question.

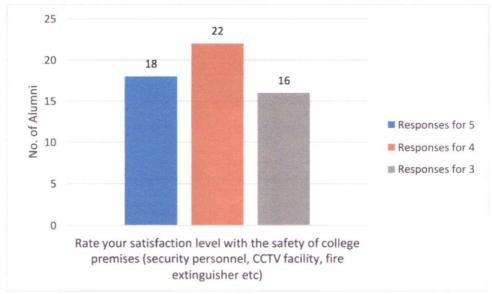


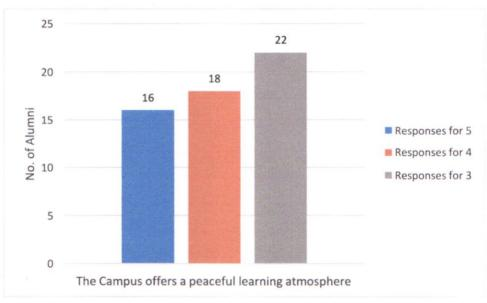
Science & Technology
Dakshin Gobindapur P.S.- Sonarpur, Kolkata-145











Swamiscience & Technology Kolkete 145

The IQAC team has also analyzed the overall responses and the average score per question. In order to achieve this, responses for each question was collected in a scale of 1-5, with 5 being the most favorable and 1 being least favorable. The average score was calculated over total responses collected over time forall the programs and it was analyzed by using the software.

Recommendations are prepared and forwarded to the management. Action taken report is also prepareddepartment wise for follow up actions.

The following is the analysis of average score per question.

Amenities and Assistance provided at the college Sports ground *Average Score 4.071*

Ample space and exposure for cultural and co-curricular activities *Average Score 3.911* How do you rate the ICT facilities provided by the institute in classrooms and laboratories? *Average*Score 3.857

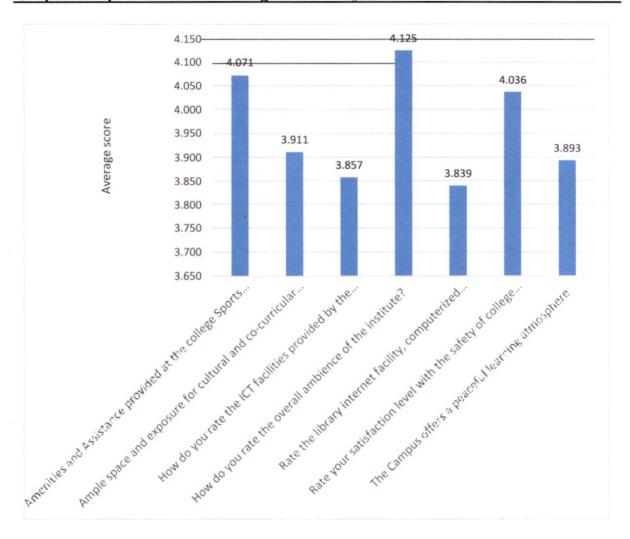
How do you rate the overall ambience of the institute? Average Score 4.125

Rate the library internet facility, computerized cataloguing with subscription to open access journals Average Score 3.839 Rate your satisfaction level with the safety of college premises (security personnel, CCTV facility, fire extinguisher etc) Average Score 4.036

The Campus offers a peaceful learning atmosphere Average Score 3.893

Swam Science & Fechnology Care Science & Fechnology Constitute of Science & Fechnology Constitute of Swam Science & Fechnology Constitute & Fechnology Constit

Graphical representation of average score analysis



Conclusion

Feedback analysis and action taken report is a regular quality monitoring and quality assurance activity of the IQAC team of the institution. Feedback is collected during alumni meet and reports are analyzed. Therecommendations are also reviewed and appropriate actions are taken. The actions taken are noted in the IQAC Annual Quality Assurance Report and submitted in the yearly reports.

In case there is any recommendation that requires detailed planning and effort to implement, the same is noted in the Plan of Action of IQAC for the subsequent year in the AQAR. The activities are monitored and outcome is mentioned in the Actions Taken in the next year AQAR.

Swam Vivekananda Institute of Gobindapur Galence & Gobindapur Kolkata-145

Curriculum feedback analysis of Students: 2018-2019

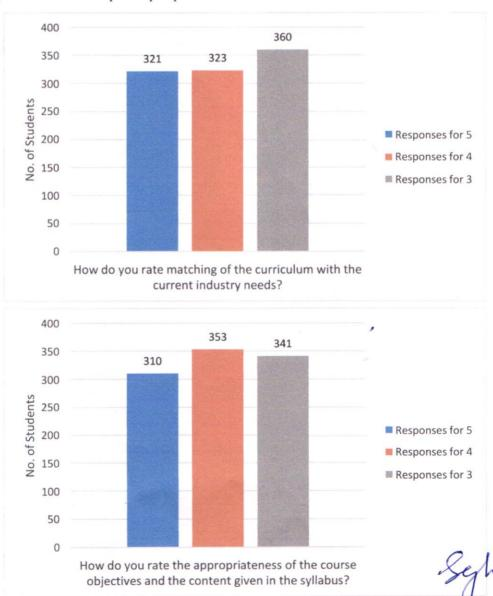
Academic Performance Feedback

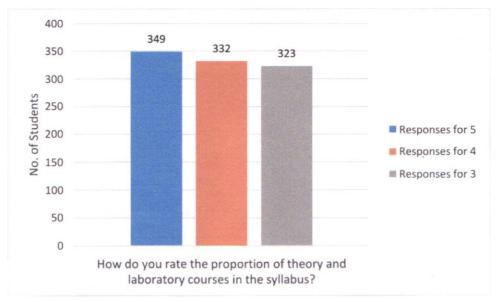
Introduction

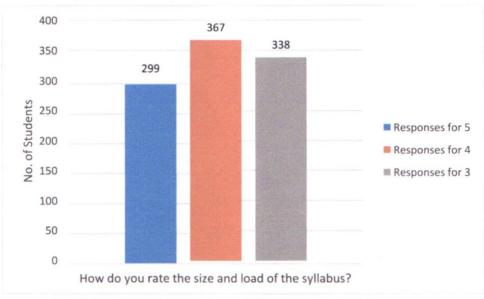
The IQAC team of the institution has collected feedback on curriculum from students as part of quality monitoring and quality assurance practices implemented in the institution. Feedback is usually collectedduring the academic session. The feedback link is also available in the website and all students are encouraged to fill in the feedback form.

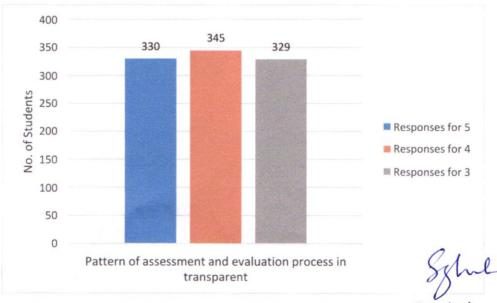
The data so collected by using an online software is also analyzed by the software and the result is reviewed by the IQAC team. Recommendations are prepared and forwarded to the management. Actiontaken report is also prepared department wise for follow up actions.

The analysis report is forwarded to the management which is in turn forwarded to relevant stakeholders. The following is the analysis of number of responses per question.

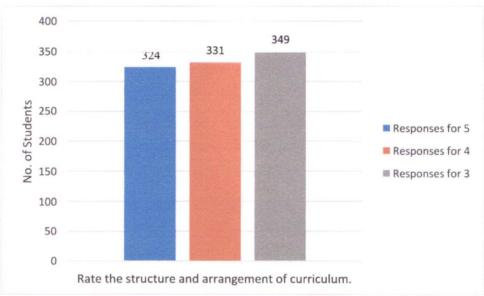












The IQAC team has also analyzed the overall responses and the average score per question. In order to achieve this, responses for each question were collected in a scale of 1-5, with 5 being the most favorable and 1 being least favorable. The average score was calculated over total responses collected over time forall the programs and it was analyzed by using the software.

Recommendations are prepared and forwarded to the management. Action taken report is also prepareddepartment wise for follow up actions.

The following is the analysis of average score per question.

How do you rate matching of the curriculum with the current industry needs? Average Score 3.961 How do you rate the appropriateness of the course objectives and the content given in the syllabus? Average Score 3.969

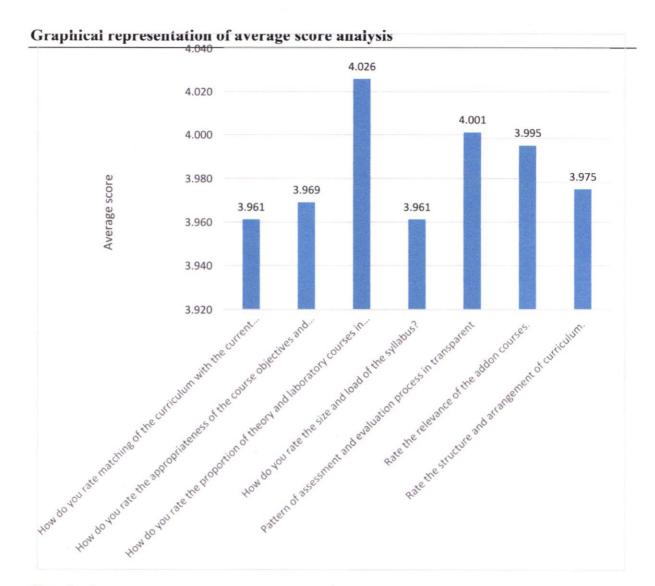
How do you rate the proportion of theory and laboratory courses in the syllabus? Average Score 4.026

How do you rate the size and load of the syllabus? *Average Score 3.961*

Pattern of assessment and evaluation process in transparent. Average Score 4.001

Rate the relevance of the addon courses. *Average Score 3.995*

Rate the structure and arrangement of curriculum. *Average Score 3.975*



Conclusion

Feedback analysis and action taken report is a regular quality monitoring and quality assurance activity of the IQAC team of the institution. Feedback is collected during the academic session and reports are analyzed. The recommendations are also reviewed and appropriate actions are taken. The actions taken noted in the IQAC Annual Quality Assurance Report and submitted in the yearly reports.

In case there is any recommendation that requires detailed planning and effort to implement, the same is noted in the Plan of Action of IQAC for the subsequent year in the AQAR. The activities are monitored and outcome is mentioned in the Actions Taken in the next year AQAR.

Curriculum feedback analysis of Students: 2018-2019

Institution Ambience Feedback

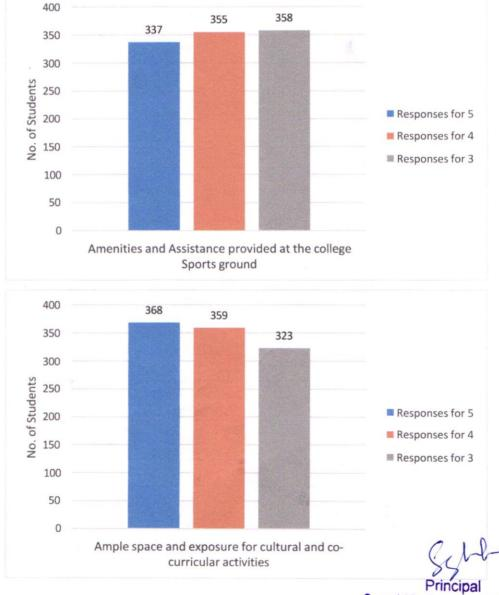
Introduction

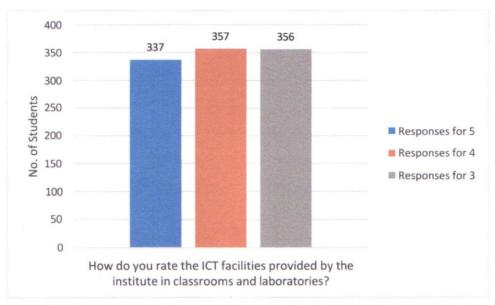
The IQAC team of the institution has collected feedback on curriculum from students as part of quality monitoring and quality assurance practices implemented in the institution. Feedback is usually collected during the academic session. The feedback link is also available in the website and all students are encouraged to fill in the feedback form.

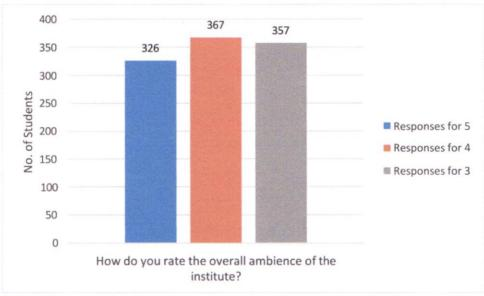
The data so collected by using an online software is also analyzed by the software and the result is reviewed by the IQAC team. Recommendations are prepared and forwarded to the management. Action taken report is also prepared department wise for follow up actions.

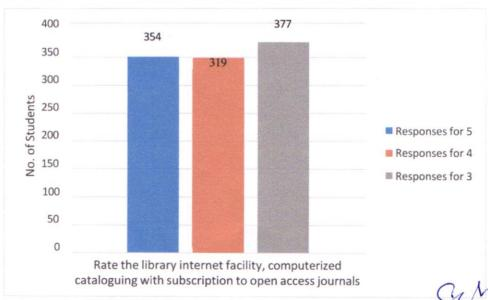
The analysis report is forwarded to the management which is in turn forwarded to relevant stakeholders. The

following is the analysis of number of responses per question.

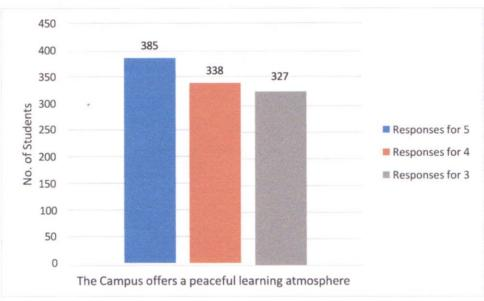












The IQAC team has also analyzed the overall responses and the average score per question. In order to achieve this, responses for each question were collected in a scale of 1-5, with 5 being the most favorable and 1 being least favorable. The average score was calculated over total responses collected over time for all the programs and it was analyzed by using the software.

Recommendations are prepared and forwarded to the management. Action taken report is also prepared department wise for follow up actions.

The following is the analysis of average score per question.

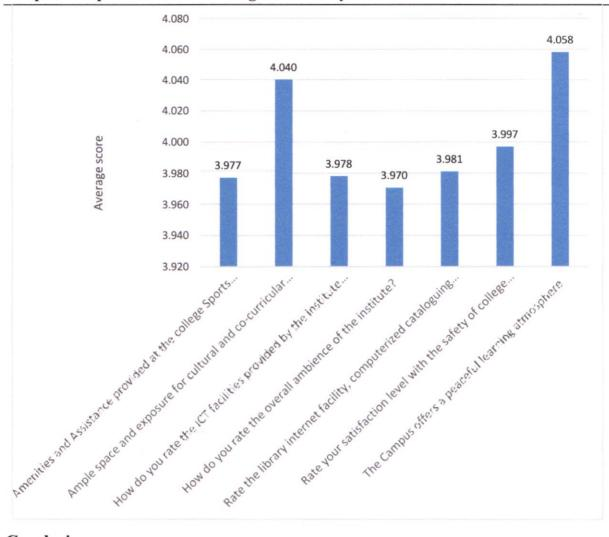
Amenities and Assistance provided at the college Sports ground *Average Score 3.977*

Ample space and exposure for cultural and co-curricular activities *Average Score 4.040* How do you rate the ICT facilities provided by the institute in classrooms and laboratories? *Average*Score 3.978

How do you rate the overall ambience of the institute? *Average Score 3.970* Rate the library internet facility, computerized cataloguing with subscription to open access journals Average Score 3.981 Rate your satisfaction level with the safety of college premises (security personnel, CCTV facility, fire extinguisher etc) Average Score 3.997

The Campus offers a peaceful learning atmosphere *Average*Score 4.058

Graphical representation of average score analysis



Conclusion

Feedback analysis and action taken report is a regular quality monitoring and quality assurance activity of the IQAC team of the institution. Feedback is collected during the academic session and reports are analyzed. The recommendations are also reviewed and appropriate actions are taken. The actions taken are noted in the IQAC Annual Quality Assurance Report and submitted in the yearly reports.

In case there is any recommendation that requires detailed planning and effort to implement, the same is noted in the Plan of Action of IQAC for the subsequent year in the AQAR. The activities are monitored and outcome is mentioned in the Actions Taken in the next year AQAR.

Faculty feedback analysis: 2018-2019

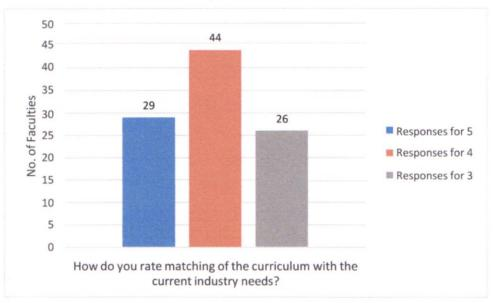
Academic Performance Feedback

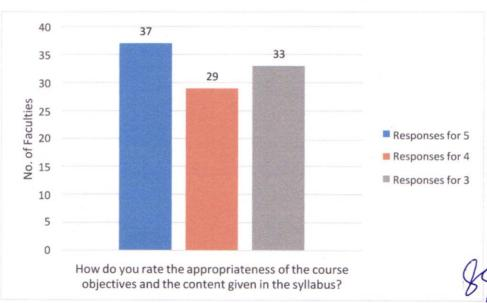
Introduction

The IQAC team of the institution has collected feedback from the faculties as part of quality monitoring and quality assurance practices implemented in the institution. Feedback is collected during the academic session. The feedback link is also available in the website and faculties are encouraged to fill in the feedback form.

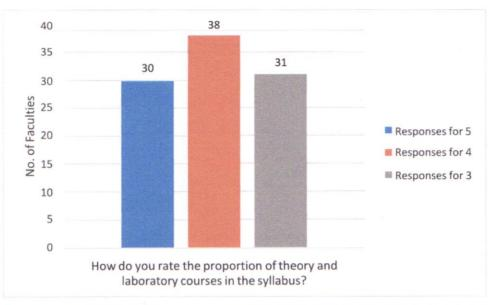
The data so collected by using an online software is also analyzed by the software and the result is reviewed by the IQAC team. Recommendations are prepared and forwarded to the management. Action taken report is also prepared department wise for follow up actions.

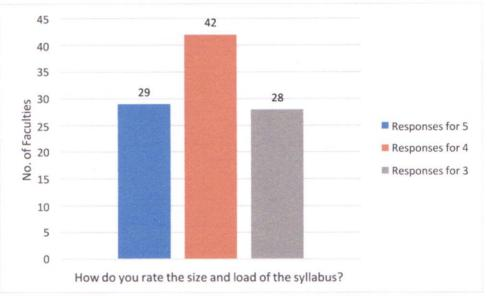
The following is the analysis of number of responses per question.

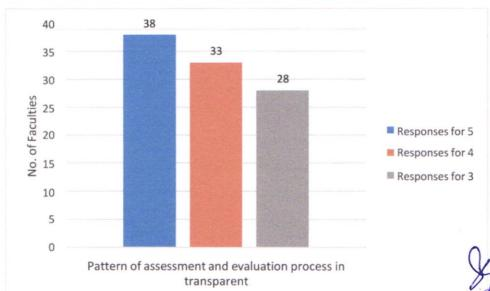


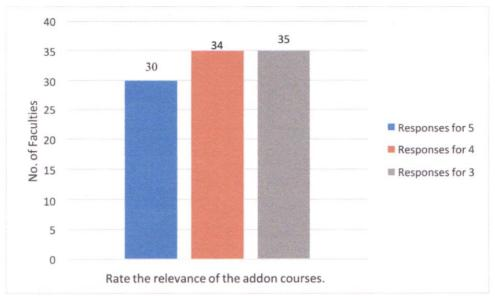


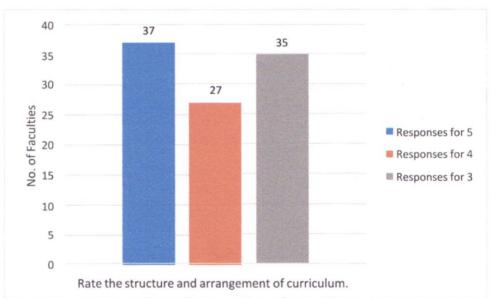
Principal
Principal
Principal
Swami Vivekananda Institute of
Science & Technology
Science & Gobindapur
Dakshin
P.S. Sonarpur, Kolkata-145











The IQAC team has also analyzed the overall responses and the average score per question. In order to achieve this, responses for each question were collected in a scale of 1-5, with 5 being the most favorable and 1 being least favorable. The average score was calculated over total responses collected over time for all the programs and it was analyzed by using the software.

Recommendations are prepared and forwarded to the management. Action taken report is also prepared department wise for follow up actions.

The following is the analysis of average score per question.

How do you rate matching of the curriculum with the current industry needs? Average Score 4.03 How do you rate the appropriateness of the course objectives and the content given in the syllabus? *Average*Score 4.04

How do you rate the proportion of theory and laboratory courses in the syllabus? Average Score 3.99

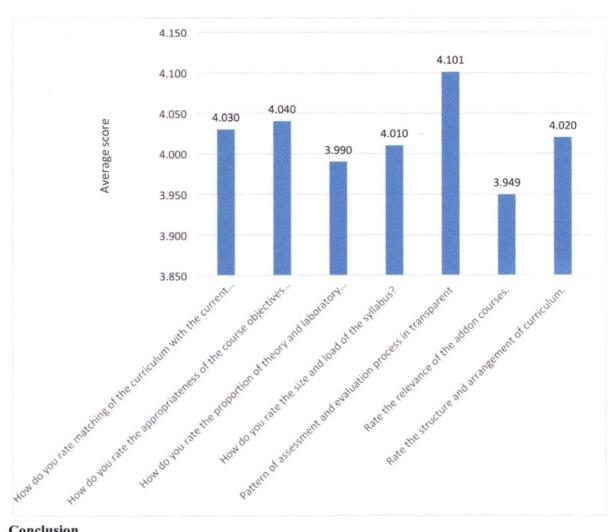
How do you rate the size and load of the syllabus? *Average Score 4.01*

Pattern of assessment and evaluation process in transparent. Average Score 4.101

Rate the relevance of the addon courses. *Average Score 3.949*

Rate the structure and arrangement of curriculum. Average Score 4.02

Graphical representation of average score analysis



Conclusion

Feedback analysis and action taken report is a regular quality monitoring and quality assurance activity of the IQAC team of the institution. Feedback is collected during the academic session and reports are analyzed. The recommendations are also reviewed and appropriate actions are taken. The actions taken are noted in the IQAC Annual Quality Assurance Report and submitted in the yearly reports.

In case there is any recommendation that requires detailed planning and effort to implement, the same is noted in the Plan of Action of IQAC for the subsequent year in the AQAR. The activities are monitored and outcome is mentioned in the Actions Taken in the next year AQAR.

Faculty feedback analysis: 2018-2019

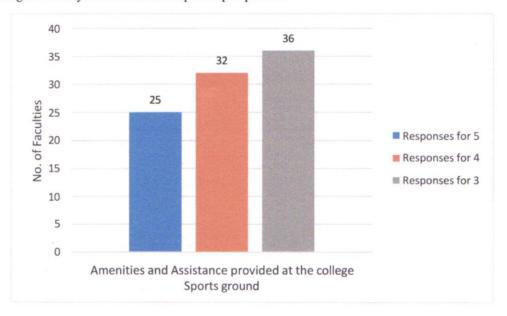
Institution Ambience Feedback

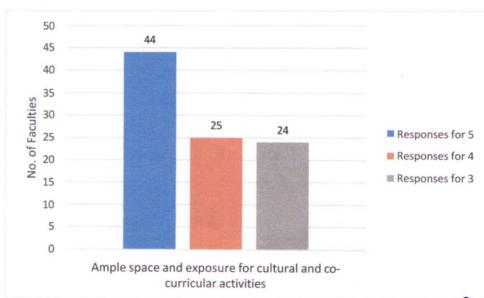
Introduction

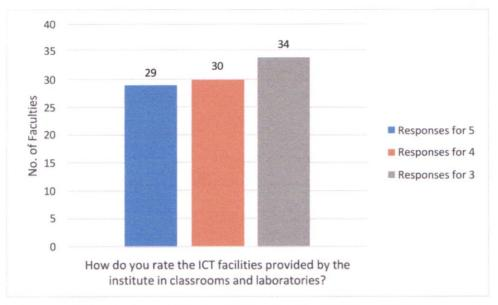
The IQAC team of the institution has collected feedback from the faculties as part of quality monitoring and quality assurance practices implemented in the institution. Feedback is usually collected during the academic session. The feedback link is also available in the website and faculties are encouraged to fill in the feedback form.

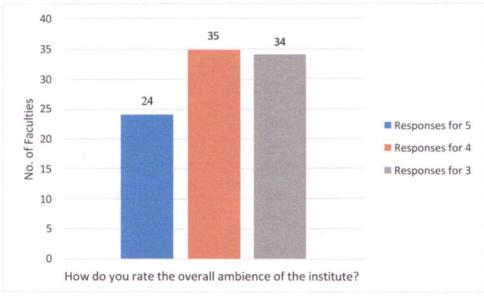
The data so collected by using an online software is also analyzed by the software and the result is reviewed by the IQAC team. Recommendations are prepared and forwarded to the management. Action taken report is also prepared department wise for follow up actions.

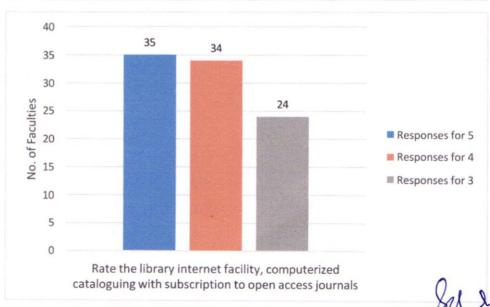
The following is the analysis of number of responses per question.

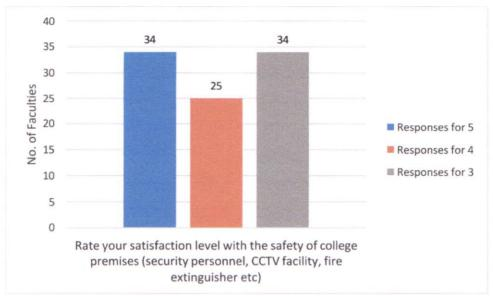


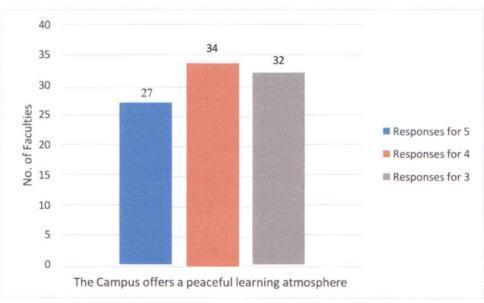












The IQAC team has also analyzed the overall responses and the average score per question. In order to achieve this, responses for each question was collected in a scale of 1-5, with 5 being the most favorable and 1 being least favorable. The average score was calculated over total responses collected over time for all the programs and it was analyzed by using the software.

Recommendations are prepared and forwarded to the management. Action taken report is also prepared department wise for follow up actions.

The following is the analysis of average score per question.

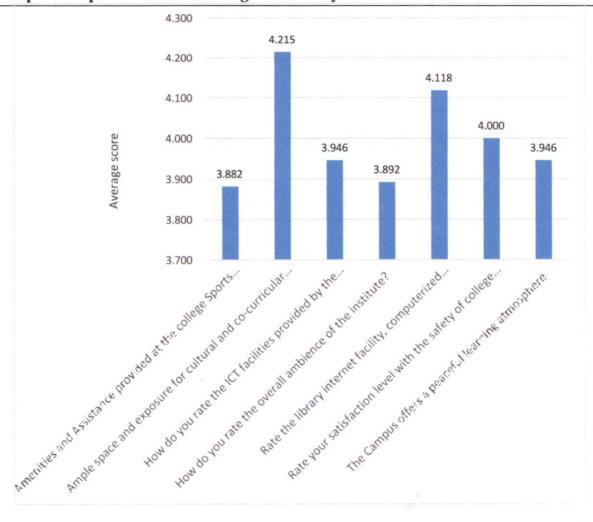
Amenities and Assistance provided at the college Sports ground *Average Score 3.882*

Ample space and exposure for cultural and co-curricular activities *Average Score 4.215* How do you rate the ICT facilities provided by the institute in classrooms and laboratories? Average Score 3.946

How do you rate the overall ambience of the institute? Average Score 3.892 Rate the library internet facility, computerized cataloguing with subscription to open access journals Average Score 4.118 Rate your satisfaction level with the safety of college premises (security personnel, CCTV facility, fire extinguisher etc) Average Score 4

The Campus offers a peaceful learning atmosphere *Average*Score 3.946

Graphical representation of average score analysis



Conclusion

Feedback analysis and action taken report is a regular quality monitoring and quality assurance activity of the IQAC team of the institution. Feedback is collected during the academic session and reports are analyzed. The recommendations are also reviewed and appropriate actions are taken. The actions taken are noted in the IQAC Annual Quality Assurance Report and submitted in the yearly reports.

In case there is any recommendation that requires detailed planning and effort to implement, the same is noted in the Plan of Action of IQAC for the subsequent year in the AQAR. The activities are monitored and outcome is mentioned in the Actions Taken in the next year AQAR.